ILLINOIS TAX HANDBOOK FOR LEGISLATORS

AUGUST 2020 36TH EDITION





Illinois General Assembly COMMISSION ON GOVERNMENT FORECASTING AND ACCOUNTABILITY

JOINT COMMITTEE ON LEGISLATIVE SUPPORT SERVICES

Speaker of the House & Chairperson House Republican Leader Senate Republican Leader President of the Senate

Rep. Michael J. Madigan Rep. Jim Durkin Sen. Bill Brady Sen. Don Harmon

COMMISSION ON GOVERNMENT FORECASTING AND ACCOUNTABILITY

Co-Chair Co-Chair Executive Director Deputy Director Sen. Heather A. Steans Rep. C. D. Davidsmeyer Clayton Klenke Laurie Eby

Representatives
Thomas M. Bennett
Sonya M. Harper
Elizabeth Hernandez
Anna Moeller
Joe Sosnowski

The Commission on Government Forecasting & Accountability is a bipartisan legislative support service agency that is responsible for advising the Illinois General Assembly on economic and fiscal policy issues and for providing objective policy research for legislators and legislative staff. The Commission's board is comprised of twelve legislators—split evenly between the House and Senate and between Democrats and Republicans.

The Commission has three internal units—Revenue, Pensions, and Research, each of which has a staff of analysts and researchers who analyze policy proposals, legislation, state revenues and expenditures, and benefit programs, and who provide research services to members and staff of the General Assembly. The Commission's Revenue and Pension Units annually publish a number of statutorily mandated reports as well as on-demand reports in regard to Illinois' financial and economic condition, the annual operating and capital budgets, public employee retirement systems, and other policy issues. The Research Unit fulfills research requests from legislators, legislative committees, and partisan staffs. The staff's areas of expertise include general law, science and technology, taxation, education, local government, economics and fiscal affairs, and the political and social history of Illinois. Additionally, the Research Unit publishes the First Reading newsletter, Illinois Tax Handbook for Legislators, Federal Funds to State Agencies, various reports detailing appointments to State Boards and Commissions, and a number of other publications.

802 Stratton Building Springfield, Illinois 62706 Phone: (217) 782-5320 Email: webmastercgfa@ilga.gov Website: http://www.ilga.gov/commission/CGFAInterim.html

Illinois Tax Handbook for Legislators

36th Edition

August 2020

Prepared by Sarah Barlow, Senior Research Associate

Publication 458

Illinois Tax Handbook for Legislators 36th Edition August 2020

We are pleased to present this 36th edition of the Illinois Tax Handbook for Legislators.

The first edition was compiled in 1985 by Charles Minert, who went on to prepare the next 17 editions. The next five editions were compiled by Nicole Lisk. Sarah Franklin prepared five later editions. The two editions after that were compiled by Thomas Bazan. Sarah Franklin Barlow has prepared the most recent six editions. Content was reviewed by Research Administrator, David R. Miller.

We hope Illinois legislators and staff, and the general public, find it useful and informative.

Clayton Klenke Executive Director

Note: The information in this publication is current as of January, 2020.

Contents

Automobile Renting Occupation and Use Tax	5
Bingo Tax and License Fees	8
Charitable Games Tax and License Fees	11
Cigarette and Other Tobacco Taxes	14
Coin-Operated Amusement Device and Redemption	
Machine Tax	
Corporation Franchise Taxes and Fees	25
Driver's License and Vehicle Fees	27
Estate and Generation-Skipping Transfer Tax (Death Taxes)	38
Health-Care Assessments	41
Hotel Operators' Tax	
Income Tax (Corporate)	55
Income Tax (Individual)	60
Insurance Taxes and Fees	
Liquor Taxes and Fees	68
Lottery	72
Motor Fuel Taxes	
Personal Property Tax Replacement Taxes	83
Public Utility Taxes	87
Pull Tab and Jar Games Tax and Fees	96
Racing Taxes	99
Real Estate Transfer Tax	104
Riverboat Gambling Taxes and Fees	107
Sales and Use Taxes	111
Tire User Fee	124
Vehicle Use Tax	126
Video Gaming Tax and License Fees	128

Illinois Tax Handbook for Legislators

This publication gives information on every significant Illinois state tax. Each tax is described in a separate section listing its history, rates, statutory authority, revenue collected, and disposition of proceeds. The *Tax Handbook* also notes federal taxes (if any) that apply to the same transactions; taxes on similar transactions in selected states (usually those with the highest and lowest rates); and taxes on the same items or transactions that Illinois local governments are authorized to impose.

The two largest sources of state revenue are the individual income tax and the sales tax. Figure 1 and Table 1 on pages 3 and 4 summarize state revenues in fiscal years 2018 and 2019. The state lottery, al-though not a tax, is also listed there because it is a significant source of general state revenue. The state also collected about \$1.9 billion in personal property tax replacement taxes from businesses in fiscal year 2019. But that money is all distributed to local governments, so it is not reflected in Figure 1 or Table 1. Nor do Figure 1 or Table 1 reflect assessments on hospitals and nursing homes to help cover the state's costs under the Medical Assistance (Medicaid) program. Those assessments brought in over \$2.4 billion in fiscal year 2019. In fiscal year 2011, the state received \$1.25 billion from selling bonds payable from its future revenues from the tobacco lawsuit settlement involving Illinois and other states. The state will keep any revenues left after paying debt service and any other required expenses of the bonds; such "residual" revenues were \$134.9 million in fiscal year 2019.

Most revenue figures in this publication show receipts as recorded by the Comptroller upon deposit into the State Treasury. In a few cases, due to lack of detail in the Comptroller's figures, this publication instead shows actual tax collections as reported by the Department of Revenue. The Comptroller's deposits into the State Treasury for a given fiscal year may differ from tax collections that year, because some tax collections for a fiscal year may not be reported to the Comptroller until the next fiscal year. But the Comptroller's deposits into the State Treasury give the more accurate view of revenue from each tax over a period of time.

FY 2019 Receipts From Five Largest Taxes

Receipts from the five largest taxes to appropriated state funds were \$2.8 billion (8.3%) more in fiscal year 2019 than in fiscal year 2018. As shown in the table below, individual income tax revenues rose 8.4%; sales tax revenues 8.5%; corporate income tax revenues 15.6%; and public utility tax revenues 1.2%. Motor fuel tax revenues dropped 1.3%.

Tax	FY 2018 (millions)	FY 2019 (millions)	% change
Individual income tax	\$19,762.4	\$21,428.7	8.4%
Sales tax	9,005.7	9,767.2	8.5
Corporate income tax	2,477.2	2,862.8	15.6
Motor fuel tax	1,367.9	1,350.5	-1.3
Public utility tax	1,216.5	1,231.3	1.2
Total for five taxes	\$33,829.7	\$36,640.5	8.3%

Trends in FY 2020

In the first 6 months of fiscal year 2020 (July through December of 2019), General Funds receipts from the four largest taxes were about \$14.433 billion—up 5.9% from \$13.632 billion in the first half of fiscal year 2019. As shown in the table below, for those 6 months, individual income tax receipts rose 6.2% and corporate income tax receipts rose 14.8%; sales tax receipts rose 3.7%; and public utility tax receipts rose 5.9%.

July through December periods:

	FY 2019	FY 2020	
Tax	(billions)	(billions)	% change
Individual income tax	\$7.899	\$8.386	6.2%
Sales tax	4.347	4.508	3.7
Corporate income tax	0.987	1.133	14.8
Public utility tax	0.399	0.406	5.9
Total for four taxes	\$13.632	\$14.433	5.9%

Note: Under Public Act 100-23 (2017), starting in FY 2018 the number of funds considered to be General Funds grew from four to seven: the four original funds (General Revenue Fund, General Revenue—Common School Special Account Fund, Education Assistance Fund, and Common School Fund), plus the Fund for the Advancement of Education, the Commitment to Human Services Fund, and the Budget Stabilization Fund (15 ILCS 20/50-40). The Comptroller's office now includes all seven funds in its reports on General Funds transactions, which is the source of the information above.

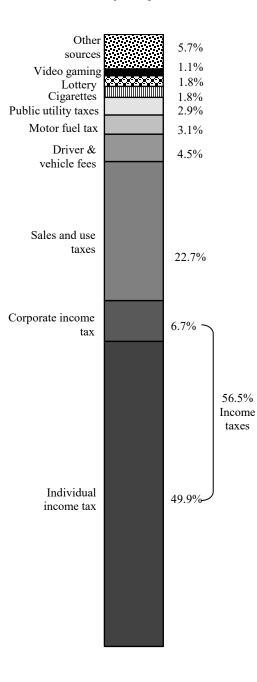
Legal Authority for Taxes

The Illinois Constitution of 1970 says that, except as otherwise provided, the General Assembly has the exclusive power to raise revenue through taxation. The Constitution authorizes the General Assembly to levy property, sales, use, franchise, privilege, income, excise, inheritance, gift, severance, and all other kinds of taxes, subject to some restrictions. The General Assembly may classify the subjects and objects of non-property taxes, but the classes must be reasonable and the subjects and objects in each class must be taxed uniformly. Exemptions, deductions, credits, refunds, and other allowances must be reasonable.

The constitutional authorization for income taxes limits the state to one income tax on individuals and one on corporations (not counting the tax to replace the corporate personal property tax). These rates cannot be graduated. The rate imposed on corporations cannot exceed that on individuals by a ratio of more than 8 to 5.

Local taxes in Illinois fall into two categories: those specifically authorized by statute, and those that home-rule units can impose without statutory authority. Home-rule units may impose any kind of tax not prohibited by the Constitution or specifically prohibited by law. Rate limits and procedural requirements in a law authorizing a local tax do not limit home-rule units unless that law explicitly says so. The Constitution specifically prohibits home-rule units from licensing for revenue, or imposing taxes on income or occupations, unless authorized by statute.

Figure 1: Percentages of Revenue Contributed by Major State Taxes, FY 2019



	FY 2018		FY 2	019	% change
	Amount	% of	Amount	% of	FY '18-
	(millions)	total	(millions)	total	FY '19*
Individual income tax	\$19,762.4	49.5%	\$21,428.7	49.9%	8.4%
Sales tax	9,005.7	22.6	9,767.2	22.7	8.5
Corporate income tax	2,477.2	6.2	2,862.8	6.7	15.6
Driver's license &					
motor vehicle fees	1,812.2	4.5	1,922.8	4.5	6.1
Motor fuel tax	1,367.9	3.4	1,350.5	3.1	-1.3
Public utility tax	1,216.5	3.0	1,231.3	2.9	1.2
Cigarette & tobacco taxes	764.3	1.9	769.5	1.8	0.7
State lottery	722.3	1.8	753.2	1.8	4.3
Insurance tax & fees	519.3	1.3	482.0	1.1	-7.2
Video gaming taxes					
& license fees	421.3	1.1	478.8	1.1	13.6
Riverboat wagering					
taxes & fees	477.0	1.2	464.3	1.1	-2.7
Estate tax	381.0	1.0	413.1	1.0	8.4
Liquor tax & fees	314.3	0.8	315.4	0.7	0.3
Hotel operators' tax	280.7	0.7	296.4	0.7	5.6
Corporation franchise					
tax & fees	210.6	0.5	251.3	0.6	19.3
Real estate transfer tax	80.3	0.2	81.3	0.2	1.2
Automobile rental tax	39.9	0.1	44.8	0.1	12.3
Vehicle use tax	33.2	0.1	36.0	0.1	8.4
Tire user fee	17.9	< 0.1	20.9	< 0.1	16.8
Racing tax & fees	7.3	< 0.1	7.0	< 0.1	-4.1
Pull tab & jar games					
tax & fees	2.8	< 0.1	2.8	< 0.1	0.0
Bingo tax & fees	1.6	< 0.1	1.5	< 0.1	-6.3
Coin-operated					
amusement tax	1.2	< 0.1	1.2	< 0.1	0.0
Charitable games					
tax & license fees	0.4	< 0.1	0.4	<0.1	0.0
Totals	\$39,917.3	100.0%	\$42,983.2	100.0%	7.7%

Table 1: State Tax & Lottery Receipts, FYs 2018 & 2019

Note: < means "less than."

* Due to rounding, some percentages in this column do not exactly match percentages in this book's text.

Automobile Renting Occupation and Use Tax

The Automobile Renting Use Tax applies to the lessee of any automobile; van with capacity of 7-16 passengers; recreational vehicle; or nonpassenger vehicle of up to 8,000 pounds gross weight rating, for the privilege of using it on Illinois highways. This tax is collected by the lessor, who can be relieved of the duty of paying it by paying the Automobile Renting Occupation Tax on gross receipts from the transaction. These taxes apply only to rental agreements for periods up to 1 year, such as short-term rentals at places such as airports and motels. (Long-term lease agreements became subject to sales taxation of lease payments on January 1, 2015.) Administered by Department of Revenue. (35 ILCS 155/1 ff.)

Rate and base: 5% of automobile rental charge.

Exemptions:

- 1. Rentals to governmental bodies or charitable, religious, or educational organizations.
- 2. Rentals to nonprofit organizations created to provide recreation for persons over age 55.
- 3. Rentals in which the lessor retains possession of the automobile (such as limousine service).
- 4. Rentals of demonstrator cars by automobile dealers.

History: The state began collecting this tax at a 4% rate on January 1, 1982, and simultaneously exempted from sales tax all vehicles that were bought to be rented for periods up to 1 year. The rate rose to 5% on July 1, 1985. A tax amnesty program in fiscal year 2004, allowing taxpayers to pay outstanding tax liabilities without penalty or interest, collected only \$6,249. A fiscal year 2011 tax amnesty program brought in \$24,737.

State revenue collected

'10

'11

'12

'13

'14

'15

'16

'17

'18

'19

Fiscal year	Receipts (millions)	Change	Fiscal year	Receipts (millions)	Change
2010 2011 2012 2013 2014	\$28.9 33.6 34.0 35.7 37.9	-6.2% 16.2 1.4 4.7 6.3	2015 2016 2017 2018 2019	\$39.3 40.4 40.6 39.9 44.8	3.7% 2.8 0.5 -1.7 12.3
Millions \$ 50		,••			
30 • 20 •					
10					

Distribution: To the General Revenue Fund.

Other taxes on same transactions

Federal: None.

Local: Since 1982, municipalities, counties, the Metro East Mass Transit District, and the Regional Transportation Authority (RTA) have been authorized to impose occupation and use taxes on automobile rentals. (65 ILCS 5/8-11-7 and 5/8-11-8; 55 ILCS 5/5-1032 and 5/5-1033; 70 ILCS 3610/5.02; and 70 ILCS 3615/4.03.1) The Metropolitan Pier and Exposition Authority imposes a 6% tax on automobile rentals in Cook County to finance McCormick Place expansion. (70 ILCS 210/13(d) and (e)) Chicago imposes a tax of \$2.75 per vehicle per lease transaction. (Chicago Municipal Code, sec. 3-48-030)

Similar taxes imposed by non-home-rule municipalities, counties, and the Metro East Mass Transit District cannot exceed 1% of the rental charge. Any RTA tax rate cannot exceed 1% in Cook County and 0.25% in DuPage, Kane, Lake, McHenry, and Will Counties. (Neither the RTA nor the Metro East Mass Transit District levies such a tax.) These taxes are collected by the state and transmitted to municipalities and counties. Home-rule units can impose taxes beyond these limits. Well over 400 Illinois municipalities and counties tax automobile rentals.

State	Percentage		Per day
Minnesota (up to 28 days)	14.2 ^{ao} / ₀		
Maryland (up to 180 days)	11.5 ^b		
Alaska (up to 90 days)	10.0		
Arkansas (less than 30 days)	10.0		
Maine (up to 1 year)	10.0		
Nevada (up to 31 days)	10.0 ^c		
Texas (up to 30 days)	10.0		
Virginia (daily rental vehicles)	10.0 ^d		
New Hampshire (up to 180 days)	9.0		
Vermont (up to 1 year)	9.0		
North Carolina (up to 1 year)	8.0 ^e		
Rhode Island (up to 30 days)	8.0		
Kentucky	6.0^{f}		
Mississippi (up to 30 days)	6.0		
New York (up to 1 year)	6.0		
Oklahoma (up to 90 days)	6.0		
Washington (up to 30 days)	5.9		
Nebraska (up to 31 days)	5.75		
Arizona (up to 180 days)	5.0		
Illinois (up to 1 year)	5.0		
Iowa (up to 60 days)	5.0		
New Mexico (up to 6 months)	5.0	+	\$2

Comparison of states' taxes on automobile rentals

State	Percentage	Per day
Wisconsin (up to 30 days) South Dakota (up to 28 days) Indiana (less than 30 days)	5.0 % 4.5 ^g 4.0	
Missouri Montana (up to 30 days) Wyoming (up to 31 days) Kansas (up to 28 days) Louisiana (up to 29 days)	4.0 4.0 4.0 3.5 3.0	
North Dakota (less than 30 days) Tennessee (up to 31 days) Utah (up to 30 days) Pennsylvania (up to 29 days) Delaware	3.0 3.0^{h} 2.5 2.0 + 1.9914	\$2
Alabama New Jersey (up to 28 days) Hawaii (up to 6 months) Colorado (up to 45 days) Florida (up to 30 days)	1.5 - - -	5 3 ⁱ 2 2j
Connecticut (up to 30 days) West Virginia (daily rentals)	-	1 1

Notes

a. Minnesota's rate includes a 9.2% rental tax and a 5% fee for rental car registration.

b. Maryland imposes a tax of 23¢ per \$2 (essentially equal to 11.5%).

c. Some counties in Nevada may impose an additional 2%.

d. Virginia imposes a 4% tax on vehicles rented for more than 1 day.

e. North Carolina cities and counties may levy an additional tax up to 1.5% as a substitute for property taxes (which do not apply to vehicles being offered for short-term lease).

f. Local governments in Kentucky may impose an additional 3%.

g. South Dakota, in addition to the 4.5% rate shown, levies a 1.5% seasonal tourism tax in June through September.

h. Tennessee also authorizes a 2% surcharge in any county that builds an NBA arena.

i. \$5 for out-of-state renters.

j. Members of a car-sharing service who use a car for less than 24 hours pay \$1 per use.

In addition to those states, regular sales taxes apply to short-term automobile rentals in many states (but not in Illinois; see "Sales and Use Taxes" on page 111).

Bingo Tax and License Fees

Illinois gets two forms of revenue from licensed bingo games: license fees, and the bingo game receipts tax. Administered by Department of Revenue. (230 ILCS 25/1 ff.)

Rate and base:

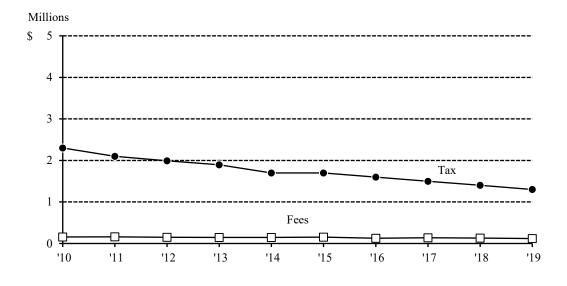
- Bingo license fees: (a) \$200 fee for an annual license (with an extension up to 1 year if authorized by the Department of Revenue) for a nonprofit religious, charitable, labor, fraternal, educational, senior citizens', youth athletic, or veterans' organization to conduct bingo on 1 day per week, with up to 25 games on that day, throughout the year. (Bingo games at the Illinois State Fair or county fairs are not subject to the limits on games per day or days per week.) (b) \$50 fee for a limited license, issued to such an organization, for bingo games at up to two events per year, for a maximum of 5 consecutive days each time. (c) \$200 fee for an annual license, or \$600 for 3 years (with an extension up to 1 year if authorized by the Department of Revenue) for anyone leasing out facilities or selling bingo equipment or supplies to licensed bingo organizations. (A municipality that leases out its facilities for bingo need not buy a \$200 license.)
- 2. Bingo game receipts tax: 5% of gross receipts from bingo games.

History: These taxes were enacted in 1971. The bingo game receipts tax was halved to 5% on January 1, 1979. A 2004 act authorized sales of 3-year licenses to organizations conducting bingo, but that authority was eliminated in 2007. A tax amnesty program in fiscal year 2004 collected only \$248. A fiscal year 2011 tax amnesty program brought in only \$666.

State revenue collected

Fiscal	License receit	-	Bingo rece	1
year	(thousands)	Change	(millions)	Change
2010	\$160	0.6%	\$2.3	0.0%
2011	148	-7.5	2.1	-8.7
2012	145	-2.0	2.0	-5.2
2013	144	-0.7	1.9	-4.8
2014*	154	6.9	1.7	-8.9
2015	128	-16.9	1.7	0.0
2016	137	7.0	1.6	-5.9
2017	132	-3.6	1.5	-6.3
2018	119	-9.8	1.4	-6.7
2019	120	0.8	1.3	-7.1

* The FY 2014 numbers given above differ from those reported by the Comptroller. In that year, \$111,709 was inadvertently recorded as fee revenue instead of tax revenue. The numbers above are correct according to the Illinois Department of Revenue.



Distribution:

- 1. Bingo license fees: To the General Revenue Fund.
- 2. Bingo game receipts tax:
 - (a) 50% to the Mental Health Fund.
 - (b) 50% to the Common School Fund.

Other taxes on bingo

Federal: None.

Local: No tax is authorized by statute. Home-rule units apparently cannot collect license fees because of the restriction on licensing for revenue in the Illinois Constitution, Art. 7, subsec. 6(e). A tax on gross receipts of bingo operators likely would also be invalid under that provision, as an occupation tax.

Comparison of states' taxes

At least 25 other states separately tax bingo games, as do New York municipalities.

Alaska collects 1% of net bingo proceeds if annual gross receipts are at least \$20,000. Arizona has a tax of 2.5% on licensees with annual receipts up to \$15,600; 1.5% on those with receipts of \$15,601 to \$300,000; and 2% on those with receipts over \$300,000. Arkansas collects 0.3ϕ per bingo card. Colorado collects an administrative fee of 0.5% of gross revenues if over \$5,000 (0.6% if over \$100,000). Connecticut has a tax of 5% of gross receipts minus prizes paid. Kansas has a 3% tax on gross receipts from call bingo games, plus a charge of 0.2ϕ per call bingo card sold by distributors. Louisiana charges up to 5% of the value of bingo supplies, and an additional fee up to 3% of the lease or rental price of electronic bingo devices (except those using disposable bingo paper). Maryland collects 30% of net proceeds of electronic bingo machines. Mississippi taxes charitable bingo games at 0.5% to 1% based on the type of charitable organization; a separate tax of up to 2.5% of net proceeds applies to electronic bingo machines. Mississippi card (which must be paid if prizes total over \$5,000 annually and \$100 on any single day). Minnesota taxes 8.5% of gross receipts minus prizes paid (except on electronic linked bingo); Iowa 6% of gross receipts; Massachusetts 5% of gross receipts; Nebraka 3% of gross receipts; Montana 1% of gross proceeds; and New Mexico 0.5% of gross receipts.

New Hampshire imposes taxes of 7% of gross receipts minus prizes paid for charitable bingo games. North Dakota collects 1% of quarterly gross receipts if the total is up to \$1,500,000 from nonprofit bingo games, or \$15,000 plus 2.25% of such receipts over \$1,500,000. In Ohio, charitable organizations that conduct instant bingo must pay an annual license fee, plus a percentage of the previous year's gross profit from instant bingo that ranges from 0.25% to 1% depending on the gross profit amount. Oklahoma charges 1¢ per bingo card or "U-PIK-EM" game set, payable by licensed distributors and sellers of equipment. South Carolina charges 4¢, 5¢, or 10¢ per dollar of face value of bingo cards, depending on the class of licensee. South Dakota distributors pay 5% of their gross sales of bingo equipment.

Texas collects 5% of the value of prizes over \$5. Washington charges 1.5% of gross income, plus 0.13% of gross income if it is at least \$50,000 annually. Also, local governments may charge up to 5% of gross receipts minus prizes paid. Wisconsin's tax is 1% of gross receipts up to \$30,000, and 2% of gross receipts over \$30,000.

New York municipalities that allow bingo collect 3% of the net proceeds.

Charitable Games Tax and License Fees

The state gets two kinds of revenue from licensed charitable games: license fees, and the charitable games receipts tax. Charitable games covered include roulette, blackjack, poker, pull tabs, craps, bang, beat the dealer, big six, gin rummy, five-card stud poker, chuck-a-luck, keno, hold-em poker, or a merchandise wheel. No single bet at any house-banked game may exceed \$20; and a person's cash winnings may not exceed \$500 (non-cash winnings are not limited). Administered by Department of Revenue. (230 ILCS 30/1 ff.)

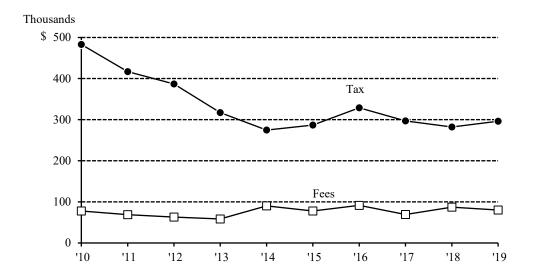
Rate and base:

- Charitable games license fees: (a) \$400 fee for 2 years (which can be extended up to 1 year by the Department of Revenue) for a license to a nonprofit charitable, religious, fraternal, veterans', labor, or educational organization to hold up to 12 charitable games nights per year. (b) \$50 fee for 1 year or \$150 for 3 years (which can be extended by up to 1 year by the Department of Revenue) for a license issued to anyone leasing out facilities to licensed organizations holding charitable games nights (up to 12 games nights each year; up to 48 if owned by a municipality). (c) \$500 fee for 1 year or \$1,500 for 3 years (which can be extended by up to 1 year by the Department of Revenue) for a license to sell supplies or equipment for such games. (d) \$50 one-time fee for a licensee owning its equipment.
- 2. Charitable games receipts tax: 5% of net proceeds from charitable games nights.

History: The tax took effect September 1, 1986 at a rate of 3% of *gross* proceeds. In 2013 the rate was changed to 5% of *net* proceeds. A tax amnesty program in fiscal year 2011 collected \$139.

Fiscal	License fees		Charitable g	ames tax
year	Receipts	Change	Receipts	Change
2010	\$78,000	12.6%	\$483,000	3.7%
2011 2012	68,750 62,850	-11.9 -8.6	417,048 386,889	-13.7 -7.2
2013	58,450	-7.0	317,181	-18.0
2014	90,100	54.1	274,700	-13.4
2015	78,000	-13.4	287,000	4.5
2016 2017	91,600 69,400	17.4 -24.2	329,100 297,100	14.7 -9.7
2018	87,000	25.4	282,400	-4.9
2019	80,000	-8.0	296,100	4.9

State revenue collected



Distribution: To the Illinois Gaming Law Enforcement Fund.

Other taxes on charitable games

Federal: None.

Local: No tax is authorized by statute. Home-rule units probably cannot collect license fees due to the restriction on licensing for revenue in the Illinois Constitution, Art. 7, subsec. 6(e). A tax on charitable games operators' gross receipts likely would be invalid as an occupation tax.

Counties and municipalities are authorized to license and regulate raffles of nonprofit charitable, educational, religious, fraternal, veterans', labor, and some kinds of business organizations. Each county except Cook County must—and Cook County may—establish a system for licensing nonprofit organizations to operate "poker runs." (230 ILCS 15/1 ff.)

Comparison of states' taxes

At least 12 other states tax proceeds of charitable games. In Alaska, an organization applying for a license to operate a game of chance or skill must pay 1% of net proceeds from gaming in the preceding year. Colorado has a tax at a rate set by regulation—currently 3% of adjusted gross proceeds (receipts minus payments to players). Kansas collects license fees on annual gross receipts from raffles: \$25 on gross receipts from \$25,001 to \$50,000; \$50 on \$50,001 to \$75,000; \$75 on \$75,001 to \$100,000; and \$100 for gross receipts over \$100,000. Net receipts of charitable games are also taxed in New Mexico (10% for nonprofit organizations); manufacturers and distributors pay 10% of gross receipts. Gross receipts are taxed in Minnesota (8.5%), Iowa (6%, for veterans' organizations holding card game tournaments), and Kentucky (0.957%). Minnesota also collects a combined receipts tax on gross receipts from gambling (excluding bingo, raffles, and paddlewheels) at four rates: 9% on gross receipts up to \$87,500; 18% on \$87,501 to \$122,500; 27% on \$122,501 to \$157,500; and 36% on any excess over \$157,500. Oklahoma collects a 10% tax on the price paid for all charity game equipment except bingo faces, U-PIK-EM bingo game sets, and break-open ticket games. Nebraska collects 2% of gross receipts from lotteries and raffles. North Dakota collects taxes on all gambling at 1% of gross receipts up to \$1,500,000 and 2.25% beyond that. New Hampshire charges \$6 or \$15 per package of "Lucky Seven" tickets sold to charitable organizations, depending on the type of ticket. Also in New Hampshire, charitable organizations pay 3% of gross receipts (if chips sold have no monetary value), or 10% of net receipts (if chips have monetary value), minus amounts spent by the state Lottery Commission on personnel and related expenses. West Virginia charges wholesalers and distributors of charitable raffle boards and games 20% of the retail value of boards and games sold to retailers.

In New York and Washington, municipalities may impose fees of up to 5%.

Cigarette and Other Tobacco Taxes

A matching pair of taxes applies to cigarettes: the cigarette tax, and the cigarette use tax. Wholesale distributors collect the cigarette tax from retailers, who collect the use tax from customers. Retail sellers are relieved of paying the use tax if they pay the cigarette tax to distributors. Ultimately, distributors are responsible for sending the money to the state. An occupation tax on cigarette machine operators is imposed at the same rate as the cigarette tax; cigarette machine operators may recover the tax from customers through prices they charge. Little cigars are taxed at the same rate (and proceeds are distributed in the same manner) as cigarettes. Starting in 2016, cigarette retailers also pay an annual license fee. Administered by Department of Revenue. (Cigarette tax, 35 ILCS 130/1 ff.; cigarette use tax, 35 ILCS 135/1 ff.; cigarette machine operators' occupation tax, 35 ILCS 128/1-1 ff.; and little cigars, 35 ILCS 143/10-1 ff.)

Rate and base:

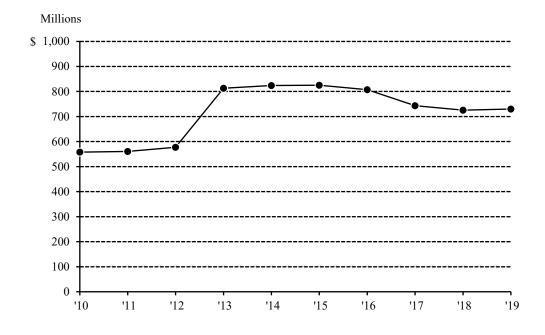
- 1. Tax: 14.9¢ per cigarette (\$2.98 per package of 20).
- 2. License fee: \$75 annually per retail location.

History: The cigarette tax was enacted in 1941 at a rate of 0.1ϕ per cigarette (2¢ for a package of 20). The use tax was added in 1951. Rate changes since then are shown below. (The increase from 2.9¢ to 4.9¢ per cigarette took effect July 1, 2002—the start of fiscal year 2003. The increase from 4.9¢ to 9.9¢ per cigarette took effect June 24, 2012, so very little of it is reflected in FY 2012 receipts.) A tax amnesty program in fiscal year 2004 collected only \$26 dollars. An amnesty in fiscal year 2011 collected \$22,080. Starting August 1, 2012, cigarettes from machines were taxed at the same rate as other cigarettes, and cigarette machine operators were required to get an annual license for \$250. Starting in 2016, each cigarette retailer must buy an annual license costing \$75.

Year	Per cigarette	Per pack of 20	Year	Per cigarette	Per pack of 20
1941 1947 1959 1960 1961 1965 1967 1969	$\begin{array}{c} 0.10 \\ 0.15 \\ 0.20 \\ 0.15 \\ 0.20 \\ 0.35 \\ 0.45 \\ 0.6 \end{array}$	2¢ 3 4 3 4 7 9 12	1985 1989 1993 1997 2002 2012 2012 2019	1.0¢ 1.5 2.2 2.9 4.9 9.9 14.9	

State revenue collected

Fiscal year	Receipts (millions)	Change	Fiscal year	Receipts (millions)	Change
2010	\$557.8	-0.6%	2015	\$825.2	0.2%
2011	560.8	0.5	2016	807.3	-2.2
2012	577.4	3.0	2017	743.7	-7.9
2013	813.4	40.9	2018	725.8	-2.4
2014	823.8	1.3	2019	730.1	0.6



Distribution:

Cigarette tax and cigarette use tax:

- 1. 1¢ per pack of 20 cigarettes (0.05¢ per cigarette) to the General Revenue Fund.
- 2. \$9 million per month of the amount resulting from the 8¢ per pack increase enacted in 1985, to the Common School Fund.
- 3. All additional revenue from the 1997 increase of 14¢ per pack, to the Common School Fund.
- 4. An amount that when added to the amount paid into the Common School Fund equals \$29.2 million, to the General Revenue Fund.
- 5. All added revenue from the 2012 increase of \$1 per pack, to the Healthcare Provider Relief Fund.
- 6. All added revenue from the 2019 increase of \$1 per pack, to the Capital Projects Fund.
- 7. Remainder:
 - (a) Any unpaid amounts required to be paid into the General Revenue Fund for past months.
 - (b) \$5 million per month to the School Infrastructure Fund.
 - (c) Any unpaid amounts required to be paid into the School Infrastructure Fund for past months.
 - (d) Remainder, if any, to be paid into the Long-Term Care Provider Fund.

Cigarette machine operators' occupation tax and license fee: Healthcare Provider Relief Fund.

Cigarette retailer license fee: Tax Compliance and Administration Fund.

Other taxes on cigarettes

Federal: The federal tax is \$1.0066 per pack of 20 cigarettes. Large cigarettes (those weighing more than 3 pounds per 1,000) are taxed at \$2.1138 per 20 cigarettes (unless over $6\frac{1}{2}$ inches long).

Local: State law authorizes a municipal cigarette tax of 1¢ per package of 20, but it cannot be imposed by municipalities for which the state already collects a municipal home-rule retailers' occupation (sales) tax. (65 ILCS 5/8-11-3) Home-rule units can collect their own taxes on cigarettes. Chicago collects \$1.18 per pack of 20, and Cook County collects \$3.00. Cook County's tax applies both in Chicago and elsewhere in the county. Combined rates are shown on the next page.

Chicago-area cigarette taxes per pack of 20

	Chicago	Cook County suburbs	Rest of state
City	\$1.18	-	-
County	3.00	\$3.00	-
State	2.98	2.98	\$2.98
Federal	1.0066	1.0066	1.0066
Totals	\$8.17	\$6.99	\$3.99

Comparison of states' taxes

States' taxes per pack of 20 cigarettes on January 1, 2020 were:

Connecticut	\$4.35	Ohio	\$1.60
New York	4.35	South Dakota	1.53
Rhode Island	4.25	Texas	1.41
Minnesota	3.628 ^a	Iowa	1.36
Massachusetts	3.51	Florida	1.339
Hawaii	3.20	Oregon	1.33
Vermont	3.08	Kansas	1.29
Washington	3.025	West Virginia	1.20
Illinois	2.98	Arkansas	1.15
California	2.87	Kentucky	1.101 ^b
New Jersey	2.70	Louisiana	$1.08 \\ 0.995 \\ 0.84 \\ 0.68 \\ 0.675$
Pennsylvania	2.60	Indiana	
Wisconsin	2.52	Colorado	
Delaware	2.10	Mississippi	
Oklahoma	2.03	Alabama	
Alaska Arizona Maine Maryland Michigan	2.00 2.00 2.00 2.00 2.00 2.00	Nebraska Tennessee Wyoming Idaho South Carolina	0.64 0.6205 ^b 0.60 0.57 0.57
New Mexico	2.00	North Carolina	0.45
Nevada	1.80	North Dakota	0.44
New Hampshire	1.78	Georgia	0.37
Montana	1.70	Virginia	0.30
Utah	1.70	Missouri	0.17

Notes

a. Minnesota collects \$3.04 per pack, plus 58.8¢ in sales tax added to the wholesale price for a tax stamp.

b. Amounts shown for these two states include enforcement and administrative fees of 0.1¢ per pack in Kentucky and 0.05¢ per pack in Tennessee.

Other taxes on tobacco products

Illinois taxes other tobacco products, including cigars; cheroots; stogies; perique, granulated, plug-cut, crimp-cut, ready-rubbed, and other smoking tobacco; snuff or snuff flour; cavendish; plug-and-twist tobacco; fine-cut and other chewing tobaccos; and other forms of tobacco usable for chewing or smoking in a pipe or otherwise. Little cigars are taxed at the same rate (and proceeds are distributed in the same manner) as cigarettes. Starting in 2016, retailers of tobacco products pay an annual license fee. (35 ILCS 143/10-1 ff.)

Rate and base:

- 1. Tax: 36% of wholesale price (distributor's cost price for the products); 15% of wholesale price for electronic cigarettes; 30¢ per ounce for moist snuff.
- 2. License fee: \$75 annually per retail location.

History: The tax was enacted in 1993. In January 1995 a trial court held that it violated the U.S. Constitution's Commerce Clause because the law defined the distributor's cost price for these products in such a way that an Illinois manufacturer might have a lower cost price (and thus a lower tax base) than a distributor of the products from out of state. In 1995 that tax was repealed and replaced with a new tax avoiding the defects in the 1993 law. The rate was reduced from 20% to 18% of the wholesale price of these tobacco products.

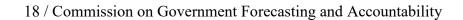
A trial judge then held that the 1995 law violated the single-subject requirement of the Illinois Constitution (Art. 4, subsec. 8(d)). The Department of Revenue stopped collecting the tax, and no revenue was collected in fiscal year 1999. But the Illinois Supreme Court in July 1999 reversed that decision and upheld the 1995 law. All revenues for fiscal years 1999 and afterward were held in a special account. In fiscal year 2003, a total of \$74.9 million (the amount collected since FY 1999) was deposited into the Long-Term Care Provider Fund.

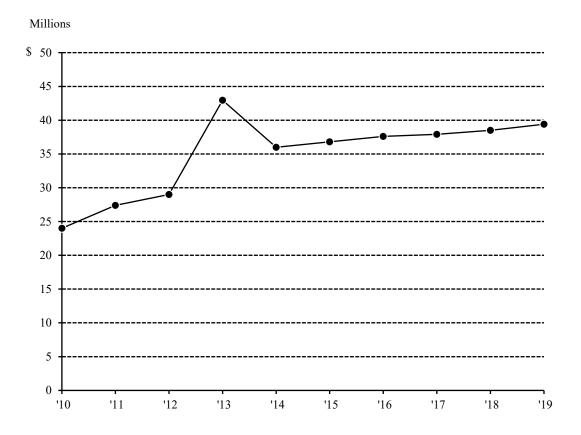
The rate was raised on July 1, 2012 to 36% of wholesale price, except that a separate rate of 30¢ per ounce was imposed starting January 1, 2013 for moist snuff. The tax per ounce on moist snuff may not exceed 15% of the tax on a package of 20 cigarettes. The tax on electronic cigarettes was added in 2019. A tax amnesty program in fiscal year 2011 brought in \$52,800.

Since 2016, retailers of tobacco products have paid an annual license fee of \$75 per retail location.

State revenue collected

Fiscal year	Receipts (millions)	Change	Fiscal year	Receipts (millions)	Change
2010	\$24.0	12.1%	2015	\$36.8	2.2%
2011	27.4	14.2	2016	37.6	2.2
2012	29.0	5.8	2017	37.9	0.8
2013	43.0	48.1	2018	38.5	1.6
2014	36.0	-16.2	2019	39.4	2.3





Distribution:

- 1. Tax: Divided evenly between the Long-Term Care Provider Fund and the Healthcare Provider Relief Fund.
- 2. License fee: Tax Compliance and Administration Fund.

Other taxes on other tobacco products

Federal:

Class	Rate
Cigars	
small (under 3 lbs. per 1,000)	\$50.33 per 1,000 cigars
large (over 3 lbs. per 1,000)	52.75% of sales price
	(limited to 40.26¢ per cigar)
Smokeless tobacco	
snuff	\$ 1.51 per pound
chewing tobacco	0.5033 per pound
Pipe tobacco	2.8311 per pound
Roll-your-own tobacco	24.78 per pound

Local:

Cook County's tax rates on other tobacco products are as follows:

Class	Rate
Smoking and smokeless tobacco	60¢ per ounce
Large cigars	30¢ per ounce
Little cigars	5¢ per ounce

Cook County taxes liquid nicotine products at 20¢ per fluid milliliter. Chicago taxes liquid nicotine products at \$1.50 per product unit, plus \$1.20 per milliliter of consumable liquid, gel, or other solution in the product.

Comparison of states' taxes

All states tax various forms of tobacco other than cigarettes. Among some 39 states that tax most tobacco products at a fixed percentage of price (as Illinois does for non-cigarette products), rates range from 5% in South Carolina to 95% in Minnesota and Washington. States' taxes on other tobacco products on January 1, 2020 are shown below.

States with uniform rates on most non-cigarette tobacco products

Key:

WP = wholesale price MP = manufacturer's price

SP = taxable sales price

State		Price to ich applied	State	Rate w	Price to hich applied
Minnesota ¹ Washington ² Utah ³ Florida ⁴ Rhode Island ⁵	95 % 95 86 85 80	WP SP MP WP WP	Michigan Delaware ¹⁶ Maryland ¹⁷ Nevada New Jersey ¹⁸	32 % 30 30 30 30 30	WP WP WP WP
Alaska New York ⁶ Wisconsin ⁷ Hawaii ⁸ Arkansas	75 75 71 70 68	WP WP MP WP MP	New Mexico ¹⁹ Indiana ²⁰ Nebraska ²¹ Wyoming ²² Ohio ²³	25 24 20 20 17	MP WP WP WP
New Hampshire ⁹ Oregon ¹⁰ California ¹¹ Connecticut ¹² Iowa ¹³	65.03 65 59.27 50 50	WP WP WP WP WP	Kentucky ²⁴ Mississippi North Carolina West Virginia Kansas	15 15 12.8 12 10	WP MP WP WP WP
Montana ¹⁴ Colorado Idaho Illinois¹⁵ South Dakota	50 40 40 36 35	WP MP WP WP WP	Missouri Virginia ²⁵ Tennessee South Carolina	$ \begin{array}{c} 10 \\ 10 \\ 6.6 \\ 5 \end{array} $	MP MP WP MP

Notes

- 1. Minnesota's minimum tax on moist snuff is equal to its tax on a pack of 20 cigarettes. Its tax on cigars may not exceed \$0.50 per cigar.
- Washington taxes little cigars as cigarettes. Other cigars are taxed at 95% of the taxable sales price, up to 65¢ per cigar. Moist snuff is taxed at \$2.105 per ounce (with a \$2.526 minimum, the tax on 1.2 ounces). E-cigarettes are taxed at 27¢ per milliliter up to 5 milliliters, and 9¢ per milliliter that.
- 3. Utah taxes moist snuff at \$1.83 per ounce.
- 4. Florida's tax applies to tobacco and snuff only. Distributors are taxed at 25% of the wholesale price for products transported into the state for sale or use there.
- 5. Rhode Island taxes little cigars at the same rate as cigarettes and snuff at \$1 per ounce (minimum of \$1.21 per container). Cigar tax may not exceed 50¢ per cigar.
- 6. New York taxes snuff at \$2 per ounce (minimum of \$2 per container), and taxes little cigars as cigarettes. E-cigarettes are taxed at 20% of the retail price.
- 7. Wisconsin's tax may not exceed 50¢ per cigar. Moist snuff is taxed at 100% of the manufacturer's price. E-cigarettes are taxed at 5¢ per milliliter.
- 8. Hawaii's rate is 50% on large cigars, and little cigars are taxed at the same rate as cigarettes.
- 9. New Hampshire taxes little cigars at the same rate as cigarettes. "Premium" cigars are not taxed. Electronic cigarettes are taxed at (a) 30¢ per milliliter on volume for closed cartridges, and (2) 8% of wholesale price for containers intended to be opened.
- 10. Oregon taxes moist snuff at \$1.78 per ounce (minimum of \$2.14 per retail container). The tax may not exceed 50¢ per cigar.
- 11. California's rate is adjusted each July 1.
- 12. Connecticut's tax may not exceed 50¢ per cigar. Little cigars are taxed at the same rate as cigarettes. Snuff tobacco is taxed at \$3 per ounce. E-cigarettes are taxed at (1) 40¢ per milliliter for closed cartridges, and (2) 10% of wholesale price for containers intended to be opened.
- 13. Iowa taxes little cigars at the same rate as cigarettes, and snuff at \$1.19 per ounce. The cigar tax may not exceed 50¢ per cigar.
- 14. Montana taxes moist snuff at 85¢ per ounce. Little cigars are taxed at the same rate as cigarettes.
- 15. Illinois taxes moist snuff at 30¢ per ounce. Electronic cigarettes are taxed at 15% of wholesale price.
- 16. Delaware taxes moist snuff at 92¢ per ounce.
- 17. Maryland's rate on cigars is 15% of wholesale price for "premium" cigars and 70% of wholesale price for other cigars.
- 18. New Jersey taxes moist snuff at 75¢ per ounce. Liquid nicotine is taxed at 10¢ per milliliter; except that a container of liquid nicotine sold for use in an e-cigarette is taxed at 10% of retail price.
- New Mexico taxes little cigars at the same rate as cigarettes. E-cigarettes are taxed at (1) 50¢ per closed cartridge and (2) 12.5% of the manufacturer's price for containers intended to be opened.
- 20. Indiana taxes moist snuff at 40¢ per ounce.
- 21. Nebraska taxes snuff at 44¢ per ounce.
- 22. Wyoming's rate is 20% of wholesale price or 10% of retail price. Moist snuff is taxed at 60¢ per ounce.
- 23. Ohio taxes little cigars at 37% of wholesale price. The maximum tax on a premium cigar is 52¢. E-cigarettes are taxed at 10¢ per milliliter.
- 24. Kentucky taxes moist snuff at 19¢ per 1.5 ounces.
- 25. Virginia taxes moist snuff at 18¢ per ounce, and loose leaf tobacco at 21 to 70¢ per ounce.

States whose rates vary by product type

Alabama	Cigars Smoking tobacco/cigar wrappers Chewing tobacco Snuff	4-40.5¢ per 10 cigars 4-21+¢ per package 1.5¢ per ounce 1-8+¢ per package
Arizona	Cigars* Tobacco and snuff	22.01¢-\$2.18 per 10 cigars 22.3¢ per ounce
Georgia	Little cigars Other cigars Tobacco	2.5¢ per 10 cigars 23% of WP 10% of WP
Louisiana	Cigars*	8-20% of MP

Maine	Tobacco and snuff Chewing tobacco and snuff Smoking tobacco, cigars, and e-cigarettes	20-33% of MP \$2.02 per ounce 43% of WP
Massachusetts [†]	Smokeless tobacco Smoking tobacco and cigars	210% of WP 40% of WP
North Dakota	Tobacco/cigars Chewing tobacco and snuff	28% of WP 16-60¢ per ounce
Oklahoma	Little cigars Cigars* Tobacco and snuff	\$2.03 per 20 cigars 36¢-\$1.20 per 10 cigars 60-80% of factory list price
Pennsylvania†	Tobacco and snuff	55¢ per ounce
Texas	Cigars* Tobacco and snuff	1-15¢ per 10 cigars \$1.22 per ounce
Vermont	Cigars* Snuff and smokeless tobacco Other products (including e-cigarettes)	\$2-4 (if WP exceeds \$2.17)\$2.57 per ounce92% of WP

* These five states' rates on cigars vary with selling price.† Massachusetts and Pennsylvania tax little cigars at the same rate as cigarettes.

Coin-Operated Amusement Device and Redemption Machine Tax

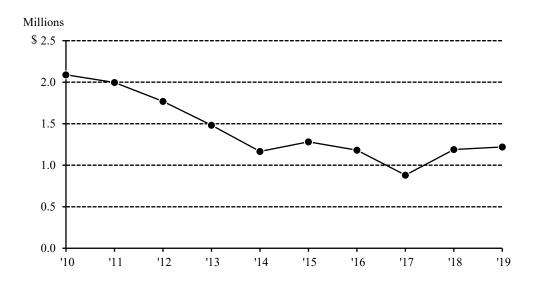
The tax is imposed on the privilege of operating coin-receiving amusement devices (video games, jukeboxes, pinball and redemption machines, and the like) using coins, tokens, chips, or similar objects. (The newer video *gambling* machines are regulated under a separate act. See "Video Gaming Tax and License Fees" on page 128.) Administered by Department of Revenue. (35 ILCS 510/1 ff.)

Rate and base: \$30 per machine per year. Licenses expire every July 31.

History: The tax was enacted in 1953 at rates of \$10 to \$50 per machine depending on its type. In 1963 that was simplified into a privilege tax of \$10 per coin-receiving slot. In 1989, the rate was briefly changed to \$25 (then reduced to \$15) per machine. In 1992, "redemption machines" (devices involving throwing, rolling, shooting, etc., a ball into a hole or at a target to win a prize valued at no more than \$5, or seven times the cost of a single play) were legalized and added to the tax base. In 2003 the rate was doubled to \$30 per machine.

State revenue collected

Fiscal year	Receipts (millions)	Change	Fiscal year	Receipts (millions)	Change
2010	\$2.090	-17.2%	2015	\$1.281	9.9%
2011	1.996	-4.5	2016	1.182	-7.7
2012	1.770	-11.3	2017	0.881	-25.5
2013	1.482	-16.3	2018	1.190	35.1
2014	1.166	-21.3	2019	1.220	2.5



Distribution: To the General Revenue Fund.

л

, r

Other taxes on coin-operated amusement machines

Federal: None.

Local: Illinois law permits municipalities to impose taxes or license fees on amusement devices. (65 ILCS 5/11-55-1) Counties can do so in unincorporated areas. (55 ILCS 5/5-1076)

Comparison of states' taxes

Thirteen states including Illinois impose annual taxes on each coin-operated amusement device; seven states tax gross receipts from such devices; and four (Arkansas, Delaware, Florida, and South Dakota) do both.

State	Rate per machine	State	Percent of gross receipts
Delaware Oklahoma Texas Idaho Nebraska	\$75 75 60 35 35	Iowa West Virginia Arizona South Dakota Florida	6 % 6 5.6 4.5 4
Florida Illinois North Dakota South Carolina Georgia	30 30 25 25 to 2,000 (varies by machine type)* 25 to 125 (varies by machine type)	Arkansas Delaware	3 0.3983†
South Dakota Tennessee Arkansas	12 10 5		

* South Carolina's charges are twice those listed, but are payable biennially.

† In Delaware, each enterprise is allowed one exemption of \$100,000 of gross receipts per year.

In addition to taxes on gross receipts and per machine, Arkansas charges a license fee of \$500 for an operator of up to three devices, and \$1,000 for an operator of more than three. Delaware charges \$75 per year, plus \$25 for each additional branch or location. Georgia charges a license fee, for machines that do not award prizes, of \$500 for an operator of up to 5 devices; \$2,000 for 6-60 devices; and \$3,500 for over 60 devices. For machines that *do* award prizes, the fee is \$5,000 for any number of devices. Georgia also charges an additional license fee of \$25 per device that does not award prizes, and \$125 per device that does award prizes. In North Dakota, machine operators who do not own the premises where the machines are used must pay \$1,000 annually. In South Carolina, each operator must get a biennial license that costs \$25 to \$1,000 per year depending on machine type. Tennessee charges an annual license fee of \$500 to \$2,000 based on the number of machines. Texas charges an annual license fee of \$200 for an operator of up to 50 devices; \$400 for an operator of 51 to 200 devices; and \$500 for an operator of more than 200 devices.

Oregon has a tax on amusement devices that also applies to video lottery game terminals. It is described under "Video Gaming Tax and License Fees" beginning on page 128.

At least 8 states authorize local fees for coin-operated amusement devices. Kentucky and Louisiana allow municipalities to tax coin machines up to \$20 per machine (in Louisiana, up to \$50 for electronic pinball machines, flipper machines, and video games). In Missouri, St. Louis charges \$10 per machine

per year. New Hampshire allows towns to set licensing fees for coin-operated amusement devices, and South Carolina allows cities and counties to do so. New York City may charge up to \$25 per machine annually. Virginia authorizes local taxes on coin-operated amusement devices, subject to a maximum of \$200 for 10 or more machines. Massachusetts sets a fee of \$20 per machine and allows cities to set fees up to \$100; and localities may also impose taxes on gross receipts of amusement device operators.

Corporation Franchise Taxes and Fees

Each corporation doing business in Illinois, whether it is domestic (incorporated in Illinois) or foreign (incorporated elsewhere), must pay an annual franchise tax. The tax also applies when a corporation starts doing business in Illinois. An "additional franchise tax" applies when a corporation changes its capital structure or engages in a merger or consolidation. This tax is to be phased out from 2020 through 2023, ending after 2023. Administered by Secretary of State. (805 ILCS 5/15.05 ff.)

Rate and base: Rates are based on a corporation's paid-in capital (the total amount paid to the corporation by initial buyers of shares):

- 1. Initial franchise tax: 0.15% of paid-in capital.
- 2. Additional franchise tax: 0.15% of any increases in paid-in capital during the year.
- 3. Annual franchise tax: 0.1% of paid-in capital each year.

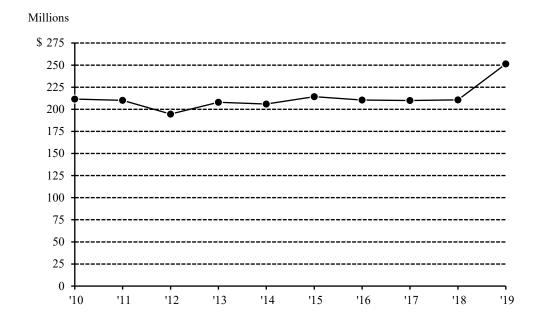
History:

- 1. Initial franchise tax: From 1934 through 1966 the rate was 0.05% of stated capital and paid-in surplus. In 1967 it was doubled to 0.1%, and in 1991 it rose again to 0.15%.
- 2. Additional franchise tax: From 1934 to 1966 the rate was 0.05% of the increase in the sum of stated capital and paid-in surplus. In 1967 it was doubled to 0.1%. In 1991 the rate rose again to 0.15%.
- 3. Annual franchise tax: The rate was 0.05% of stated capital and paid-in surplus from 1934 until 1983, when it was doubled to 0.1%.

A tax amnesty program from February 1, 2008 to March 15, 2008 allowed taxpayers to pay outstanding tax liabilities without penalty or interest. Collections totaled \$21,877,003.

Fiscal year	Receipts (millions)	Change	Fiscal year	Receipts (millions)	Change
2010	\$211.5	3.4%	2015	\$214.3	4.1%
2011	210.1	-0.7	2016	210.5	-1.8
2012	194.6	-7.4	2017	210.0	-0.2
2013	208.0	6.9	2018	210.6	0.3
2014	205.9	-1.0	2019	251.3	19.3

State revenue collected



Distribution:

- 1. 98% to the General Revenue Fund.
- 2. 2% to the Corporate Franchise Tax Refund Fund.

Other corporate franchise taxes

Federal: None.

Local: Local taxation of invested capital of large corporations would be impractical.

Other states' taxes

All states impose a variety of initial and annual franchise taxes on corporations based on their capital stock and paid-in surplus. Tax schedules vary considerably among states.

Driver's License and Vehicle Fees

The state imposes a wide variety of fees on operators of motor vehicles. Administered by Secretary of State. (625 ILCS 5/2-119, 5/3-801 to 5/3-834, and 5/6-118)

Rates and bases: Some fees are flat amounts per driver or vehicle; others vary by vehicles' maximum load capacity or weight.

Driver's License Fees	
Original driver's license (lasts 4 years)	\$ 30
Renewal (4 years)	30
License or renewal—age 69 to 80:	5 2 0
age 81 to 86 (2 years)	2
age 87 or over	0
Original driver's license or renewal—	
age 18, 19, or 20 (lasts 3 months past age 21)	5
Instruction permit—original:	20
age 68 or below, previously licensed in Illinois but not now licensed	10
age 69 or over	5
Changing driving classification	5
Restricted driving permit	8
Monitoring device driving permit	8
Duplicate or corrected license or permit	5 5 8 8 5* 0
Active-duty Armed Forces member, spouse, and dependent children	0
Reinstatement fees after:	
first DUI suspension	250
later DUI suspension	500
uninsured-motorist suspension	100
suspension for illegally soliciting towing work at an accident scene	100
other suspension	70
revocation	500
summary suspension or revocation for DUI	500
Original commercial driver's license (lasts 1 year)	60
Renewal (1 year)	60
Commercial driver's license (if holder has a valid Illinois driver's license)	50
Expedited driver's license or ID card	75
Vehicle Registration Fees (annual unless otherwise noted) [†]	
Passenger car (starting in 2020)	\$151 ^{∆‡}
Electric vehicle	201 ^{Δ‡}
Autocycle	71^{Δ}
Motorcycle	41^{Δ}
Low-speed vehicle	18
Delinquent vehicle registration renewal	20
Person eligible for Benefit Access Program (formerly Circuit Breaker)	26
Antique vehicle (2 years)	13
Expanded-use antique vehicle	45
Motorcycle expanded-use antique vehicle	23
Some vehicles owned by local governments or Mutual Aid Box Alarm System	25
(one-time fee)	8
POW plates (one car per former POW or unmarried widow(er))	0
Disabled veteran meeting stated requirements (one car)	0
Recipient of Congressional Medal of Honor (one car)	0
Duplicate plate (without sticker)	6
Dupnoure Plate ("Infort Stiener)	0

Duplicate plate lost with sticker	\$26
Pair of duplicate plates with sticker	29
Duplicate sticker	20^{\diamond}
Expedited vehicle registration	10

- * Duplicate fees may be waived for disaster victims for 30 days after the Governor files a disaster declaration.
- * Starting in calendar year 2021, First Division and some Second Division vehicles can be registered for 2 years for twice the 1-year fee, and trailers can be registered for up to 5 years at the same rate per year as the 1-year fee.
- △ A \$2 surcharge goes to the Park & Conservation Fund for the Department of Natural Resources' conservation efforts, and a \$1 surcharge goes to the State Police Vehicle Fund. The passenger car fee is halved for anyone who was on active military duty outside the U.S. for at least 120 days of the preceding registration year.
- Persons over 65 who qualify for the Benefit Access Program (which replaced the Circuit Breaker program) pay only \$24 to register one passenger vehicle of up to 8,000 pounds.

◊ Or the vehicle's annual registration fee, if it is less.

Charges for special plates (in addition to regular fee)

Personalized plates*	\$47
Annual renewal	7
Vanity plate*	94
Annual renewal	13
Amateur radio (first issuance) plate	4
Korean Service plate	2
Annual renewal	0
Marine Corps plate	2 0 5 18
Annual renewal	18
Custom Vehicle or Street Rod plate	15
Annual renewal	2
Illinois Congressional Delegation Retired Member plate	15 2 15
Biennial renewal	2
Deceased Police Officer or Firefighter, Mayor/Village President, United	
Nations Protection Force, Universal Charitable Organization, and	
West Point Bicentennial plates	15
Annual renewal	2 22
Share the Road plates	22
Annual renewal	22
U.S. Air Force plates	20
Annual renewal	20
Alzheimer's Awareness, Chicago and Northeast District Council of Carpenters,	
Chicago Police Memorial Foundation, Hospice, Illinois Fraternal Order of Po-	
lice, Illinois Police Association, Illinois Police Benevolent and Protective As-	
sociation, Illinois State Police Memorial Park, Knights of Columbus, Mammo-	
gram, Master Mason, Organ Donor Awareness, Ovarian Cancer Awareness,	
Police Memorial Committee, Prince Hall Freemasonry, Retired Law Enforce-	
ment, Rotary Club, Sheet Metal Workers' International Association of Illinois,	
Stop Neuroblastoma, and United Auto Workers plates	25
Annual renewal	25
Illinois EMS Memorial Scholarship and Training and Illinois Fire Fighters	
Memorial plates	27
Annual renewal	17
4-H plates	40
Annual renewal	12

Agriculture in the Classroom, American Red Cross, Autism Awareness, Boy Scout, Girl Scout, Collegiate, Diabetes Awareness, Ducks Unlimited, Environ- mental, H Foundation—Committed to a Cure for Cancer, Illinois and Michigan Canal, Illinois Police K-9 Memorial, International Brotherhood of Teamsters, National Wild Turkey Federation, Pan Hellenic, Park District Youth Program, Pet Friendly, Professional Sports Teams, Illinois Public Broadcasting System Stations, Illinois Route 66, September 11, Soil and Water Conservation District, Sportsmen Series, St. Jude Children's Research Hospital, Support Our Troops,	
Violence Prevention, and Wildlife Prairie Park plates	\$40
Annual renewal	27
Education and Illinois Professional Golfers Association Foundation	
Junior Golf plates	40
Annual renewal	40
Law Enforcement Torch Run for Special Olympics and Public Safety Diver plates	45
Annual renewal	27
D.A.R.E. plates	45
Annual renewal	29
Curing Childhood Cancer plates	65
Annual renewal	52
Illinois Nurses plates	35 22
Annual renewal Combat Action Badge, Combat Action Ribbon, Legion of Merit, and Operation	
Desert Shield/Desert Storm plates	0
Annual renewal	0
	0
Charges for decals for Universal special plates (in addition to regular fee)	
International Association of Machinists and Aerospace Workers	\$35
Annual renewal	25
Local Lodge 701, International Association of Machinists and Aerospace Workers	
Annual renewal	30
Horsemen's Council of Illinois; Illinois Department of Human Services for devel-	
opmental disabilities awareness, pediatric cancer awareness, and volunteerism;	
K9s for Veterans; Prostate Cancer Awareness; Roadside Monarch Habitat; and	25
Theresa Tracy Trot—Illinois CancerCare Foundation Fund decal	25
Annual renewal	25
Illinois veterans' homes decal Annual renewal	26 26
Annual Tellewal	20
Material and anterial (in addition to marked for)	
Motorcycles and autocycles (in addition to regular fee)	¢50
Vanity plate	\$50
Personalized plate	25
Trailers only	
Up to 3,000 lbs.	\$ 118 to
to 40,000 lbs.	1,602
Vehicles with permanently mounted equipment	
(trucks with mounted facilities, cranes, etc.)	* · -
Up to 10,000 lbs.	\$ 45 to
to 80,000 lbs.	385
Descretion of eaching	
Recreational vehicles	• •··
Up to 8,000 lbs.	\$ 78 [†] to
to 10,000 lbs. or more	102

Camping or travel trailers	
Up to 3,000 lbs.	\$18 to
to 10,000 lbs. or more	50†
Farm trucks	
Up to 16,000 lbs.	\$ 250 to
to 80,000 lbs.	1,590
Farm trailers	
Up to 10,000 lbs.	\$ 160 to
to 36,000 lbs.	750
Commercial vehicles—bus, truck, or truck trailers	
Up to 8,000 lbs.	\$ 151^{Δ} to
to 80,000 lbs. with 5 or more axles	2,890
Former military vehicles	
Up to 26,000 lbs.	\$ 100 to
to 65,000 lbs. (plus \$25 or \$75 per trailer, based on weight)	1,000

* There is no additional charge for personalized or vanity plates in a military plate series, or for Gold Star recipient plates.

- [†] A person who qualifies for the Benefit Access Program (which replaced the Circuit Breaker program) pays only \$24 to register one passenger vehicle weighing up to 8,000 pounds.
- △ For vehicles up to 8,000 pounds, the fee includes a \$1 surcharge going to the State Police Vehicle Fund and \$2 for the Park and Conservation Fund. The fees are halved for anyone who was on active military duty outside the U.S. for at least 90 days of the preceding registration year. They are waived for the year following the return of an active duty or reserve military member who served on a combat mission. Owners of vehicles meeting the statutory definition of a "covered farm vehicle" may choose to pay \$10 per year to have that designation on their license plates.

The owner of a commercial vehicle has the option of buying a license based on its annual miles traveled. A \$10 registration fee is included in the following rates determined by vehicle weight:

Gross weight of vehicle and load	Minimum guaranteed mileage weight tax	<i>Maximum mileage under guaranteed tax</i>	Mileage weight tax for mileage over guaranteed mileage
Bus, truck, or truck tractor			
Up to 12,000 lbs. to	\$ 183 to	5,000 to	2.6 to
80,000 lbs.	1,525	7,000	27.5¢
Trailer			
Up to 14,000 lbs. to	\$ 185 to	5,000 to	3.1 to
40,000 lbs.	860	7,000	15.0¢

History: When Illinois motor vehicle laws were codified in 1919, license fees on cars ranged from \$8 to \$25 depending on horsepower (as estimated using a formula). Fees for commercial vehicles ranged from \$12 to \$60 depending on weight. The fees rose at times, but did not change between 1967 and 1984.

A revised fee schedule took effect January 1, 1984. License fees for small cars rose from \$18 to \$36 initially, and to \$48 the next year. The fee for large cars rose from \$30 to \$48 immediately. Graduated fees on large commercial vehicles rose by as much as 66% (for semitrailers up to 40,000 pounds), and fees on recreational vehicles weighing over 10,000 pounds rose 44%.

In 1999, motor vehicle fees were again raised significantly. The annual passenger car registration fee rose from \$48 to \$78. Another 1999 law substantially raised annual registration fees on commercial vehicles.

A 2003 law raised motor vehicle license reinstatement fees. It also added several special plate types. Another 2003 law added a "commercial distribution" fee equal to 36% of total taxes imposed on commercial vehicles. (That percentage declined to 14.35% by July 2006.) A \$20 fee for delinquent registration was added in 2004.

In 2009 the annual registration fee for passenger cars, motorcycles, and commercial vehicles up to 8,000 pounds rose from \$78 to \$79. Also in 2009, the fees for a driver's license, and for registration of passenger and small commercial vehicles, were each raised by \$20. A 2012 law raised the annual registration fee for passenger cars, motorcycles, and commercial vehicles from \$99 to \$101 in 2013. Under a law to take effect in 2021, First Division and some Second Division vehicles can be registered for 2 years for twice the 1-year fee, and trailers can be registered for up to 5 years at the same rate per year as the 1-year fee.

A 2010 law eliminated special license plate fees for six plates starting in 2010: World War II Veteran, Korean War Veteran, Universal Veteran, Vietnam Veteran, Army Combat Veteran, and U.S. Army Veteran plates.

A 2011 law eliminated special fees, starting in 2012, for seven plates: Paratrooper, Iraq and Afghanistan Campaigns, U.S. Navy, Distinguished Flying Cross, Operation Iraqi Freedom, and Women Veteran plates. It also reduced the fees for Korean Service and U.S. Marine Corps plates.

A 2015 law ended the creation of new special license plates except military plates. Instead, the Secretary of State may issue one "Universal" special license plate, and organizations authorized by law may issue decals for vehicle owners to put on their plates.

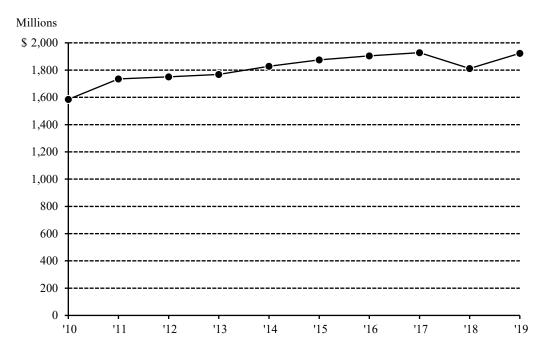
A 2019 law raised registration fees for many vehicles, raised certificate of title fees, and eliminated the former commercial distribution fee.

The original driver's license fee was \$1. A fee of \$10 for a 4-year license became law in 1983, and was raised to \$30 in 2009.

Fiscal year	Receipts (millions)	Change	Fiscal year	Receipts (millions)	Change
2010	\$1,585.1	5.7%	2015	\$1,874.6	2.6%
2011	1,735.5	9.5	2016	1,904.2	1.6
2012	1,751.0	0.9	2017	1,928.0	1.2
2013	1,767.9	1.0	2018	1,812.2	-6.0
2014	1,827.9	3.4	2019	1,922.8	6.1

State revenue collected*

* Beginning in FY 2011, the totals exclude revenue to the Secretary of State and the Criminal Justice Information Authority from four funds. Revenue from those funds in FY 2012 totaled \$22.0 million.



Distribution:

- 1. \$20 from each delinquent registration fee to the General Revenue Fund.
- 2. Of new revenues from additional personalized plate fees:
 - (a) 50% to the Special License Plate Fund.
 - (b) 50% to the General Revenue Fund.
- 3. \$16 from each original driver's instruction permit, \$5 from each original driver's license, \$5 from each driver's license renewal, \$4 from each restricted driving permit, and \$4 from each monitoring device driving permit to the Drivers Education Fund.
- 4. All of the \$75 fee for an expedited driver's license or identification card to the Secretary of State Special Services Fund.
- 5. 27% of each motorcycle registration fee and the \$5 from original and renewal registrations with M or L endorsements to the Cycle Rider Safety Training Fund.
- \$6 of each original commercial driver's license, renewal license, or learner's permit fee to the Commercial Driver's License Information System/American Association of Motor Vehicle Administrators network/National Motor Vehicle Title Information Service (CDLIS/AAMVAnet/NMVTIS) Trust Fund.

- 7. \$20 of the total fee for a commercial driver's license or commercial driver's learner's permit to the Motor Carrier Safety Inspection Fund.
- 8. To the Drunk and Drugged Driving Prevention Fund:
 - (a) \$30 of each \$250 reinstatement fee after suspension due to DUI.
 - (b) \$190 of each \$500 reinstatement fee after a repeat suspension or revocation due to DUI, or after a summary revocation due to DUI.
- 9. To the General Revenue Fund:
 - (a) \$190 of each \$250 reinstatement fee after suspension due to DUI.
 - (b) \$440 of each \$500 reinstatement fee for a first revocation.
 - (c) \$310 of each \$500 reinstatement fee for a later revocation.
 - (d) \$40 of each \$70 reinstatement fee for other suspensions.
- 10. \$30 of each \$70 reinstatement fee for other suspensions under the Family Financial Responsibility Law, to the Family Responsibility Fund.
- 11. All money from monitoring device driving permit administration fees after a first DUI to the Monitoring Device Driving Permit Administration Fee Fund. For repeat DUI offenses, to the Secretary of State DUI Administration Fund.
- 12. From each registration for passenger cars, motorcycles, and commercial vehicles up to 8,000 pounds, \$1 to the State Police Vehicle Fund.
- 13. From each certificate of title, and each duplicate and corrected certificate:
 - (a) \$48, to be divided between the Road Fund (\$30.24) and the State Construction Account Fund (\$17.76).
 - (b) \$30 to the Capital Projects Fund.
 - (c) \$4 to the Motor Vehicle License Plate Fund.
 - (d) \$2.60 to the Park and Conservation Fund.
 - (e) \$0.65 to the Illinois Fisheries Management Fund.
- 14. At least part of the fees for most special license plates go to the Secretary of State Special License Plate Fund, as described below:
- All fees to the Special License Plate Fund: Covered Farm Vehicle, Custom Vehicle, Deceased Police Officer or Fire Fighters Memorial, Illinois Department of Human Services volunteerism decal, Mayor/Village President, Street Rod, United Nations Protection Force, Universal Charitable Organization, and West Point Bicentennial plates.
- \$15 from initial plate, and \$2 from annual renewal to the Special License Plate Fund: 4-H, Agriculture in the Classroom, Alzheimer's Awareness, American Red Cross, Autism Awareness, Boy Scout, Girl Scout, Chicago and Northeast Illinois District Council of Carpenters, Collegiate, Curing Childhood Cancer, D.A.R.E., Diabetes Awareness, Ducks Unlimited, Education, Environmental, H Foundation-Committed to a Cure for Cancer, Horsemen's Council of Illinois decal, Hospice, Illinois and Michigan Canal, Illinois Fire Fighters' Memorial, Illinois Fraternal Order of Police, Illinois Nurses, Illinois Police Benevolent and Protective Association, Illinois Police K-9 Memorial, Illinois Police Memorial, Illinois Professional Golfers Association Foundation Junior Golf, Illinois Public Broadcasting System Stations, Illinois Route 66, Illinois State Police Memorial Park, Knights of Columbus, Law Enforcement Torch Run for Special Olympics, Lewis and Clark Bicentennial, Mammogram, Master Mason, National Wild Turkey Federation, Organ Donor Awareness, Ovarian Cancer Awareness, Pan Hellenic, Park District Youth Program, Pet Friendly, Prince Hall Freemasonry, Professional Sports Teams, Public Safety Diver, Retired Law Enforcement, Roadside Monarch Habitat decal, Rotary Club, September 11, Sheet Metal Workers' International Association of Illinois, Soil and Water Conservation District, Sportsmen, St. Jude Children's Research Hospital, Stop Neuroblastoma, Support Our Troops, U.S. Air Force, Violence Prevention, and Wildlife Prairie Park plates.

For the Illinois Congressional Delegation Retired Member plate, the \$15 initial fee goes to the Fund and the \$2 biennial renewal fee goes to the Retired Members of the Illinois Congressional Delegation Fund. For Share the Road plates, \$5 of the initial fee and \$2 of the annual renewal fee goes to the Fund.

All fees not designated by law for the Special License Plate Fund go to the special funds listed below:

- \$25 from initial plate and \$25 from annual renewal: Agriculture in the Classroom Fund (Agriculture in the Classroom plate), American Red Cross Fund (American Red Cross plate), Autism Awareness Fund (Autism Awareness plate), Boy Scout and Girl Scout Fund (Boy Scout and Girl Scout plate), Diabetes Research Checkoff Fund (Diabetes Awareness plate), Ducks Unlimited Fund (Ducks Unlimited plate), H Foundation—Committed to a Cure for Cancer (Committed to a Cure Fund), Illinois and Michigan Canal Fund (Illinois and Michigan Canal plate), Illinois Habitat Fund (Sportsmen plate), Illinois Police K-9 Memorial Fund (Illinois Police K-9 Memorial plate), Illinois Route 66 Heritage Project Fund (Illinois Route 66 plate), International Brotherhood of Teamsters Fund (International Brotherhood of Teamsters plate), National Wild Turkey Federation Fund (National Wild Turkey Federation plate), Pan Hellenic Trust Fund (Pan Hellenic plate), Park District Youth Program Fund (Park District Youth Program plate), Pet Population Control Fund (Pet Friendly plate), Professional Sports Teams Education Fund (Professional Sports Teams plate), Public Broadcasting Fund (Public Broadcasting System Stations plate), September 11 Fund (September 11 plate), Soil and Water Conservation District Fund (Soil and Water Conservation District plate), St. Jude Children's Research Fund (St. Jude Children's Research Hospital plate), State College and University Trust Fund or University Grant Fund (Collegiate plate), State Parks Fund (Environmental plate), Support Our Troops Fund (Support Our Troops plate), Violence Prevention Fund (Violence Prevention plate), and Wildlife Prairie Park Fund (Wildlife Prairie Park plate).
- \$10 from initial plate and \$23 from annual renewal: Alzheimer's Awareness Fund (Alzheimer's Awareness plate), Chicago and Northeast Illinois District Council of Carpenters Fund (Chicago and Northeast Illinois District Council of Carpenters plate), Chicago Police Memorial Foundation Fund (Chicago Police Memorial Foundation plate), Developmental Disabilities Awareness Fund (developmental disabilities awareness decal), Fraternal Order of Police Fund (Illinois Fraternal Order of Police plate), Horsemen's Council of Illinois Fund (Horsemen's Council of Illinois decal), Hospice Fund (Hospice plate), Illinois Police Association Fund (Illinois Police Association plate), Illinois Police Benevolent and Protective Association Fund (Illinois Police Benevolent and Protective Association plate), Illinois Sheriffs' Association Scholarship and Training Fund (Retired Law Enforcement plate), Illinois State Police Memorial Park Fund (Illinois State Police Memorial Park plate), Knights of Columbus Fund (Knights of Columbus plate), Mammogram Fund (Mammogram plate), Master Mason Fund (Master Mason plate and Prince Hall Freemasonry plate), Organ Donor Awareness Fund (Organ Donor Awareness plate), Ovarian Cancer Awareness Fund (Ovarian Cancer Awareness plate), Pediatric Cancer Awareness Fund (pediatric cancer awareness decal), Police Memorial Committee Fund (Police Memorial Committee plate), Post-Traumatic Stress Disorder Awareness Fund (K9s for Veterans decal), Prostate Cancer Awareness Fund (Prostate Cancer Awareness decal), Roadside Monarch Habitat Fund (Roadside Monarch Habitat decal), Rotary Club Fund (Rotary Club plate), Sheet Metal Workers International Association of Illinois Fund (Sheet Metal Workers International Association of Illinois plate), Stop Neuroblastoma Fund (Stop Neuroblastoma plate), Theresa Tracy Trot-Illinois CancerCare Foundation Fund (Illinois CancerCare Foundation Fund decal), and United Auto Workers' Fund (United Auto Workers plate).

- \$25 from initial plate and \$38 from annual renewal: Golden Apple Scholars of Illinois Fund (Education plate) and Illinois Professional Golfers Association Foundation Junior Golf Fund (Illinois Professional Golfers Association Foundation Junior Golf plate).
- \$12 from initial plate and \$15 from annual renewal: Illinois EMS Memorial Scholarship and Training Fund (Illinois EMS Memorial Scholarship and Training plate) and Illinois Fire Fighters' Memorial Fund (Illinois Fire Fighters' Memorial plate).
- \$30 from initial plate and \$25 from annual renewal: Public Safety Diver Fund (Public Safety Diver plate) and Special Olympics Illinois Fund (Law Enforcement Torch Fund for Special Olympics plate).
- \$50 from initial plate and \$50 from annual renewal: Curing Childhood Cancer Fund (Curing Childhood Cancer plate).
- \$25 from initial plate and \$10 from annual renewal: 4-H Fund (4-H plate).
- \$20 from initial plate and \$20 from annual renewal: Illinois Nurses Foundation Fund (Illinois Nurses plate).
- \$17 from initial plate and \$20 from annual renewal: Share the Road Fund (Share the Road plate).
- \$5 from initial plate and \$18 from annual renewal: Octave Chanute Aerospace Heritage Fund (U.S. Air Force plate).
- \$20 from initial plate and \$23 from annual renewal: Guide Dogs of America Fund (International Association of Machinists and Aerospace Workers decal).
- \$10 from initial plate and \$13 from annual renewal: Guide Dogs of America Fund.
 \$10 from initial plate and \$15 from annual renewal: Mechanics Training Fund.
 (Local Lodge 701 of the International Association of Machinists and Aerospace Workers decal)

For the D.A.R.E. license plate, \$10 from initial registration and \$9 from annual renewal goes to each of the following funds: State D.A.R.E. Fund, County D.A.R.E. Fund (if the county where the applicant lives has a D.A.R.E. program; otherwise to the State D.A.R.E. Fund), and Municipal D.A.R.E. Fund (if the municipality where the applicant lives has a D.A.R.E. program; otherwise to the County D.A.R.E. Fund or State D.A.R.E. Fund).

- 15. \$17 from the \$30 fee for a certificate of title for an off-highway, all-terrain vehicle, or off-highway motorcycle to the Off-Highway Vehicle Trails Fund.
- 16. All of the \$30 fee for an expedited certificate of title, and all of the \$10 fee for an expedited vehicle registration, to the Motor Vehicle License Plate Fund.
- 17. All of the \$50 fee for a provisional title to the CDLIS/AAMVAnet/NMVTIS Trust Fund.
- 18. All money from the commercial distribution fee to the General Revenue Fund.
- 19. All other money from certificates of title and filing of security interests to the General Revenue Fund.
- 20. All revenue from driver's license and registration fee increases that took effect in the 2010 registration year to the Capital Projects Fund.
- 21. From the registration fee increases under P.A. 101-32 (2019), \$1 to the Secretary of State Special Services Fund and \$49 to the Road Fund.
- 22. All other revenue from additional fees under P.A. 101-32 to the Road Fund.

- 36 / Commission on Government Forecasting and Accountability
- 23. All other money received by the Secretary of State from driver's license and motor vehicle registration fees to the Road Fund (63%) and the State Construction Account Fund (37%).

All fees for the Marine Corps plate go to the Marine Corps Scholarship Fund; all fees for the Korean Service plate go to the Korean War Memorial Construction Fund. All fees for Illinois veterans' homes decals go to the Illinois Veterans' Homes Fund.

Other vehicle taxes

Federal: A federal tax applies only to trucks (including trailers) weighing over 55,000 lbs., at the following rates:

Taxable gross weight	Tax rate
55,000 to 75,000 lbs.	\$100 + \$22 per 1,000 lbs. over 55,000
Over 75,000 lbs.	\$550

Local: State law allows any municipality to tax motor vehicles owned by its residents at rates set by its governing body. (65 ILCS 5/8-11-4) Home-rule units can tax motor vehicles that are registered in their jurisdictions, as some do.

Comparison of states' taxes

Driver's license fees range from \$25 in Arizona for a license that does not expire until the holder reaches age 65 to \$51 for 4 years (\$12.75 per year) in Vermont. The following 23 states each charge a flat fee for vehicle registration:

State	Fee	State	Fee
Illinois Vermont Wisconsin California West Virginia	\$151 76 75 58 ^a 51.50	Wyoming Tennessee Alabama Kentucky Georgia	30 ^f 26.50 23 21 20
Alaska Oregon Connecticut Delaware North Carolina	50^{b} 43^{b} 40^{b} 40 36	South Carolina Mississippi Arizona	20g 12.75 ^h 8 ⁱ
Pennsylvania Maine Ohio Nevada Massachusetts	38 35 34.50 ^c 33 ^d 30 ^b , e		

Notes

- a. California also charges a vehicle registration fee of 0.65% of purchase price and a "transportation improvement fee" based on vehicle market value. Starting in 2020, it will charge a road improvement fee on new zero-emission vehicles.
- b. The official charge is twice the amount listed in the table, but is imposed biennially. In Connecticut, only persons at least 65 may renew annually. In Oregon, new vehicles are registered for 4 years.

c. Ohio localities also charge vehicle taxes.

- d. Nevada charges \$33 for the first four vehicles, plus a tax based on the vehicle's original manufacturer's suggested retail price. After that, the fee declines to \$8 for the 9th and each additional vehicle registered.
- e. Massachusetts also charges an excise tax based on the value of the vehicle.
- f. Wyoming also charges a fee for counties based on factory price.
- g. South Carolina's charge is only \$18 per year of registration if 65 or older, or disabled (\$19 if 64 years old when registering). Vehicle personal property tax must also be paid upon registration renewal.
- h. Mississippi also charges a \$15 privilege tax, and an *ad valorem* tax based on a vehicle's assessed value.
- i. Arizona also charges a vehicle license tax, based on a vehicle's assessed value.

Nine states base registration fees on vehicle weight: Arkansas (\$19.50-\$32.50), Florida (\$225 initial registration, then \$14.50-\$32.50), Kansas (\$39-\$49), Maryland (\$67.50-\$93.50), New Hampshire (\$31.20-\$55.20), New York (\$13-\$70), Rhode Island (\$45-\$987+), Texas (\$50.75-\$54+), and Virginia (\$40.75-\$45.75). Two states charge flat registration fees plus additional weight taxes: Hawaii (\$45 plus 1.75¢-2.25¢ per pound) and Washington (\$33.75 plus \$25-\$72 based on weight). Five states base registration fees on both the age and weight of the vehicle: New Jersey (\$35.50-\$84), New Mexico (\$27-\$62), North Dakota (\$73-\$274), South Dakota (\$25.20-\$144), and Utah (\$44-\$69.50, plus \$10-\$150 based on vehicle age). Iowa's registration fee is based on a percentage of value as determined by the Department of Motor Vehicles, plus 40¢ per 100 pounds of vehicle weight. Nebraska charges \$15 plus fees based on the vehicle's value, weight, use, and retail price. Minnesota charges \$10 plus 1.25% of the vehicle's retail price. Colorado charges a license fee based on the vehicle's age and weight (a flat fee plus 20¢-60¢ per 100 pounds over stated weights), plus an "ownership tax" based on the vehicle's taxable value (75% of price for a passenger vehicle) multiplied by a percentage based on the vehicle's age (0.45% to 2.1%).

Registration fees are based on vehicle age in Montana (\$28-\$217) and Oklahoma (\$26-\$96). Idaho charges \$45 to \$69 based on vehicle age and county of residence. Louisiana's biennial fee ranges from \$20 to \$82, based on a percentage of value. Indiana charges \$21.35 plus an excise tax based on the vehicle's value and age, ranging from \$12 to \$532. Missouri's fee is \$18.25 to \$51.25 based on legal horsepower (as calculated from engine size using a formula). Michigan registration fees range from \$36 to \$178 or more based on age and either list price or weight.

Graduated fees for commercial vehicles vary considerably by state.

The fees described above are basic registration fees. Many states impose additional surcharges or taxes.

Estate and Generation-Skipping Transfer Tax (Death Taxes)

The Illinois estate tax is imposed on a decedent's estate before distribution to heirs. The amount of the tax is calculated after allowable deductions. Until 2003, the amount of this tax was equal to the "state tax credit" allowed by the Internal Revenue Code against each estate's federal estate tax liability (if any). An estate too small to have federal estate tax liability also had no Illinois estate tax liability. But a 2001 federal law phased out the federal credit over 4 years, which would have effectively ended Illinois' estate tax by 2005. In 2003 the General Assembly responded by "decoupling" the Illinois estate tax from the federal tax—making it (in 2003-2009 only) what it would have been if the 2001 federal change had not taken place. In lieu of the former credit for state death taxes, the Internal Revenue Code now allows any state death tax on an estate to be deducted from the estate before federal estate tax is applied to it (similar to the deduction of state income taxes paid when calculating federal taxable income).

The General Assembly did follow Congress in one respect, by allowing the threshold at which an estate becomes subject to the Illinois estate tax (formerly \$1 million) to rise to \$1.5 million in 2004 and 2005, and \$2 million in 2006-2008. The amount free of federal estate tax was \$3.5 million in 2009, with a 45% rate applying to anything beyond that level; but the threshold amount for Illinois estate tax stayed at \$2 million (subject to a reduction in the adjusted taxable estate for any "qualified terminable interest property" as defined in the Internal Revenue Code). For persons dying in 2010 to 2012, the amount free of federal estate tax was \$5 million (adjusted for inflation in 2012), with a 35% rate applying to anything beyond that level. For persons dying in 2013, the amount free of federal estate tax was \$5.25 million; in 2014 it was \$5.34 million; in 2015 it was \$5.43 million; in 2016 it was \$5.45 million; in 2017 it was \$5.49 million; in 2018 it more than doubled to \$11.18 million; and in 2019 it was \$11.4 million. In 2020, \$11.58 million is free of federal estate tax, with anything beyond that subject to a 40% rate. The exclusion will be adjusted for inflation each year until 2026, when it is scheduled to revert to the 2017 amount. No Illinois estate tax applied in 2010. In 2011, the threshold amount for Illinois estate tax was \$2 million, rising in 2012 to \$3.5 million. Since 2013 it has been \$4 million.

Both the federal estate tax and the Illinois estate tax exempt property left to a decedent's surviving spouse—including the decedent's interest in any property that was jointly owned by both spouses. Only the amount of an estate that passes to persons other than the surviving spouse is taxed.

The federal estate tax was repealed as scheduled at the end of 2009. But a December 2010 federal law imposed new rates, retroactive to the beginning of 2010. As noted above, the first \$11.58 million of an estate is free of federal tax, with amounts beyond that taxed at 40%.

Since the federal estate tax ceased to exist for most of 2010 (the federal law reinstating it retroactively to the start of that year was not enacted until December 2010), and the Illinois estate tax was based on the (then nonexistent) federal credit, no Illinois estate tax applied to estates of persons dying in 2010. The Illinois estate tax was scheduled to reappear in 2011 and equal the "state tax credit" allowed by the Internal Revenue Code against each estate's federal tax liability. But the 2010 federal law extended the elimination of that state tax credit through 2012, so there would have been no Illinois estate tax until 2013. However, a January 2011 Illinois law made the Illinois estate tax equal to the "state tax credit" allowed by the Internal Revenue Code before enactment of the 2001 law phasing it out, so Illinois estate tax has applied again beginning in 2011.

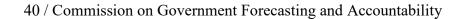
The Illinois generation-skipping transfer tax applies to bequests in which the transferor is at least two generations removed from the transferee (typically the transferor's grandchildren). It is not often levied, because the federal generation-skipping tax does not apply to the first \$11.58 million of such transfers, and the Illinois generation-skipping tax does not apply to the first \$4 million. Like the federal estate tax, the federal generation-skipping transfer tax was applied retroactively to 2010; but its rate for 2010 was set at 0%, so there was effectively no federal generation-skipping transfer tax in 2010. Starting in 2011, the rate is equal to the highest estate tax rate in effect for the year (35% in 2011 and 2012 and 40% in 2013 and beyond). Administered by Attorney General and State Treasurer. (35 ILCS 405/1 ff.; see also 26 U.S. Code secs. 2001, 2010, 2058, 2602, 2604, 2631, and 2641)

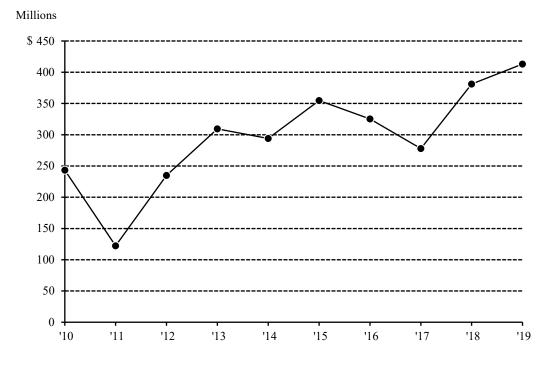
History: From 1949 until 1983, Illinois imposed two taxes at death—an inheritance tax and an estate tax. The inheritance tax was abolished for persons dying after 1983.

Illinois imposed an estate tax based on the federal estate tax beginning in 1949. It was initially set at 80% of the federal estate tax, minus state inheritance tax due. A 1955 amendatory act set the amount of the estate tax at the maximum credit against estate taxes allowed by the federal government for state death taxes (minus any inheritance tax due to the state—which since 1983 has been zero). Congress enacted a 4-year phaseout of the federal credit for state death taxes starting in 2002, reducing Illinois collections in calendar years 2002 and 2003. A 2003 Illinois law caused the rates of Illinois estate tax to revert to their pre-phaseout levels.

State revenue collected

Fiscal year	Receipts (millions)	Change	Fiscal year	Receipts (millions)	Change
2010	\$243.4	-15.4%	2015	\$354.6	20.6%
2011	122.2	-49.8	2016	325.2	-8.3
2012	234.9	92.1	2017	277.9	-14.5
2013	309.4	31.7	2018	381.0	37.1
2014	294.1	-4.9	2019	413.1	8.4





Distribution:

- 1. 94% to the General Revenue Fund.
- 2. 6% to the Estate Tax Refund Fund for refunding estate tax overpayments.

Other taxes on estates

Local: None are authorized by statute. Home-rule units likely could impose inheritance taxes, but such taxes might be avoided by moving outside the unit imposing them before death.

Other states' taxes

Eleven other states still have estate taxes:

Connecticut	Minnesota	Washington
Hawaii	New York	
Maine	Oregon	
Maryland*	Rhode Island	
Massachusetts	Vermont	

Six states impose their own inheritance taxes:

Iowa	Pennsylvania
Kentucky	
Maryland*	
Nebraska	
New Jersey	

* Maryland imposes both an estate tax *and* an inheritance tax.

Connecticut also imposes its own gift tax in addition to estate tax.

Health-Care Assessments

Assessments are collected from medical providers to help fund Illinois' participation in the state's Medical Assistance (Medicaid) program by helping the state to qualify for the maximum amount of federal matching funds. The pool of federal plus state money so obtained goes to medical providers to treat patients. The kinds of providers that receive those payments (and pay these assessments) are hospitals, nursing homes, facilities for the developmentally disabled, and managed care organizations. (210 ILCS 85/1 ff. and 305 ILCS 5/5A-1 ff., 5/5B-1 ff., 5/5C-1 ff., 5/5E-1 ff., 5/5G-5 ff., 5/5H-1 ff., and 5/15-1 ff.)

Rates and bases:

- 1. Hospital provider assessment: \$197.19 per non-Medicare bed-day, and 1.358% of gross outpatient revenue for outpatient services, for fiscal years 2019 and 2020. For FY 2020, those amounts are to be increased enough to bring in an additional \$6.25 million each. For fiscal years 2021 through 2024, the assessments are to be adjusted to bring in the same total amount as in 2020.
- 2. Hospital license fee: \$55 per bed annually.
- 3. Developmentally disabled care provider assessment: 6% of the provider's adjusted gross developmentally disabled care revenue in the preceding fiscal year (or the maximum allowed under federal regulations, whichever is less).
- 4. County hospital provider assessment (applies only to Cook County Hospital): an amount equal to the difference between total payments made from the County Provider Trust Fund to county hospital providers and the total federal financial participation monies received by the Fund.
- 5. Nursing home license fee: \$1.50 per licensed nursing bed-day.
- 6. Long-term care provider assessment: \$6.07 per occupied bed-day (except Medicare bed-days).
- 7. Supportive living facility assessment: \$2.30 per care day (days in which each apartment unit was occupied), plus a certification fee of \$100 per year per facility.
- 8. Managed care organization assessment: \$1.20 to \$60.20 per member month, based on the number of member months in 2018, for FYs 2020 through 2025.

History: The original assessments became law in July 1991 and have changed frequently since.

1. Hospital services assessment: Initially this was equal to the positive difference between a hospital's anticipated annualized spending and its total Medicaid base-year spending. This was replaced by hospital provider assessment fees that declined over time from 2.5% in July 1992 to 1.25% (adjusted for cigarette tax contributions and changes in statewide hospital revenues) from July 1995 until July 1996, when the formula was changed again. Collection of these fees ceased in April 1997.

A 2004 act imposed a hospital services assessment of \$84.19 per occupied bed-day for fiscal years 2004 and 2005, beginning February 3, 2004.

A 2005 act imposed a hospital services assessment of 2.5835% of each provider's adjusted gross hospital revenue for inpatient and outpatient services in fiscal years 2006 through 2008, beginning August 1, 2005. This assessment is not reflected in the fiscal year 2006 revenue collections reported below; the fiscal year 2008 collections reflect 2 years' assessments.

An act effective August 19, 2008 imposed a hospital services assessment of \$218.38 per occupied hospital bed-day, except Medicare bed-days, during fiscal years 2009 through 2014. A 2012 act extended that assessment to December 31, 2014, and added an assessment equal to 0.8766% of outpatient gross revenue from July 1, 2012 through December 31, 2014. A 2013 act retroactively started the additional assessment on June 10, 2012. A 2014 act extended both assessments through

fiscal year 2018 and required them to be increased as needed to fund state Medicaid, TANF, and AABD payments. A 2015 act required both assessments to be increased enough from April through June 2015 to collect a total of \$27 million during that period. A 2016 act required additional amounts to be collected to help cover the state's share of the cost of some Patient Protection and Affordable Care Act recipients, once that cost is no longer fully paid by the federal government.

A 2018 act imposed hospital services assessments of \$197.19 per non-Medicare bed-day, and 1.358% of gross outpatient revenue for outpatient services, for fiscal years 2019 and 2020. For FY 2020, the act required those amounts to be increased enough to bring in an additional \$6.25 million each, and for fiscal years 2021 through 2024, to be adjusted to bring in the same total amount as in 2020.

- 2. Hospital license fee: Established June 30, 2014 at \$55 per bed annually (or less if the Illinois Department of Public Health determines that the amount is too high to comply with federal limits).
- 3. Long-term care assessment (nursing homes): 15% of each facility's gross receipts for services provided in the last state fiscal year. This was replaced by a long-term care provider assessment fee from July 8, 1992 through June 30, 1993. This fee was abolished July 1, 1993 and replaced by the Nursing Home License Fee. A new long-term care provider assessment took effect July 1, 2011. Beginning July 1, 2013, the assessment and license fees were extended to long-term care facilities for persons under age 22 serving "clinically complex" residents.
- 4. Developmentally disabled assessment: Initially, this was equal to 15% of a facility's gross receipts for services provided in the preceding state fiscal year. This was replaced by a developmentally disabled care provider assessment fee of 13% from July 1, 1992 through June 30, 1993. The current assessment took effect July 1, 1993.
- 5. County hospital services assessment (on Cook County Hospital): An amount equal to 60% of the difference between total payments to Cook County Hospital from federal Medicaid assistance funds and \$78 million. That percentage was 63% from July 8, 1992 through July 13, 1993. Beginning July 14, 1993, the assessment was 71.7% of the difference between total payments to Cook County Hospital from federal Medicaid assistance funds and \$108.8 million, not to exceed the state's net payments to the county for hospital services after federal reimbursement. The current assessment took effect August 19, 2008.
- 6. Supportive living facility assessment: Beginning July 1, 2014, \$2.30 per care day (days in which each apartment unit was occupied), plus a certification fee of \$100 per year per facility.
- 7. Managed care organization assessment: In FYs 2020 through 2025, \$1.20 to \$60.20 per member month based on the number of member months in 2018.

	Hospital services		<u> </u>	pital services
Fiscal	Receipts		Receipts	
year	(millions)	Change	(millions)	Change
2010	\$ 874.8	-2.7%	\$629.2	-15.9%
2011	908.6	3.9	655.5	4.2
2012	889.7	-2.1	720.2	9.9
2013	892.9	0.4	696.1	-3.3
2014	1,486.3	66.5	862.5	23.9
2015	1,205.8	-18.9	692.9	-19.7
2016	1,184.1	-1.8	701.4	1.2
2017	1,363.5	15.2	710.5	1.3
2018	1,396.5	2.4	745.7	5.0
2019	1,535.0	9.9	780.1	4.6
	Nursing home licen.	se fee	Long-term care provi	der assessment*_
Fiscal	Receipts		Receipts	
year	(millions)	Change	(millions)	Change
2010	\$51.8	-9.4%	-	-
2011	52.0	0.4	-	-
2012	47.3	-9.1	\$ 54.2	∞
2013	47.1	-0.3	161.6	198.2%
2014	45.7	-3.0	135.6	-16.1
2015	45.2	-1.1	139.5	2.9
2016	47.5	5.1	128.4	-8.0
2017	46.9	-1.3	100.2	-22.0
2018	45.3	-3.4	138.1	37.8
2019	43.4	-4.2	119.5	-13.5

State revenue collected

Developmentally disabled		Hospital lie	cense fees	
Fiscal year	Receipts (millions)	Change	Receipts (millions)	Change
2010	\$19.1	-3.5%	-	-
2011	18.9	-1.1	-	-
2012	20.3	7.3	-	-
2013	20.1	-0.7	-	-
2014	18.5	-8.0	-	-
2015	17.4	-5.9	\$1.6	∞
2016	18.7	7.5	1.8	12.5%
2017	16.7	-10.7	1.5	-16.7
2018	17.0	1.8	1.7	13.3
2019	17.7	4.1	1.6	-5.9

	Total, all health- care provider fees*	
Fiscal	Receipts	
year	(millions)	Change
2010	\$1,574.9	-8.6%
2011	1,635.0	3.8
2012	1,731.6	5.9
2013	1,817.9	5.0
2014	2,548.6	40.2
2015	2,102.4	-17.5
2016	2,081.9	-1.0
2017	2,239.3	7.6
2018	2,344.3	4.7
2019	2,497.3	6.5

Notes

 ∞ (the symbol for infinity) reflects the fact that collections rose from zero in the preceding year.

* A chart for the long-term care provider assessment was included for the first time in the 2016 edition of this *Tax Hand-book*. The totals for all health-care provider fees were revised for fiscal years 2012, 2013, and 2014 to reflect the addition of those assessments.

Distribution:

- 1. Hospital services assessment fee: Hospital Provider Fund.
 - (a) Hospital Provider Fund.
 - (b) For FYs 2019 through 2024: Up to \$20 million of total assessments transferred to the Health and Human Services Medicaid Trust Fund; up to \$30 million to the Long-Term Care Provider Fund; and up to \$325 million to the Health Care Provider Relief Fund.
- 2. Hospital license fee: Hospital Licensure Fund.
- 3. Nursing home license fee and long-term care provider assessment: Long-Term Care Provider Fund.
- 4. Developmentally disabled assessment fee: Care Provider Fund for Persons with a Developmental Disability.
- 5. County hospital services assessment (Cook County Hospital): County Provider Trust Fund.
- 6. Supportive living facility assessment: Supportive Living Facility Fund.
- 7. Managed care organization assessment: Healthcare Provider Relief Fund

Other taxes on medical providers

Federal: None.

Local: None.

Other states' taxes

Medicaid costs have soared in recent decades. Other states, like Illinois, have tried to reduce its effects on their budgets by adopting a variety of assessments and fees. Some tax each provider's gross receipts; others base each provider's assessment on its portion of Medicaid disbursements in the state; still others tax the number of licensed beds in a facility by patient-day, -month, or -year. It is not possible to summarize the broad and constantly changing pattern accurately, but the following description is the best available as of early 2020.

Federal law and regulations restrict what kinds of assessments states can use to match federal Medicaid payments. In general, the federal government does not allow a state to guarantee that every health-care provider will get back, in higher Medicaid payments, the entire amount that it pays in assessments.

Hospital-care assessments are imposed by at least 38 other states, at the following rates:

State	Assessment rates
New Jersey	0.53% of total operating revenue, plus \$10 per admission, adjusted by a ratio of total gross revenue to inpatient gross revenue
New York	1% of gross inpatient services revenue, plus 0.35% of gross receipts from all patient-care services, and plus an assessment based on each hospital's proportion of costs reported by all general hospitals statewide, limited to 0.1% of such statewide total costs
Iowa	1.26% of FY 2008 net Medicare patient revenue (through June 30, 2021)
Georgia	1.45% of net patient revenues
Florida	1.5% of net operating revenues for inpatient services, and 1% of such revenues for outpatient services
Colorado	1.8208% of total outpatient charges, plus \$86.22 per managed-care inpatient day and \$385.35 per day for all other inpatient days (set by a state agency)
Kansas	1.83% of fiscal year 2010 net inpatient operating revenue
Minnesota	2% of gross revenues, plus 1.56% of net patient revenue minus Medicare revenue
Maine	2.23% of calendar year 2014 net operating revenue
Kentucky	2.5% of gross receipts in fiscal year 2006
West Virginia	2.5% of gross receipts (plus 0.88% of gross receipts of some acute-care hospitals)
Pennsylvania	3.32% net inpatient revenue and 1.73% net outpatient revenue (FYs 2020 through 2023)
Hawaii	Up to 4% of net revenue (through June 30, 2021)
Oklahoma	Up to 4% of net patient revenue
Tennessee	4.87% of net patient revenue in fiscal year 2016 (through fiscal year 2020)
Oregon	6% of net revenue (set annually by state agency)
New Hampshire	5.4% of net charges for patient services
Alabama	6% of 2017 net patient revenue (through fiscal year 2022)
Rhode Island	5.856% of net patient revenue in fiscal year 2016
Missouri	5.95% of net revenues
Vermont	6.0% of net inpatient revenues

Montana's assessment is \$50 per inpatient bed-day. Michigan charges \$10 per licensed bed annually, plus an amount based on federal limits on hospital fees. Arizona charges up to \$125.25 per discharge; discharges over 29,000 per year at any one institution incur a charge of only \$12.50 each. Washington's assessment is up to \$350 per non-Medicare inpatient day up to 54,000 days per year; days over 54,000 are assessed at \$7. State agencies set assessment rates in Arkansas, Idaho, Indiana, Mississippi, North Carolina, Wisconsin, and Wyoming, subject only to federal limits on hospital fees; but the rate for private hospitals in Idaho may not exceed 2.5% of net patient revenue. Ohio's fee is set by the Department of Jobs and Family Services, and may not exceed 2% of total facility costs. Maryland's fee covers the expenses of the Health Care Commission; fees are paid by hospitals, nursing homes, and health-care practitioners. Hospital fees are apportioned based 50% on the percentage of all hospital admissions in the state, and 50% on the percentage of gross operating revenues at hospitals in the state. Massachusetts' fee is based on hospitals' ratio of charges for acute care to all such charges in the state. It also has a surcharge based on the ratio of receipts for services at acute hospitals and ambulatory surgical centers to all such receipts in the state. Facilities also pay at least 33% of the expenses of the Health Policy Commission and the Center for Health Information and Analysis. North Carolina charges \$17.50 per bed annually. South Carolina's tax is based on each hospital's total expenditures as a percentage of total statewide hospital expenditures, with a rate that will collect at least \$264 million annually. Beginning in fiscal year 2018, Connecticut's rate is the amount it seeks to raise each year divided by total net hospital revenues in fiscal year 2016. In addition, Connecticut assesses each hospital a share of expenditures of the state Department of Public Health, Office of Health Care Access. Utah's rate is set by the state Division of Health Care Financing, based on each hospital's annual discharges.

Nursing-home care assessments, levied by at least 43 other states, are generally either amounts per bedday or per resident-day, or percentages of revenues. Assessments per resident-day or bed-day are shown below. An asterisk (*) indicates that an assessment is per resident-day. All others are per bed-day.

State	Daily assessment	State	Daily assessment
Nebraska	\$ 3.50*	Hawaii	\$13.46*
Wisconsin	5.59	Vermont	13.48
Iowa	7.13*	California	15.38*
Minnesota	7.71	North Carolina	17.50
Montana	8.30	Connecticut	21.02*
Ohio	11.67	Utah	23.04*
New Jersey Colorado Alabama Missouri	11.92 12.00 12.14 13.40*		

* Assessments in these states are per resident-day.

Nine other states impose assessments that are percentages of revenues: Kentucky, up to 1%, 2%, or 6% of average daily revenue per patient bed (depending on the type of facility); Arizona, up to 3.5% of net patient service revenue; Tennessee, 4.75% of net patient service revenue in fiscal year 2018; Rhode Island, 5.5% of gross patient revenue; New Hampshire, 5.5% of net patient service revenue; West Virginia, 5.5% of gross receipts by nursing facilities; Arkansas, 6% of statewide gross receipts for services;

Maine, 6% of net operating revenue; and New York, 6% of gross receipts at any residential-care facilities. In Oklahoma, the total amount to be collected is equal to 6% of total gross revenues of all such facilities divided by the total number of patient-days; that amount is apportioned among nursing homes based on their numbers of patient-days. Assessments in Delaware, Florida, Georgia, Idaho, Indiana, Kansas, Louisiana, Michigan, Mississippi, Nevada, Ohio, Oregon, Pennsylvania, Tennessee, Washington, and Wyoming are set by state agencies, subject to federal limits on nursing-home assessments. Delaware's fee may be up to \$35 per non-Medicare resident-day, and Indiana's up to \$16.37. Massachusetts' rate (based on non-Medicare patient-days) must be sufficient to collect \$145 million annually. In Pennsylvania it must be sufficient to collect at least \$50 million annually. Maryland's fees are based 50% on the ratio of each nursing home's admissions to all admissions in the state, and 50% on the ratio of each nursing home's gross operating revenue to total revenues statewide. Michigan's fee may not exceed 6% of total industry revenues; the state also charges \$3 per licensed bed annually.

Health-care assessments for services to the developmentally disabled are imposed by at least 32 states. Assessments that are stated as percentages of revenue are:

State	Assessment rate	State	Assessment rate
Kentucky Colorado Iowa New York South Dakota	4% of gross receipts 5% of annual costs 5.5% of gross receipts 5.5% of gross receipts 5.5% of net receipts	Indiana Maine Montana Nebraska Washington	6% of gross receipts 6% of gross receipts 6% of gross revenue 6% of net revenue 6% of gross receipts
Texas West Virginia Vermont Missouri California	5.5% of gross receipts5.5% of gross receipts5.9% of expenses5.95% of net revenues6% of gross receipts		

Nine states charge based on the number of beds or patients: Connecticut, \$27.26 per resident-day; North Carolina, \$20.36 per non-Medicare patient-day; Utah, \$9.71 per patient-day; South Carolina, \$8.50 per patient-day; Florida, \$14.23 per resident-day; Louisiana, up to \$30 per occupied bed-day; Ohio, \$18.02 per bed-day; Wisconsin, \$910 per licensed bed per month; and Minnesota, \$3,679 per licensed bed per year. Arkansas' fee is set by its Department of Human Services, and must be enough to collect a total equal to 6% of gross receipts of all intermediate-care facilities for the developmentally disabled in the state. North Dakota's rate is set by its Department of Human Services; total collections may not exceed 1.5% of gross revenues of all such facilities in the state in the preceding year. The rates in Colorado, Florida, Idaho, Kentucky, Mississippi, Pennsylvania, Texas, and Utah are set by state agencies within federal limitations.

At least 17 states tax HMOs and similar organizations. Arizona collects 2% of premium revenues from managed-care organizations. California collects a set amount per each enrollee of an HMO; the amount varies based on the size of the HMO and the number of Medicaid enrollees. Kansas charges 5.9% of all non-Medicare premiums collected by an HMO that has a state Medicaid managed-care contract. Kentucky collects 2% of gross revenue for HMO services, and 5.5% of gross revenue for Medicaid managed-care organization services. Louisiana charges \$550 per \$10,000 of annual gross premiums collected. Maryland collects revenues from HMOs based on their portions of all premiums written in the state. Michigan collected 1% of paid claims of an insurer, HMO, or prepaid health plan; but in late 2018

it received federal approval for a Medicaid waiver allowing it to collect a new assessment from Medicaid managed care organizations and health insurers based on their numbers of members each month. Minnesota collects a surcharge of 0.6% of total premium revenues on HMOs and Community Integrated Service Networks. New Jersey charges 2% of net written premiums collected by HMOs. New Mexico collects 3.003% of gross premiums and of membership and policy fees, plus 1% of gross health insurance premiums and related membership and policy fees. North Carolina collects 1.9% of an HMO's gross premiums. Ohio charges managed-care organizations a 5.75% sales tax. Pennsylvania collects \$13.48 per member per month from managed-care organizations. Rhode Island charges 2% of gross premiums on insurance contracts of nonprofit hospitals, medical services corporations, HMOs, and nonprofit dental service corporations. Tennessee collects 6% of an HMO's gross collections from enrollees. Texas charges 0.875% of the first \$450,000 of an HMO's gross revenues, and 1.75% of the remainder. West Virginia charges fees based on the number of enrollees—\$7 to \$17 per month depending on the number of Medicaid enrollees, and 10¢ or 25¢ per month depending on the number of non-Medicaid enrollees.

Eleven states tax ancillary service providers. Connecticut collects 6% of gross receipts of ambulatory surgical centers. Florida charges 1% of net operating revenues of ambulatory surgical centers, clinical laboratories, and diagnostic imaging centers. Louisiana charges a medical service transportation providers' fee of up to \$7.50 per trip. Minnesota imposes a health-care tax of 2% of gross revenue on surgical centers, wholesale drug distributors, hearing aid sales and repair places, and providers of prescription eyewear. The Missouri Department of Social Services sets rates of up to 6% of gross receipts (which may be graduated) for ambulatory services. New Jersey imposes a tax on ambulatory-care facilities with annual gross receipts over \$300,000 at 2.95% of gross receipts (subject to a maximum of \$350,000 per year from a single facility). North Carolina charges \$75 per operating room for ambulatory surgical facilities. In Tennessee, the agency administering Medicaid (TennCare) sets rates for ambulance companies, based on the amount the state needs to fund ambulance transportation for Medicaid patients. Vermont charges 3.63% of net patient revenues of ambulance agencies. West Virginia imposes a tax on gross receipts of 5.0% on independent laboratory and X-ray services, and 1.75% on ambulatory service centers. Wisconsin's Department of Health Services sets rates for ambulatory service centers, subject to federal limits.

Six states tax community- and home-care services. Kentucky charges 2% of gross revenue of home health-care services and up to 4% of gross revenue of community mental health services. Maine imposes a tax of 6% on the value of community support services for people with mental health diagnoses, intellectual disabilities, or autism, and home support services. Missouri's Department of Social Services sets a rate for in-home services, up to 6.5% of gross receipts. New York charges 6% of gross receipts of residential health-care facilities. North Carolina charges \$12.50 per bed annually for continuing-care retirement communities that have nursing home beds or adult-care home beds. Vermont imposes a tax of 4.25% of net patient revenues on home health agencies.

Five states tax pharmacy services. Three of them collect fixed amounts per prescription (10¢ in Alabama, Louisiana, and Vermont). Minnesota collects 2% of the charge for each prescription. Missouri taxes gross retail prescription receipts at a rate set by the Department of Social Services up to 5% (now 1.82%).

Five states tax psychiatric services. Kentucky charges up to 5.5% of gross revenue for psychiatric residential treatment. Mississippi collects from psychiatric residential treatment facilities rates up to the

maximum allowed under federal law. Vermont imposes a tax of 4.21% of net patient revenues for mental hospitals and psychiatric-care facilities. West Virginia collects 1.75% of gross receipts from providing psychological services. Washington charges up to \$70 per non-Medicare inpatient-day.

Minnesota and West Virginia charge 2% of gross revenue from physicians' services.

Connecticut charges 1.5% of net direct subscriber charges by health-care centers. Maine collects 6% of charges at private, nonmedical institutions. As mentioned above, Maryland imposes an annual assessment on all medical practitioners (not including pharmacists), and on self-insured health-care groups based on the ratio of their premiums to total earned premiums of all payers in the state. The total may not exceed \$16 million per fiscal year. Vermont imposes a nursing-home transferor tax of 8% of the selling price.

Utah counties may impose sales and use taxes on rural health facilities, and some may tax other types of facilities; but proceeds must be used for stated purposes.

Hotel Operators' Tax

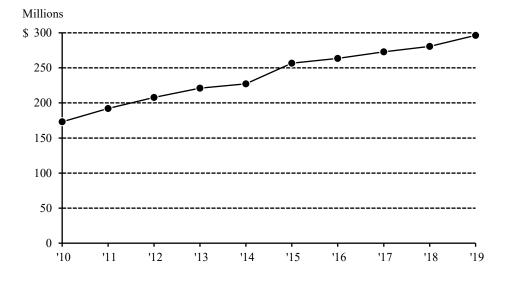
This tax is a percentage of each operator's gross receipts from operating a hotel or motel. Administered by Department of Revenue. (35 ILCS 145/1 ff.)

Rate and base: The tax is the sum of two rates: (a) 5% of 94% of gross rental receipts from transient guests, plus (b) 1% of 94% of gross rental receipts from such guests. (The additional 1% is earmarked for the Build Illinois Fund.) Receipts from permanent residents of a lodging place are exempt, as are receipts received by a religious entity that rents rooms in furtherance of a religious purpose.

History: The hotel operators' occupation tax was enacted in 1961 at a rate of 3% of 97% of gross receipts from transient guests. From 1969 to 1984 the rate was 5% of 95% of gross receipts. The current rates were enacted in 1984 to help pay for a planned 1992 World's Fair. When it was canceled, the revenue was earmarked for the Build Illinois program. A tax amnesty program in fiscal year 2004 allowed taxpayers to pay outstanding tax liabilities without penalties or interest; collections totaled \$223,211. A fiscal year 2012 amnesty program brought in \$304,896.

Fiscal year	Receipts (millions)	Change	Fiscal year	Receipts (millions)	Change
2010	\$173.1	-14.9%	2015	\$256.7	13.0%
2011	192.0	10.9	2016	263.5	2.6
2012	207.9	8.3	2017	272.8	3.5
2013	221.0	6.3	2018	280.7	2.9
2014	227.2	2.8	2019	296.4	5.6

State revenue collected



Distribution:

5% tax: (a) 40% to the Build Illinois Fund and (b) 60% to the Tourism Promotion Fund. Of that, (i) \$5 million per fiscal year is transferred to the Illinois Sports Facilities Fund, Subsidy Account; (ii) an advance of state hotel tax revenues up to \$22.179 million in fiscal year 2002 and increased by 5.615% each year is transferred to the Illinois Sports Facilities Fund, Advance Account (that amount

must be repaid to the General Revenue Fund using receipts from the 2% hotel tax imposed by the Illinois Sports Facilities Authority as described below, or (if those revenues are insufficient) by the city of Chicago from its share of state income tax revenues); (iii) 8% is deposited as follows: 18% to the Chicago Travel Industry Promotion Fund and 82% to the Local Tourism Fund; and (iv) 4.5% is deposited as follows: 55% to the Chicago Travel Industry Promotion Fund and 45% to the International Tourism Fund. If the remainder is less than 21% of net revenue from the tax, the difference must be transferred from the General Revenue Fund to the Tourism Promotion Fund.

2. Additional 1% tax: Build Illinois Fund.

Other taxes on hotels

Federal: None.

Local: State law permits Chicago to levy a tax up to 1% of gross rental receipts of hotel operators (excluding taxes imposed by the Metropolitan Pier and Exposition Authority). The Illinois Department of Revenue collects the tax for Chicago. (65 ILCS 5/8-3-13)

Other municipalities can impose taxes of up to 5% of gross rental receipts of hotel operators (6% in East Peoria and Morton). The money must be spent to promote tourism. (65 ILCS 5/8-3-14) Over 350 local governments collect hotel taxes. A municipality that does not impose such taxes may impose a "municipal hotel use tax" of up to 5% of rental proceeds. The money must be spent to promote tourism and conventions, or otherwise attract overnight visitors to the municipality. The two taxes may not be imposed in the same place; nor may either be imposed where Chicago's Metropolitan Pier and Exposition Authority hotel tax applies. (65 ILCS 5/8-3-14a) A county may impose a tax up to 5% of the gross rental receipts of hotels not within municipalities imposing such a tax; proceeds must be used to promote tourism and attract overnight visitors to the county. Additionally, Winnebago County (with the consent of municipalities in the county) may impose a tax of 2% on such gross rental receipts county-wide, with proceeds to be used for entertainment and tourism purposes. (55 ILCS 5/5-1030) These taxes are administered and collected by those municipalities and counties. Home-rule units are not bound by these limits (Bedford Park collects 10.5%). Chicago collects a hotel accommodations tax of 4.5% of the gross rental or base charge (plus 6% for vacation rentals or shared homes). Cook County charges 1% of the gross rental or base charge.

A municipality may designate an area as a business district and, if the area is found to be blighted and unlikely to be developed without assistance, impose a tax in 0.25% increments up to 1% on gross rental receipts of hotel operators within the district to pay for costs of plans and projects in the district. These taxes are administered and collected by municipalities. (65 ILCS 5/11-74.3-6(d))

The Illinois Sports Facilities Authority imposes a tax of 2% of gross rental receipts of hotel operators in Chicago to construct and maintain the new White Sox baseball park. (70 ILCS 3205/19) The tax is collected by the Illinois Department of Revenue and paid to the Authority. The Downstate Illinois Sports Facilities Authority may impose a tax up to 2% of gross rental receipts of hotel operators outside Chicago, if approved by ordinance in the municipality where the tax is to be imposed. (70 ILCS 3210/105)

The Metropolitan Pier and Exposition Authority imposes a tax of 2.5% of gross receipts of hotel operators in Chicago to finance construction of the McCormick Place expansion project. (70 ILCS 210/ 13(c)) The tax is collected by the Illinois Department of Revenue for the Authority.

The total effective tax rate on hotels and motels in Chicago is over 17.5%. That is because the state tax, Chicago Municipal Tax (called "CMT" in the following table), Illinois Sports Facilities Authority (ISFA) tax, and Cook County Hotel Accommodations Tax (County) are each imposed on the lodging bill, which includes the other three of those taxes (but not the MPEA and city taxes). The calculations are as follows:

State:	(6% 0	f 94	%)	х	(1% CMT +	2% ISFA + $1%$ County) + $6%$ =	6.24%
CMT:	(1% o	f 99	9%)	х	(6% State +	2% ISFA + 1% County) + 1% =	1.09
ISFA:	(2% o	f 98	3%)	х	(6% State +	1% CMT + $1%$ County) + $2%$ =	2.16
County:	(1% o	f 99	9%)	х	(6% State +	2% ISFA + $1%$ CMT) + $1%$ =	1.09
MPEA:							2.50
City:							4.50
Total:							17.58%

Comparison of states' taxes

Twenty-five states impose taxes on hotel operators in addition to general sales taxes (see also the "Related provisions" list below):

State	Percentage	Per night
Connecticut Hawaii Maine New Hampshire Vermont	15.0 % 10.25 9.0 9.0 9.0	
Delaware Montana South Carolina Pennsylvania Rhode Island	8.0 8.0 7.0 6.0 6.0	
Texas Massachusetts Illinois Arizona Iowa	6.0 5.7 (5 5.64 5.5 5.0	5.0% + a 14% surtax on that amount)
New Jersey Alabama Arkansas Idaho Oregon	5.0 4.0 2.0 2.0 1.8	
South Dakota Kentucky Nebraska Utah Georgia	1.5 1.0 1.0 0.32	\$5

Related provisions:

5% in 16 counties, plus other rates in some counties.
Some counties add up to 7% or more.
Local taxes of up to 4% may also be added.
Municipalities of over 50,000 may also charge up to 3%.
Resort cities and auditorium districts may levy an additional tax; auditorium districts
are limited to 5%.
Local taxes of up to 7% may also be added.
Local taxes of up to 4% may also be added, plus additions for specified purposes.
Local taxes of up to 6.5% may also be added.
Includes a 4% lodging tax and a 4% sales and use tax on accommodations.
Some counties may add up to 4%.
Municipalities may add up to 6%.
Local taxes may also be added. State rate is scheduled to decline to 1.5% on July 1,
2020.
Local taxes of up to at least 5% may also be added.
Includes a 1% local tax.
Plus 5% on additional guest charges.
Imposed June-September. Local taxes of up to 1% may also be added.
Local taxes of up to 9% may also be added.
Local taxes of up to 4.75% may also be added.
Local taxes of 1% may also be added.

At least 25 other states authorize localities to impose separate taxes. Some must be within a specified range or up to a stated limit; other states set no floor or upper limit. (The states listed below have local taxes applying in most or all localities. States authorizing taxes in only a few areas are not included.)

State	Low	High	State	Low	High
California Florida Georgia Indiana Kansas	1% 3 1	- 6% 8 5 8	North Carolina North Dakota Ohio Oklahoma Tennessee	- - - -	3 % 7 5 6
Maryland Michigan Minnesota New Mexico New York	- - - -	8 5 7 5 5	Virginia Washington West Virginia Wisconsin Wyoming	1% 3 1	2* 5.8 6 8 4

* 5% in some Virginia counties.

In Colorado, the rate is 10.75% in the city and county of Denver, and regional transportation authorities may charge up to 2%. Louisiana tourist commissions in some parishes may impose hotel taxes of 2% to 4% depending on population, except that in Orleans Parish it is 7% plus 50¢ to \$2 per occupied room-day depending on the number of rooms. Michigan has an additional Convention Facility Development

Tax ranging from 1.5% to 6% on convention hotels, based on total rooms. Several localities in Mississippi levy taxes, up to 5%; others impose daily charges per occupied room of up to \$2. Missouri localities may impose three taxes with voter approval: a tourism sales tax up to 4% (in any city with more than 2,500 rooms); a lodging tax up to 5%; and a lodging tax up to 1¢ per occupied room-night. In Nevada, counties of under 700,000 must impose a 1% lodgings tax, and counties of 300,000 or more a 3% lodgings tax (both taxes apply in a county of 300,000 to 699,999); counties of 700,000 or more must impose a 2% lodgings tax. With voter approval, counties may impose an additional 1% lodgings tax. Some New Mexico municipalities may impose a 2.4% tax for a sports and recreation facility. New York City charges 5.875% plus \$1.50 per unit per day and imposes an additional tax of 50¢ to \$2 per night, depending on the daily rental rate. In Washington, Seattle may charge up to 7%, and localities elsewhere in the county containing Seattle may charge 2.8%, to fund the state convention center facility in Seattle. Some Washington counties may require hotels in county-designated tourism promotion areas to charge up to \$2 per occupied room per night to fund tourism promotion.

Income Tax (Corporate)

This tax is imposed on the taxable income of corporations, associations, joint-stock companies, and cooperatives. (See also "Personal Property Tax Replacement Taxes" on page 83.) Most states use apportionment formulas to tax the income of firms that do business in more than one state (which Illinois once did). Now, a multistate firm's sales in Illinois are the only determinant of how much of its income Illinois taxes (except that the Department of Revenue may allow a firm to use other factors that fairly represent the market for its goods, services, or other forms of business income). Administered by Department of Revenue. (35 ILCS 5/101 ff.)

Rate and base: 7% of the tax base, which is the taxpayer's federal taxable income with several modifications.

The amount of tax that would otherwise be due is reduced by credits of:

- 1. 0.5% of amounts invested in qualified property in an enterprise zone (may be carried forward up to 5 years).
- 2. 0.5% of amounts invested in a qualified property by a High Impact Business, as defined.
- 3. 20% of direct payroll costs for cooperative Tech-Prep vocational programs for students in high school—including services rendered by a Tech-Prep student or instructor that would otherwise be subject to withholding and are not claimed by another taxpayer.
- 4. 5% of expenses to operate a day-care facility for employees' dependents at a factory (may be carried forward for 2 years).
- 5. A credit negotiated between the taxpayer and the Department of Commerce and Economic Opportunity (DCEO), based on the economic growth potential of a business project that provides capital improvements and new jobs, under the Economic Development for a Growing Economy (EDGE) Tax Credit Act. Credit for a project authorized under the Corporate Headquarters Relocation Act cannot be used more than 15 years. A firm with up to 100 employees can qualify if it plans a project involving hiring of a specified number of new Illinois employees, even with no capital investment. Firms that locate or expand at location-efficient sites (as approved by DCEO) or that create jobs in labor-surplus areas may get up to 10% more than the maximum credit for which they are eligible under the EDGE Tax Credit Act, or other adjustments to the credit amount as approved by DCEO. No new credits may be awarded after June 30, 2022. A New Construction EDGE Agreement is to be negotiated between the taxpayer and DCEO, but may not exceed 50% of the income tax withheld from construction employees on an eligible project (75% if the project is in an underserved area). The recipient must make a capital investment of at least \$10 million.
- 6. 50% of amounts donated to an affordable housing project authorized under the Illinois Housing Development Act. This credit is to end after 2021.
- 7. 5% of qualified wages paid to Illinois residents who are qualified ex-offenders. The total credit may not exceed \$1,500 per ex-offender.
- 8. Amounts equal to 30% of an employer's Illinois production spending in the tax year for a motion picture or television production approved by DCEO (including animated productions) plus 15% of Illinois labor expenditures employing residents of areas of high poverty or high unemployment in a production (may be carried forward 5 years; the credit is to continue through 2026).
- 9. A credit for an investment in low-income community businesses, approved by DCEO, by an entity certified by the U.S. Treasury Department as a community development entity. There is no credit in the first 2 years after an investment is made. The credit is equal to 7% of the purchase price in the third year, and 8% of the purchase price in each of the next 4 years. No more than \$20 million

in total credits may be awarded per year, and no credits may be approved after fiscal year 2021. (This credit may be taken against insurance or corporate franchise taxes as an alternative to taking it against income tax.)

- 10. Amounts equal to 25% of contributions to a College Savings Pool or Illinois Prepaid Tuition Trust Fund account that match contributions made by an employee (not to exceed \$500 per contributing employee per tax year). The credit applies through 2020, and may be carried forward 5 years.
- 11. For 2018 through 2021, 25% of qualified costs to restore and preserve a qualified historic structure in a River Edge Redevelopment Zone, if those costs are at least \$5,000 and exceed the adjusted basis of the structure on the first day of rehabilitation. (This credit has been available since 2012, but the qualifications for it were slightly different before 2018.)
- 12. Through 2021, amounts equal to 20% of an employer's Illinois labor expenditures in the tax year for a live stage production approved by DCEO; 20% of Illinois production spending; and 15% of Illinois labor expenditures employing residents in areas of high poverty or high unemployment. Credits may be carried forward 5 years. No more than \$2 million may be awarded in a fiscal year.
- 13. Through 2022, an amount equal to the lesser of (a) hospital property taxes paid during the year by a for-profit hospital or (b) the cost of free or discounted services provided during the year by that hospital. Credits may be carried forward 5 years.
- 14. Through tax year 2026, 6.5% of qualifying expenditures for research and development activities.
- 15. For 2011 through 2021, 25% of an investment of \$10,000 to \$2 million in a small, early-stage technology company certified as eligible by DCEO. The investment must be in place at least 3 years. No more than \$10 million in credits may be used per year; credits may be carried forward 5 years.
- 16. Through 2022, 75% of the amount of a gift to an organization that makes private school scholarships, up to an annual credit of \$1 million per taxpayer. Up to \$75 million in credits may be given annually. The credit may be carried forward 5 years.
- 17. For tax years 2019 through 2023, 25% of qualified costs to rehabilitate a historic structure that (1) are at least \$5,000 or (2) exceed the structure's adjusted basis before rehabilitation, with Department of Natural Resources approval. Credits cannot exceed \$3 million per project, and may not total more than \$15 million per year.
- 18. Beginning in 2021, 50% of income tax withheld from a High Impact Business's construction employees during a qualified construction project (75% if the project is in an underserved area).
- Beginning in 2021, 50% of income tax withheld from construction employees of a business in an Enterprise Zone during a qualified construction project (75% if the project is in an underserved area). The business must make a capital investment of at least \$10 million.
- 20. Beginning in 2021, 50% of income tax withheld from construction employees working on a project in a River Edge Redevelopment Zone that is built or improved in the course of completing a qualified rehabilitation plan (75% if the project is in an underserved area).
- 21. 20% of wages paid for construction of a new data center in an area of high poverty or unemployment. The data center must be certified by DCEO to receive the credit.
- 22. Through 2025, up to \$3,500 in qualified education expenses paid by an employer for an apprentice (plus another \$1,500 if the apprentice lives in, or the employer is located in, an underserved area). Total credits are limited to \$5 million per year.

A business with up to 50 full-time workers may take a credit against employee income tax withholding equal to a percentage of the increased wages paid to employees due to increases in the state minimum wage from \$8.25 to \$15 per hour over 5 years. That percentage is 25% for reporting periods in tax year 2020, and will drop by 4 percentage points each year through 2025. Eligible employers may take a 5%

credit in 2026; employers with up to 5 employees may take it through 2027. For an employer to be eligible for the credit, the average wage per employee among employees earning less than \$55,000 during the reporting period must be greater than in the same reporting period in the preceding year.

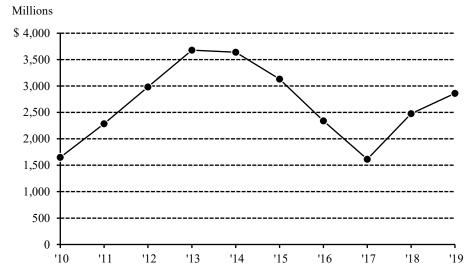
Registered medical cannabis cultivation centers and medical cannabis dispensaries must pay a surcharge on income from the sale or exchange of capital assets, depreciable business property, real property used in their trade or business, and some intangible assets, equal to the amount of federal income tax liability for the year attributable to those sales or exchanges.

History: The corporate income tax was enacted in 1969 at a 4% rate. The rate was temporarily increased to 4.8% from January 1, 1983 to June 30, 1984; it reverted to 4% on July 1, 1984; it rose again to 4.8% on July 1, 1989. It was scheduled to fall to 4.4% later; but on July 1, 1993 the 4.8% rate became permanent. It was increased to 7% effective January 1, 2011. The rate dropped as scheduled to 5.25% on January 1, 2015, and was scheduled to drop further to 4.8% on January 1, 2025. A 2017 law raised the rate from 5.25% to 7% on July 1, 2017. It is not scheduled to change again. Under the Illinois Constitution, the corporate income tax rate cannot exceed the individual rate by a ratio of more than 8 to 5. Voters in November 2020 will consider a proposed constitutional amendment to remove the requirement that state income tax rate will rise from 7% to 7.99%.

In 2003, Illinois "decoupled" from the federal "bonus depreciation" (30% of the cost of some capital assets bought between September 10, 2001 and September 11, 2004). Illinois taxpayers must add back the 30% federal bonus depreciation on their Illinois returns, but can deduct the bonus depreciation amount over the following years. A 2004 act expanded the definition of "business income" (for all taxpayers receiving such income) to include all income that may be treated as apportionable business income under the U.S. Constitution, net of allowable deductions. A tax amnesty in fiscal year 2004 allowed taxpayers to pay outstanding tax liabilities without penalty or interest; collections totaled \$271,613,123. A fiscal year 2011 amnesty brought in \$302,218,072. The net loss carryover deduction was suspended in 2011; it was limited to \$100,000 per taxpayer (except a subchapter S corporation) in 2012 and 2013.

State revenue collected

Fiscal year	Receipts (millions)	Change	Fiscal year	Receipts (millions)	Change
2010	\$1,648.9	-20.4%	2015	\$3,131.7	-14.0%
2011	2,285.6	38.6	2016	2,339.1	-25.3
2012	2,983.0	30.5	2017	1,614.4	-31.0
2013	3,679.2	23.3	2018	2,477.2	53.4
2014	3,640.0	-1.1	2019	2,862.8	15.6



Distribution:

- 1. 15.5% of gross receipts were to be deposited in the Income Tax Refund Fund in FY 2019. The Department of Revenue adjusts this percentage annually under a statutory formula in years for which it is not set by law. The percentage is 14.25% for FY 2020. Any surplus in the Refund Fund at the end of a fiscal year goes to the General Revenue Fund.
- 2. Of the remainder:
 - (a) 6.85% (10% of the ratio of the 4.8% corporate income tax rate before 2011 to the 7% rate after June 30, 2017), plus 6.06% of individual income tax proceeds, to the Local Government Distributive Fund. For fiscal year 2018, the deposit was reduced 10% to offset two extra payments local governments are to receive for that year due to a change in how the funds are deposited (directly into the Local Government Distributive Fund, rather than being transferred there from the GRF). Deposits are reduced 5% in FYs 2019 and FY 2020 only.
 - (b) 7.3% to the Education Assistance Fund.
 - (c) 5% of corporate income tax cash receipts collected during the previous fiscal year by the Illinois Department of Revenue's Audit Bureau (net of amounts deposited into the Income Tax Refund Fund) to the Tax Compliance and Administration Fund, to fund additional auditors and compliance personnel for the Department.
 - (d) The remainder to the General Revenue Fund.

Other taxes on corporate income

Federal: The federal corporate income tax is a flat 21%.

Local: No local tax is authorized by statute. The Illinois Constitution prohibits even home-rule units from imposing income taxes without statutory authorization.

Comparison of states' taxes

Illinois is among 30 states that tax corporate income at flat rates. Their rates for 2020 are:

State	Rate	State	Rate
Pennsylvania	9.99%	West Virginia ⁴	6.5 %
Minnesota	9.8	Michigan ⁵	6.0
New Jersey ¹	9.0	Oklahoma	6.0
California	8.84	Virginia	6.0
Delaware	8.7	Georgia	5.75
Maryland	8.25	Indiana ⁶	5.5
Wisconsin ²	7.9	Kentucky	5.0
Nebraska ¹	7.81	South Carolina	5.0
New Hampshire ³	7.7	Arizona	4.9
Illinois	7.0	Utah	4.66
Rhode Island	7.0	Colorado ¹	$\begin{array}{c} 4.63^{7} \\ 4.458 \\ 4.0 \\ 4.0 \\ 2.5 \end{array}$
Idaho ¹	6.925	Florida	
Montana ¹	6.75	Kansas ⁸	
Alabama ¹	6.5	Missouri	
Tennessee	6.5	North Carolina	

Notes

1. Small businesses (generally meaning those with annual net incomes up to \$100,000) pay lower rates.

2. Plus an "economic development surcharge" on businesses with gross receipts of at least \$4 million. The surcharge ranges from \$25 to \$9,800 based on gross tax liability.

3. Plus 0.6% of total compensation, interest, and dividends paid, if that total (or gross income) exceeds specified amounts.

4. West Virginia's rate will stay at 6.5% only if state reserves are sufficient.

5. Levied only on "C" corporations (those that are not subchapter S corporations), and on taxpayers taxed federally as corporations.

6. Indiana's rate is scheduled to drop to 5.25% on July 1, 2020.

7. Colorado's rate is reduced to 4.5% for tax year 2019 only.

8. Plus a surtax of 3% on taxable incomes over \$50,000.

Eleven states tax corporate income at graduated rates, ranging from 0% (on income under \$25,000 in Alaska) to 12%. Five other states—Nevada, South Dakota, Texas, Washington, and Wyoming—do not tax corporate income. (Texas and Washington have gross receipts taxes; but their rates are not entirely comparable to corporate income tax rates in other states. Nevada has a "modified business tax" on quarterly wages paid over \$50,000, and a "commerce tax" on Nevada gross revenue over \$4 million annually.) Massachusetts imposes a tax at the greater of (a) \$2.60 per \$1,000 in value of taxable tangible property plus 8% of income, or (b) \$456. New York's rate is the highest of the following three amounts: 6.5% of all business income allocated to New York; 0.025% of allocated capital (declining in stages to zero in 2021); or a fixed amount ranging from \$25 to \$200,000 based on New York receipts. Connecticut's rate is the highest of the following: 7.5% of net income; 0.31¢ per \$1 of capital holding; or \$250. It also has a 10% surcharge (down from 20% in previous years) on the tax owed in 2018 on companies with at least \$100 million in gross income and tax liability over \$250. Ohio imposes a Commercial Activity Tax at a flat rate based on gross receipts, plus 0.26% of gross receipts over \$1 million (along with a litter tax).

Illinois' corporate income tax rate is sometimes listed as 9.5%. That number includes the 2.5% Personal Property Tax Replacement Income Tax collected for local governments, described starting on page 83.

Income Tax (Individual)

This tax is imposed on the taxable income of individuals, trusts, and estates. A \$2,275 personal exemption applied to each taxpayer, spouse, or dependent in 2019. The amount is adjusted annually for inflation. An additional exemption of \$1,000 applies to any taxpayer or spouse who is at least 65 or blind (\$2,000 if both). Taxpayers with adjusted gross incomes over \$250,000 (\$500,000 for spouses filing jointly) are not eligible for those exemptions. Administered by Department of Revenue. (35 ILCS 5/101 ff.)

Rate and base: 4.95% on the taxpayer's base income, defined as federal adjusted gross income with the modifications below.

The following items are **added** to adjusted gross income:

- 1. Any interest, dividends, and capital gains that were excluded from federal adjusted gross income.
- 2. Distributive shares of additions from partnerships, estates, and trusts.
- 3. Any previously deducted property taxes if later refunded.
- 4. Any money withdrawn from a medical care savings account, plus interest on the account earned in the year of withdrawal, that was not included in adjusted gross income.
- 5. Distributions from tuition programs other than (a) the College Savings Pool, (b) the Illinois Prepaid Tuition Trust Fund, or (c) tuition programs that comply with the College Savings Plans Network's disclosure principles and that inform in-state residents of in-state tuition programs.
- 6. Transfers from a state-administered tuition program to an out-of-state program that were deducted from adjusted gross income.
- 7. The contribution component of any nonqualified withdrawal or refund from a tuition savings program or ABLE (Achieving a Better Life Experience) program (authorizing savings accounts to be used for persons with disabilities) that was previously deducted from adjusted gross income.
- 8. Any credit taken for matching contributions to an employee's College Savings Pool or Illinois Prepaid Tuition Trust Fund account.
- 9. Distributions from an out-of-state ABLE account that were previously deducted from adjusted gross income.
- 10. The contribution component of a transfer from a state-administered tuition program or ABLE program to an out-of-state ABLE program that was previously deducted from adjusted gross income.

The following items are **subtracted** from adjusted gross income:

- 1. Interest received on Treasury bonds and notes.
- 2. For property acquired before August 1, 1969 (when the Illinois income tax took effect) but sold after that date, appreciation in the property before that date.
- 3. Benefits from employee benefit and retirement plans, to the extent such plans are included in federal adjusted gross income.
- 4. Military and National Guard pay from any state, and compensation to a government employee who was a prisoner of war.
- 5. State income tax refunds.
- 6. Distributive shares of subtractions from partnerships, estates, and trusts.
- 7. Dividends paid by corporations doing substantially all their business in a River Edge Redevelopment Zone, or by High Impact Businesses conducting business in a foreign trade zone.
- 8. Recoveries from bad debts, prior taxes, and delinquency accounts.

- 9. Any amortizable bond premium disallowed as a federal deduction, and any expenses and interest costs incurred in earning federally tax-exempt income and disallowed as a federal deduction.
- 10. Any contribution made to a job training project established under the Real Property Tax Increment Allocation Redevelopment Act.
- 11. Other income exempted by the Illinois Constitution or federal law.
- 12. Social Security and railroad retirement benefits.
- 13. Interest from Puerto Rican bonds, some kinds of Illinois bonds, and Illinois college savings bonds.
- 14. Payment of life, endowment, or annuity benefits to the taxpayer as an advance indemnity for a terminal illness.
- 15. Any federal or state bonus paid to veterans of the 1991 war in the Persian Gulf area.
- 16. Any amount included in a taxpayer's federal adjusted gross income as a result of the taxpayer's conversion of a traditional IRA to a Roth IRA.
- 17. Up to \$10,000 per tax year contributed to a College Savings Pool account or the Illinois Prepaid Tuition Trust Fund, if included in federal adjusted gross income. Contributions made by an employer on behalf of an employee, or matching contributions made by an employee, must be treated as made by the employee.
- 18. Any amount received by a driver in a ridesharing arrangement using a motor vehicle.
- 19. Any amount awarded to a taxpayer by the Court of Claims for time unjustly served in state prison.
- 20. To the extent they are exempt from federal income taxation, assets and income of ABLE (Achieving a Better Life Experience) accounts, and accrued earnings on investments in such accounts if disbursed on behalf of a designated beneficiary and used for qualified expenses.
- 21. From 2018 through 2022, up to \$10,000 contributed to a qualified ABLE account (not including amounts that are excluded from federal gross income).

The amount of tax otherwise due is reduced by credits of:

- 1. 0.5% of amounts invested in qualified property in an enterprise zone (can be carried forward for 5 years).
- 2. 0.5% of amounts invested in qualified property by a High Impact Business.
- 3. 5% of property taxes paid on the taxpayer's principal residence. Taxpayers with adjusted gross incomes over \$250,000 (\$500,000 for spouses filing jointly) are ineligible.
- 4. 25% of qualified educational expenses (tuition, book fees, and lab fees) exceeding \$250 per student at any public or private elementary or secondary school. The maximum credit is \$750 per family. Families with adjusted gross incomes over \$250,000 (\$500,000 for spouses filing jointly) are ineligible.
- 5. 14% of the amount of the federal earned income tax credit in tax year 2017, and 18% after that.
- 6. 50% of donations to an affordable housing project authorized under the Illinois Housing Development Act. This credit lasts through 2021.
- 7. The amount of pass-through tax paid on behalf of a nonresident member of a partnership, corporation, or some kinds of insurance businesses, or of resident members of a partnership or corporation as allowed by the Department of Revenue.
- 8. Through 2020, amounts equal to 25% of contributions to a College Savings Pool or Illinois Prepaid Tuition Trust Fund account that match contributions made by an employee (not to exceed \$500 per contributing employee per tax year). The credit may be carried forward 5 years.
- 9. For 2018 through 2021, 25% of qualified costs to restore and preserve a qualified historic structure in a River Edge Redevelopment Zone, if those costs are at least \$5,000 and exceed the adjusted basis of the structure on the first day of rehabilitation. (This credit has been available since 2012, but the qualifications for it were slightly different before 2018.)

- 10. Up to \$250 of instructional materials for a classroom if bought by a teacher, counselor, or principal.
- 11. Through 2022, 75% of the amount of a gift to an organization that offers private school scholarships, up to an annual credit of \$1 million per taxpayer. A statewide total of up to \$75 million in credits may be allowed annually. The credit may be carried forward 5 years.
- 12. The amount of a taxpayer's federal adoption tax credit, up to \$2,000 (\$5,000 for a child who was at least 1 year old and lived in Illinois when the adoption expenses were incurred).
- 13. For tax years 2019 through 2023, 25% of qualified costs to rehabilitate a historic structure that (1) are at least \$5,000 or (2) exceed the structure's adjusted basis before rehabilitation, with Department of Natural Resources approval. Credits cannot exceed \$3 million per project, or total more than \$15 million per year.

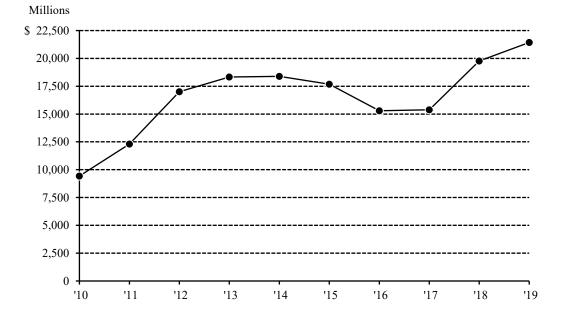
History: The individual income tax was enacted in 1969 at a rate of 2.5%. The rate was temporarily raised to 3% from January 1, 1983 to June 30, 1984; it reverted to 2.5% on July 1, 1984; and it rose again to 3% on July 1, 1989. It was scheduled to fall to 2.75% later; but on July 1, 1993 the 3% rate became fixed. The rate was increased to 5% effective January 1, 2011. It dropped as scheduled to 3.75% on January 1, 2015, and was scheduled to drop to 3.25% on January 1, 2025. A 2017 law raised the rate from 3.75% to 4.95% on July 1, 2017. It is not scheduled to change again. Voters in November 2020 will consider a proposed constitutional amendment to remove the requirement that state income taxation be non-graduated. If it is approved, graduated individual income tax rates will replace the current flat tax.

The personal exemption was raised from \$2,000 to \$2,050 for tax year 2012, and was indexed for inflation during the 4 years after that. In 2017 that law sunset and the exemption reverted to \$2,000. A 2018 law reinstated the basic exemption at \$2,050 plus inflation since 2011; the exemption is scheduled to drop to \$1,000 after tax year 2023. Another 2012 law increased the state earned income tax credit from 5% to 7.5% of the federal credit in 2012 and 10% of the federal credit starting in 2013. A 2017 law increased it again, to 14% of the federal credit in 2017 and 18% afterward. That law also increased from \$500 to \$750 the maximum education expense credit; added means testing for the credit, the property tax credit, and the personal exemptions; and added a credit for instructional materials bought by school personnel for classroom use.

A tax amnesty program in fiscal year 2004 allowed taxpayers to pay outstanding tax liabilities without penalty or interest; collections totaled \$40,156,054. A fiscal year 2011 amnesty collected \$40,869,220.

Fiscal year	Receipts (millions)	Change	Fiscal year	Receipts (millions)	Change
2010	\$ 9,429.8	-7.7%	2015	\$17,682.0	-3.8%
2011	12,301.8	30.5	2016	15,300.9	-13.5
2012	16,999.8	38.2	2017	15,384.9	0.5
2013	18,323.8	7.8	2018	19,762.4	28.5
2014	18,387.7	0.3	2019	21,428.7	8.4

State revenue collected



Distribution:

- 1. 9.7% of gross receipts were deposited into the Income Tax Refund Fund for FY 2019. The Department of Revenue adjusts this percentage annually under a statutory formula in years when it is not set by law. The percentage is 9.5% for FY 2020. Any surplus in the Refund Fund at the end of the fiscal year goes to the General Revenue Fund.
- 2. Of the remainder:
 - (a) 6.06% (10% of the ratio of the 3% individual income tax rate before 2011 to the 4.95% rate after June 30, 2017), plus 6.85% of corporate income tax proceeds, to the Local Government Distributive Fund. For fiscal year 2018, the deposit was reduced 10% to offset two extra payments local governments are to receive that year due to a change in how the funds are deposited (directly into the Local Government Distributive Fund, instead of being transferred there from the GRF). Deposits are reduced 5% in FYs 2019 and 2020 only.
 - (b) 7.3% to the Education Assistance Fund.
 - (c) 5% of individual income tax cash receipts collected during the previous fiscal year by the Illinois Department of Revenue's Audit Bureau (net of amounts deposited into the Income Tax Refund Fund) to the Tax Compliance and Administration Fund, to fund additional auditors and compliance personnel at the Department.
 - (d) From February 1, 2015 through January 31, 2025, $\frac{1}{30}$ (3.3%) goes to the Fund for the Advancement of Education.

- (e) From February 1, 2015 through January 31, 2025, $\frac{1}{30}$ (3.3%) goes to the Commitment to Human Services Fund.
- (f) The remainder to the General Revenue Fund.

Other taxes on personal income

Federal: The federal income tax has 7 brackets for individual taxpayers, with marginal rates of 10%, 12%, 22%, 24%, 32%, 35%, and 37%.

Local: No local tax is authorized by statute. The Illinois Constitution prohibits even home-rule units from imposing income taxes without statutory authorization.

Comparison of states' taxes

Individual income taxes are levied at graduated rates in in 32 states. Their rates range from 0.33% to 13.3%, in 3 to 12 brackets. Illinois is among the 11 states that impose individual income taxes at flat rates. The remaining seven states have no individual income tax: Alaska, Florida, Nevada, South Dakota, Texas, Washington, and Wyoming.

The 11 states with flat rates are:

State	Rate(s)	Base
Massachusetts	12.0 %	Net short-term capital gains
	5.0	Interest and dividend income
	5.0	Wages, salaries, pensions, and long-term capital gains
North Carolina	5.25	Taxable income (as described in statute)
Kentucky	5.0	Net income (as described in statute)
New Hampshire	5.0	Interest and dividend income
Illinois	4.95	Adjusted gross income
Utah	4.66	Taxable income (as described in statute)
Colorado	4.63*	Federal taxable income under Internal Revenue Code §63
Michigan	4.25	Taxable income (as described in statute)
Indiana	3.23	Adjusted gross income
Pennsylvania	3.07	Specified classes of income
Tennessee†	1.0	Stock dividends; interest on nonfederal bonds and other obligations

* Colorado's rate is reduced to 4.5% for tax year 2019 only.

[†] Tennessee's tax is scheduled to end after 2020.

Insurance Taxes and Fees

The state imposes a number of taxes and fees on insurance companies. Foreign companies (those not incorporated in Illinois) pay a privilege tax. All companies writing fire or fire-related policies, including domestic companies, pay a fire marshal's tax. Insurance brokers writing nonstandard policies (such as coverage for amusement parks) of companies not licensed to do business in Illinois pay a surplus line producer's tax. "Industrial insureds" that buy insurance from unauthorized insurers also pay the surplus line producer's tax and the fire marshal's tax. Administered by Department of Insurance. (215 ILCS 5/408 to 5/416 and 5/445; 425 ILCS 25/12)

Various fees are also imposed on the activities of insurance companies. The fee collecting the most revenue is based on amounts of life insurance that domestic companies have in force in the state.

Rate and base:

- 1. Privilege tax on insurers and HMOs:
 - (a) 0.4% of net taxable written premiums for accident and health insurance.
 - (b) 0.5% of net taxable written premiums for all other types of insurance.
- 2. Fire marshal's tax: 1% of premiums on fire or fire-related insurance policies.
- 3. Surplus line producer's tax: 3.5% of gross insurance premiums from policies issued in Illinois. "Industrial insureds" (businesses meeting minimum requirements for size or annual revenues) that buy insurance from insurers not authorized to do business in Illinois pay 0.5% of gross premiums, plus the fire marshal's tax.
- 4. Workers' Compensation Commission Operations Fund Surcharge: 1.01% of direct written premiums for workers' compensation liability insurance.
- 5. Numerous other fees on particular types of insurance activities.

History: A 2% privilege tax on foreign companies was enacted in 1853, and retained when the state's insurance laws were consolidated into an Illinois Insurance Code in 1937. That tax was held unconstitutional by the Illinois Supreme Court in 1997. A new privilege tax, on all insurance companies, was enacted in 1998.

The fire marshal's tax was enacted in 1909 at a rate of 0.5% of all fire and fire-related insurance premiums paid in Illinois. The rate dropped to 0.25% in 1931, reverted to 0.5% in 1941, and doubled to 1% in 1979.

The surplus line producer's tax was enacted in 1937 at the rate of 2% of gross insurance premiums on surplus line policies in Illinois. It rose to 3% in 1963. A 2003 law increased the rate to 3.5%.

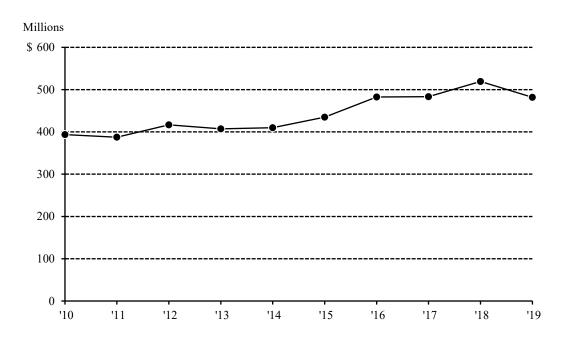
A life insurance policy fee on domestic companies of 3¢ per \$1,000 of direct life insurance policies in force was enacted in 1979, but abolished in 1998.

The Illinois Workers' Compensation Commission Operations Fund Surcharge was enacted in 2003 at a rate of 1.5% of direct written premiums for employers' liabilities under the Workers' Compensation Act (820 ILCS 305/1 ff.) or Workers' Occupational Diseases Act (820 ILCS 310/1 ff.). The surcharge was reduced to 1.01% in 2004. It is imposed on every company licensed or authorized by the Department of Insurance.

Beginning in 2015, "industrial insureds" (businesses meeting minimum requirements for size or annual revenues) that buy insurance from insurers not authorized to do business in Illinois are required to pay a tax equal to the surplus line producer's tax and the fire marshal's tax. In 2018 the tax rate for industrial insureds was reduced from the 3.5% surplus line producer tax rate to 0.5%.

State revenue collected

Fiscal year	Receipts (millions)	Change	Fiscal year	Receipts (millions)	Change
2010	\$393.5	-2.6%	2015	\$434.8	6.1%
2011	387.4	-1.5	2016	482.7	11.0
2012	416.5	7.5	2017	483.3	0.1
2013	407.1	-2.3	2018	519.3	7.4
2014	409.8	0.7	2019	482.0	-7.2



Distribution:

- 1. Insurance taxes and fees to the General Revenue Fund.
- 2. Insurance fees imposed under 215 ILCS 5/408, and up to 2% of the surcharge on workers' compensation premiums, to the Insurance Financial Regulation Fund.
- 3. Fire marshal's tax to the Fire Prevention Fund.
- 4. Fees collected from companies writing workers' compensation and employers' liability insurance policies to the Insurance Producers' Administration Fund.
- 5. A percentage (set annually by the Department of Insurance) of privilege tax and retaliatory tax revenue to the Insurance Premium Tax Refund Fund.
- 6. Illinois Workers' Compensation Commission Operations Fund Surcharge to Illinois Workers' Compensation Commission Operations Fund.

Other taxes on insurance companies

Federal: Foreign insurance companies pay taxes at these rates:

- 1. 4% of premiums on casualty insurance and indemnity bonds.
- 2. 1% of premiums on life insurance, sickness and accident policies, and annuity contracts.
- 3. 1% of premiums on reinsurance under policies listed above.

Local: Each municipality having a fire department, or fire protection district, can levy a tax of up to 2% of gross premiums on fire insurance policies that are issued, on property within its boundaries, by insurance companies incorporated outside Illinois. Proceeds go to the fire protection district, or to the fire department's foreign fire insurance board, for "the maintenance, use, and benefit of the fire department." (65 ILCS 5/11-10-1 ff.)

Other taxes by non-home-rule units are prohibited by statute. Home-rule taxation likely is prohibited by the Illinois Constitution, Art. 7, subsec. 6(e) as a tax on occupations.

Other states' taxes

All other states impose a variety of privilege taxes and fees on insurers. Sixteen states have rates under 2%; 26 have rates between 2% and 3%; and four have rates over 3%. Kentucky taxes non-life mutual companies at 2% of premiums; most other insurers must collect and pay a surcharge of \$1.80 per \$100 of premiums or other charges. Louisiana imposes a \$140 minimum tax if a company's total annual premiums are \$7,000 or less, and adds \$225 per \$10,000 of premiums over \$7,000. Oregon phased out its insurance taxes, but included insurance companies in its corporate excise tax.

Insurance tax rates are complicated by "retaliatory" taxes that nearly every state has. These impose higher rates on insurers from any state that taxes out-of-state insurers at a higher rate than its own insurers.

Some HMO and managed-care organization taxes are described as health-care assessments beginning on page 41.

Liquor Taxes and Fees

A tax is imposed on the privilege of making or distributing alcoholic beverages in Illinois, based on beverage type and volume. The Illinois Liquor Control Commission also imposes a variety of annual fees on each maker, distributor, and retail seller. Administered by Department of Revenue. (235 ILCS 5/8-1 ff.)

Rate and base (per gallon): 23.1¢ on beer and cider with 0.5% to 7% alcohol; \$1.39 on wine (excluding cider with up to 7% alcohol); and \$8.55 on distilled liquor. Annual Liquor Control Commission fees are \$750 for retail sellers and \$350 to \$5,000 on some manufacturers.

	Rate per gallon					
Year	Beer and cider	Wine up to 14% alcohol	Wine over 14% alcohol	Distilled liquor		
1934	2 ¢	\$0.10	\$0.25	\$0.50		
1941	4	0.15	0.40	1.00		
1959	6	0.23	0.60	1.52		
1969	7	0.23	0.60	2.00		
1999	18.5	0.73	0.73	4.50		
2009	23.1	1.39	1.39	8.55		

History: The present liquor tax was enacted in 1934. Rates since then are shown below.

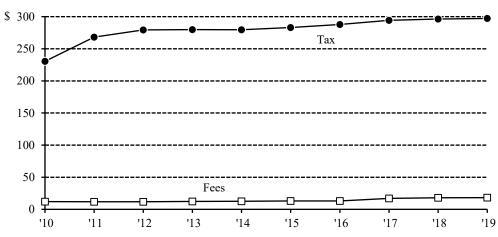
A tax amnesty program in fiscal year 2004 allowed taxpayers to pay outstanding tax liabilities without penalty or interest. Collections totaled \$16,669. An amnesty program in fiscal year 2011 brought in \$65,821. Annual fees were increased for most license classes beginning August 26, 2016.

	Ta.	xes	Licer	ise fees
Fiscal year	Receipts (millions)	Change	Receipts (millions)	Change
2010	\$230.4	46.2%	\$12.0	2.4%
2011	268.2	16.4	11.9	-0.6
2012*	279.3	4.1	11.8	-0.7
2013	279.9	0.2	12.3	4.0
2014	279.6	-0.1	12.6	2.6
2015	283.2	1.3	13.1	4.0
2016	287.9	1.7	13.1	0.0
2017	294.3	2.2	17.0	29.8
2018	296.2	0.6	18.1	6.5
2019	297.2	0.3	18.2	0.6

State revenue collected

* Although tax rates were increased in 2009, funds were held in a protest fund until they were transferred to the Capital Projects Fund in July 2011. They are shown above for the year in which they were collected.





Collections by beverage type

The Department of Revenue, in reporting liquor tax revenue to the Comptroller, lists only total revenue, not classified by type of beverage. The estimates below show collections (in millions of dollars) by beverage class, based on sales data from the Department of Revenue. (Starting in fiscal year 2010, the data include revenue from sales of liquor on airlines, which are reported separately from other sales. Sales by direct wine shippers are also reported separately, but in categories slightly different from those for sales by other sources. Starting in fiscal year 2012, they are included in the "over 14% but less than 20%" category.)

Beer		Liquor 20% or more alcohol	
Amount	Change	Amount	Change
\$60.3	17 10/2	\$142.5	67.8%
			11.9
	-4.1		4.6
60.7	-3.3	172.3	3.4
61.5	1.4	170.5	-1.1
60.6	-1.5	173.3	1.6
61.7	1.8	177.2	2.3
59.2	-4.1	180.7	2.0
58.6	-1.0	184.1	1.9
57.5	-1.9	189.5	2.9
	Amount \$60.3 65.4 62.7 60.7 61.5 60.6 61.7 59.2 58.6	Amount Change \$60.3 17.1% 65.4 8.5 62.7 -4.1 60.7 -3.3 61.5 1.4 60.6 -1.5 61.7 1.8 59.2 -4.1 58.6 -1.0	AmountChangeAmount $\$60.3$ 17.1% $\$142.5$ 65.4 8.5 159.4 62.7 -4.1 166.7 60.7 -3.3 172.3 61.5 1.4 170.5 60.6 -1.5 173.3 61.7 1.8 177.2 59.2 -4.1 180.7 58.6 -1.0 184.1

Fiscal		or liquor % alcohol	Wine or liquor over 14% <u>but less than 20% alcohol</u>		
year	Amount	Change	Amount	Change	
2010	\$36.3	74.5%	\$3.3	83.3%	
2011	43.0	18.5	3.9	18.2	
2012	44.4	3.3	4.5	15.3	
2013	43.7	-1.7	5.0	10.4	
2014	43.6	-0.1	4.8	-3.3	
2015	44.2	1.4	5.2	8.3	
2016	45.0	1.8	5.5	5.8	
2017	44.5	-1.1	5.7	3.6	
2018	46.1	3.6	6.0	5.3	
2019	45.7	-0.9	6.4	6.7	

Distribution:

- 1. Liquor tax revenue to the General Revenue Fund, except that revenue from the 2009 rate increases goes to the Capital Projects Fund.
- 2. Retailer's license fee:

(a) \$375 to the Dram Shop Fund.

(b) \$375 to the General Revenue Fund.

3. All other license fees to the Dram Shop Fund.

Other taxes on alcoholic beverages

Federal: The federal tax on distilled liquor is based on the number of "proof gallons" sold. A proof gallon is a gallon of liquor containing 50% alcohol (equivalent in alcohol content to ¹/₂ gallon of pure alcohol). The rate has been \$13.50 per proof gallon since 1991. The rate is based on the alcohol content of a beverage. For example, an 80-proof beverage (40% alcohol) is taxed at \$10.80 per gallon of beverage (\$13.50 x 80% = \$10.80); 100-proof at \$13.50; and 120-proof at \$16.20.

Beve	rage class	Tax per gallon
Beer		\$ 0.58
Wines	Up to 14% alcohol 14% to 21% alcohol 21% to 24% alcohol Artificially carbonated Sparkling	1.07 1.57 3.15 3.30 3.40
	Hard cider	0.226
Distilled li	quor (per 100-proof gallon)	13.50

(From 2018 through 2020, lower rates apply in some cases to small quantities.)

Local: Municipalities and counties collect liquor fees. Home-rule units can impose taxes. Cook County's tax rates per gallon are: 9¢ on beer, 24¢ on alcoholic beverages with up to 14% alcohol, 45¢ on alcoholic beverages over 14% but less than 20% alcohol, and \$2.50 on alcoholic beverages with 20% or more alcohol. Chicago's tax rates per gallon are: 29¢ on beer, 36¢ on alcoholic liquor up to 14% alcohol, 89¢ on alcoholic liquor over 14% but less than 20% alcohol, and \$2.68 on distilled liquor or wines with 20% or more alcohol.

Comparison of states' taxes

Taxes on alcoholic beverages vary greatly among the 33 states (including Illinois) that license sellers of alcoholic beverages (rather than selling them from state-run stores). The approximate ranges of rates in the 33 states that license sellers are:

Beverage class	Rates per gallon			
Beer Wine up to 14% Wine over 14% Spirits	\$0.02 (Wyoming)0.20 (California)0.28 (Colorado)1.50 (Maryland)	to to to to	 \$ 1.29 (Tennessee) 2.50 (Alaska) 3.00 (Florida) (over 17.259%) 14.27 (Washington) 	

The other 17 states are liquor monopoly states, which sell liquor from state-run stores:

Alabama	Oregon
Idaho	Pennsylvania
Iowa	Utah
Maine	Vermont
Michigan	Virginia
Mississippi	West Virginia
Montana	Wyoming
New Hampshire	
North Carolina	
Ohio	

Lottery

The Illinois State Lottery was authorized in 1974. It gets revenues from ticket sales; agent fees; and interest on funds held. After the Lottery pays prizes, agent commissions, and administrative costs, net receipts go to the Common School Fund and Capital Projects Fund. Administered by Department of the Lottery. (20 ILCS 1605/1 ff.)

Rate and base: The lottery law initially provided that "net lottery revenue" could never be less than 40% of total revenue from lottery ticket sales. That made it difficult to finance the startup costs of a daily game. An exception authorizing net revenue to fall below 40% was enacted for fiscal years 1979 through 1981 to allow operation of a daily game. The 40% minimum was repealed in 1981.

History: Total lottery revenue and net receipts to the state were substantial in fiscal years 1975 and 1976, but by fiscal year 1979 had dropped almost 62%. Variations of the 50¢ and \$1 games were tried, but none brought in revenue at levels matching those of fiscal year 1976.

A daily online game (Pick 3) was started in 1980, bringing a significant increase in sales (about 24% higher in fiscal year 1981 than in 1976). In 1984 a second daily game (Pick 4) was added. Although several years saw flat or slightly declining sales, the overall sales trend was upward, with gross sales exceeding \$2 billion in fiscal year 2007. A third daily game (My3) was added in 2012, but was discontinued in 2014.

A weekly "Lotto" game was added in 1983. A second weekly "Lotto" game was added in 1986 but replaced with "Lotto 7" in 1987. "Lotto 7" was replaced in 1988 with a game now called "Lucky Day." The "Lotto" game returned to its twice-weekly drawing format in 1990; was expanded to five days a week in 1998; became a daily game in 2004; it currently has three drawings per week.

Current lottery games include the three twice-daily games (Pick 3, Pick 4, and "Lucky Day"); "Lotto" with three drawings per week; and about 59 instant games. What is now called "Mega Millions"—a multistate lotto game conducted with 43 other states—began in September 1996 with drawings on Tuesdays and Fridays. Powerball—a multistate lottery that Illinois joined in 2010—is conducted jointly with 43 other states and has drawings on Wednesdays and Saturdays. An occasional Millionaire Raffle, in which four prizes of \$1 million and numerous lesser prizes are awarded, began in February 2007.

A 2009 law required the Department of Revenue (now the Department of the Lottery) to contract with a private manager to manage lottery operations. The private manager was to implement a pilot program to sell lottery tickets on the Internet if the U.S. Department of Justice approved. A 2012 law allowed Powerball to be added to the pilot program. A 2016 law removed the word "pilot" in describing the program, but added that the law authorizing the sale of lottery tickets on the Internet would be repealed on July 1, 2017. That date was later delayed to July 1, 2018, and then July 1, 2019. A 2019 law extended it to July 1, 2022, and authorized the sale of draw games that are offered at retail locations.

The Department of Revenue contracted for Northstar Lottery Group to manage lottery operations starting on July 1, 2011. Then-Governor Quinn acted to terminate the contract in December 2014, but the Illinois Attorney General disapproved the termination agreement. On September 18, 2015, Governor Rauner announced an agreement under which Northstar Lottery Group would be terminated on January 1, 2017 or when the state selected a new private manager—whichever occurred first. Camelot Illinois took over on January 2, 2018.

A provision enacted in 1985, as amended, requires that net lottery revenues after administrative expenses be deposited into the Common School Fund and Capital Projects Fund, excluding the net proceeds of nine special games: (1) a "Carolyn Adams Ticket for the Cure" scratch-off game, to the Carolyn Adams Ticket for the Cure Grant Fund to fund breast cancer research and provide services to patients (20 ILCS 1605/21.5); (2) a scratch-off game to benefit Illinois Veterans, to the Illinois Veterans Assistance Fund for research or services related to veterans' post-traumatic stress disorder, homelessness, health insurance costs (limited to 20% of net revenue), disability benefits, long-term care, and veteran employment and employment training (20 ILCS 1605/21.6); (3) a "Quality of Life" scratch-off game for the Quality of Life Endowment Fund, to be appropriated to the Department of Public Health for HIV/AIDS prevention education and grants to organizations serving people at risk for HIV/AIDS; (4) a "Scratch-Out Multiple Sclerosis" scratch-off game for the Multiple Sclerosis Research Fund, for appropriation to the Illinois Department of Public Health for grants to organizations researching ways to repair damage from multiple sclerosis (20 ILCS 1605/21.7); (5) a "Go For The Gold" scratch-off game for the Special Olympics Illinois and Special Children's Charities Fund, for appropriation to the Department of Human Services for distribution to Special Olympics Illinois (75%) and Special Children's Charities (25%) (20 ILCS 1605/21.9); (6) starting in 2019, a scratch-off game for state police memorials, to the Criminal Justice Information Projects Fund for equal distribution to the Chicago Police Memorial Foundation Fund, the Police Memorial Committee Fund, and the Illinois State Police Memorial Park Fund for building memorials, holding commemorations, giving scholarships, helping police officers and their families when an officer is killed or injured on duty, and buying bulletproof vests for officers; (7) beginning July 1, 2019, a scratch-off game for the Homelessness Prevention Revenue Fund, for grants to homelessness prevention and assistance projects; (8) in 2020 only, a scratch-off game for the School STEAM Grant Program Fund, for the State Board of Education to fund school STEAM (science, technology, engineering, art, and math) grants; and (9) in 2020 only, a scratch-off game for the Alzheimer's Awareness Fund.

Transfers of net proceeds for fiscal year 2019 were as follows: Ticket for the Cure Grant Fund, \$627,695; Veterans Assistance Fund, \$1,246,632; Quality of Life Endowment Fund, \$544,849; Multiple Sclerosis Research Fund, \$454,778; and Special Olympics Illinois and Special Children's Charities Fund, \$516,648. Under the contract for a private manager to manage the lottery, monthly transfers to the Common School Fund are to equal the transfers in the same month in fiscal year 2009 as adjusted for inflation, with any remainder (except profits from dedicated lottery tickets listed above) going to the Capital Projects Fund.

Net revenues for state use, after paying prizes, advertising, and administrative expenses, did not exceed \$100 million until fiscal year 1982, when they were \$137.6 million. Net revenues reached about \$500 million in fiscal year 1985. They then declined to a low of \$501 million in fiscal year 2001, but recovered to \$555 million in fiscal year 2002, and reached a then-record high of \$670 million in fiscal year 2006. Fiscal year 2011 saw a record transfer of \$719 million. (Due to a difference between when a fiscal year 2010 transfer was authorized and when it was recorded by the Comptroller, the Lottery recorded a transfer of only \$686 million.) Transfers first exceeded \$800 million in fiscal year 2014. They fell sharply the next year, reportedly due to a change in prize payout ratios that led to unusually large payouts. They have risen steadily since then.

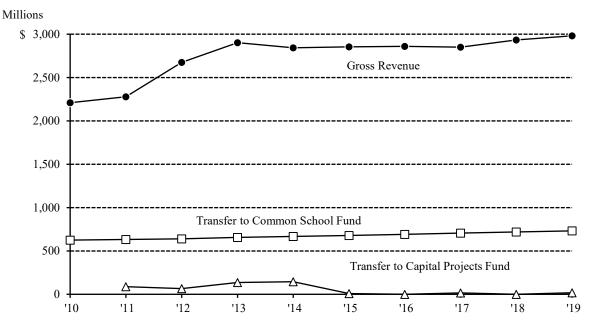
Fiscal year	Gross revenues	Transfers to Common School Fund	Change	CSF transfers as % of gross revenues	Transfers to Capital Projects Fund*	CSF + CPF total
2010	\$2,209.3	\$625.0†	0.0%	28.3%	-	-
2011	2,278.8	631.9	1.1	27.7	\$ 87.0	\$718.9
2012	2,675.8	639.9	1.3	23.9	65.2	705.1
2013	2,902.4	655.6	2.5	22.6	135.0△	790.6
2014	2,842.5	668.1	1.9	23.5	145.0△	813.1
2015	2,854.3	678.6	1.6	23.8	8.0	686.6
2016	2,859.8	691.6	1.9	24.2	0.0	691.6
2017	2,850.1	705.6	2.0	24.8	15.0	720.6
2018	2,932.9	718.8	1.9	24.5	0.0*	718.8
2019	2,981.1	731.3	1.7	24.5	18.5	749.8

State revenue collected (dollars in millions)

* Actual transfers are based on estimates. Any difference between each year's estimate and the amount actually required is transferred in the next fiscal year. Transfers initiated late in a fiscal year are sometimes not completed until the next fiscal year. This table reflects transfers in the year they were initiated. For FY 2018, there was no transfer to the Capital Projects Fund; but the amount due to be transferred in that year (\$9.4 million) has been recorded by the Lottery as a liability.

† Starting March 1, 2010, annual transfers to the Common School Fund are to equal the amount transferred in FY 2009 as adjusted for inflation. Any additional net revenue goes to the Capital Projects Fund. The State Lottery authorized a transfer of \$32.9 million to the Capital Projects Fund in FY 2010; but that transfer was not recorded by the Comptroller until FY 2011. Therefore, it is included in the FY 2011 amount in the next-to-last column, along with the \$54.1 million transfer that the State Lottery authorized in FY 2011.

△ These amounts include a penalty payment of \$21.8 million in FY 2013 and \$38.6 million in FY 2014 from Northstar, the lottery's private manager in those years, for failing to meet its net income targets.



Distribution: After March 1, 2010, to the Common School Fund an amount equal to the amount transferred in fiscal year 2009, adjusted for inflation. The remainder of net revenue to the Capital Projects

Fund. (About 64% of gross revenue goes for prizes; 6% for agents' commissions; and 5% for other operating expenses.)

Other revenue from lotteries

Federal: Lotteries authorized by state laws are exempt from federal gambling taxes.

Local: Lotteries are illegal except as authorized by Illinois law. All municipalities and counties are authorized to license raffles and charge license fees to be set by their governing bodies. Every county except Cook County must, and Cook County may, have a system for licensing nonprofit organizations to operate "poker runs." (230 ILCS 15/1 ff.)

Comparison of states' lotteries

Forty-four states operate lotteries. All with net receipts over \$200 million are listed below.

<u>Net receipts (millions)*</u>					
State	FY 2018	FY 2019	Change		
New York	\$3,372.0	\$3,474.0	3.0%		
Florida	1,758.3	1,927.1	9.6		
California	1,698.2	1,847.0	8.8		
Texas	1,450.5	1,636.6	12.8		
Georgia	1,140.0	1,210.0	6.1		
Pennsylvania	1,093.6	1,132.9	3.6		
Ohio	1,087.7	1,153.9	6.1		
Massachusetts	997.1	1,104.2	10.7		
New Jersey	1,030.0	1,060.0	2.9		
Michigan	941.2	Δ			
Illinois [†]	718.8	749.8	4.3		
Oregon	708.3	716.6	1.2		
North Carolina	670.0	709.2	5.9		
Virginia	606.2	649.7	7.0		
Maryland	575.6	593.1	3.0		
West Virginia	473.9	495.1	4.5		
South Carolina	431.0	488.1	13.2		
Tennessee	421.7	447.1	6.0		
Rhode Island	365.0	397.3	8.8		
Connecticut	345.0	370.0	7.2		
Missouri	333.4	319.4	-4.2		
Indiana	306.0	312.0	2.0		
Kentucky	262.8	272.7	3.8		
Delaware	212.0	Δ			
Arizona	211.9	230.4	8.7		

Notes

* These figures are from states' lottery annual reports or news releases, and from state officials.

- [†] Figures for Illinois include only receipts going to the Common School Fund and Capital Projects Fund—not receipts from the nine kinds of special tickets, which are dedicated to special funds as described above.
- Δ Michigan's and Delaware's FY 2019 net receipts were not available at publication time.

Motor Fuel Taxes

The motor fuel tax is imposed on the privilege of operating motor vehicles or watercraft on Illinois' public highways or waterways. It is paid by distributors and suppliers, who include it in the retail price; it is also payable by anyone who makes biodiesel fuel or biodiesel blends for self-use. Compressed natural gas used as a motor fuel is taxed the same as gasoline, and liquefied natural gas and propane used as motor fuels are taxed the same as diesel fuel. Those fuels must be sold in gasoline or diesel fuel "gallon equivalents" as defined in the law. Aircraft fuels are exempt. Administered by Department of Revenue. (35 ILCS 505/1 ff.) The Department also collects a tax of 0.3¢ per gallon, and an environmental impact fee of 0.8¢ per gallon, to fund cleanup of underground storage tanks. (35 ILCS 505/2a and 415 ILCS 125/301 ff.) Finally, Illinois' sales tax applies to motor fuel; see "Sales and Use Taxes" starting on page 111.

Rates and base:

- 1. Gasoline: 38¢ per gallon (FY 2020 rate).
- 2. Special fuel (primarily diesel fuel): 45.5¢ per gallon (FY 2020 rate).
- 3. Additional levies for the Underground Storage Tank Fund on gasoline, special fuel, kerosene, and home heating oil:
 - (a) 0.3¢ per gallon tax (until 2025).
 - (b) 0.8¢ per gallon environmental impact fee (until 2025).
- 4. Additional levies for the State Aviation Program Fund on aviation fuel (unless sold at O'Hare or Midway Airports): 0.3¢ per gallon tax (until 2025).

Tax per gallon				Tax pe	er gallon
Year	Gasoline	Diesel fuel	Year	Gasoline	Diesel fuel
1927	2.0¢	2.0¢	1984	12.0¢	14.5¢
1929	3.0	3.0	1985	13.0	15.5
1951	4.0	4.0	1989	16.0	18.5
1953	5.0	5.0	1990	19.3	21.8
1967	6.0	6.0	1996	20.1	22.6
1969	7.5	7.5	2019	39.1	46.6
1983	11.0	13.5			

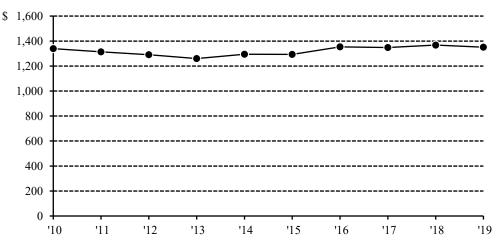
History: A motor fuel tax was enacted in 1927 at 2¢ per gallon. Rates since then are shown below.

A leaking underground storage tank tax of 0.3¢ per gallon was added in 1990, and a 0.8¢ environmental impact fee in 1996. A tax amnesty program in fiscal year 2004 allowed taxpayers to pay outstanding tax liabilities without penalty or interest; collections totaled \$1,964,758. A fiscal year 2011 amnesty program collected \$766,394. The 2019 law raising the tax rates included a provision that the taxes on gasoline and special fuels are to be increased each July 1 by an amount equal to the percentage increase, if any, in the Consumer Price Index for All Urban Consumers for the 12 months through March of that year.

Fiscal year	Receipts (millions)	Change	Fiscal year	Receipts (millions)	Change
2010	\$1,339.2	-8.7%	2015	\$1,293.3	-0.1%
2011	1,314.2	-1.9	2016	1,354.0	4.7
2012	1,290.3	-1.8	2017	1,348.4	-0.4
2013	1,259.8	-2.4	2018	1,367.9	1.4
2014	1,294.0	2.7	2019	1,350.5	-1.3

State revenue collected





Distribution: All motor fuel tax revenue goes to the Motor Fuel Tax Fund. Distributions from the Fund are as follows:

- 1. 2.5¢ per gallon from collections on special fuel to the State Construction Account Fund; remaining collections on special fuel to the Road Fund.
- 2. Increased collections due to the 2019 tax increase to the Transportation Renewal Fund.
- 3. \$5,040,000 per year to the State Boating Act Fund.
- 4. \$42 million per year to the Grade Crossing Protection Fund.
- 5. Costs of the Environmental Protection Agency for administering the Vehicle Emissions Inspection Law of 2005, to the Vehicle Inspection Fund.
- 6. Sufficient amounts to:
 - (a) the Department of Revenue for administrative expenses and refunds; and
 - (b) the Department of Transportation to:
 - administer motor fuel tax distribution to local governments;
 - pay motor fuel taxes owed to other states under reciprocal agreements; and
 - pay Illinois Court of Claims judgments.
- 7. Of the remainder:
 - (a) 45.6% is apportioned as follows:
 - 37% to the State Construction Account Fund; and
 - 63% to the Road Fund (\$15 million is reserved for bridge construction in townships and road districts); and
 - (b) 54.4% is apportioned as follows:

- 49.10% to municipalities, distributed by population;
- 16.74% to Cook County;
- 18.27% to the other 101 counties in proportion to motor vehicle license fees collected in each county; and
- 15.89% to townships and road districts, distributed among counties in proportion to township and road district mileage, and redistributed within each county in proportion to road mileage in each township or road district.

All revenue from the tax of 0.3ϕ per gallon and the fee of 0.8ϕ per gallon for underground storage tank cleanup goes to the Underground Storage Tank Fund, except that the 0.3ϕ per gallon tax on aviation fuel goes to the State Aviation Program Fund.

Other taxes on motor fuels

Federal: 18.4¢ per gallon on gasoline and 24.4¢ per gallon on diesel fuel.

Local: Home-rule units can tax motor fuels. Cook County collects 6ϕ per gallon, and Chicago 5ϕ . DuPage, Kane, Lake, Will, and McHenry Counties can impose taxes up to 8ϕ per gallon without referendum (to be adjusted annually for inflation by the Department of Revenue). (55 ILCS 5/5-1035.1) Each of those counties except Lake collects 4ϕ . Will County's tax took effect February 1, 2020. Municipalities in Cook County may collect up to 3ϕ per gallon without a referendum. (65 ILCS 5/8-11-2.3) Any Illinois municipality of over 100,000 can also impose a tax of 1ϕ per gallon by referendum. (65 ILCS 5/8-11-15) At least 41 home-rule municipalities impose their own taxes. Home-rule taxes are summarized in the table below. (The amounts in the "Total" column include the 38ϕ state tax.)

	County	City	Total
Cook County	6.0¢	-	44.0¢
Cicero	6.0	7.0¢	51.0
Evergreen Park and Oak Park	6.0	6.0	50.0
Alsip, Burbank, Chicago, Lincolnwood,			
and Skokie	6.0	5.0	49.0
Des Plaines, Evanston, Melrose Park,			
Morton Grove, Mount Prospect, Niles,			
Park Ridge, Rolling Meadows, and			
Wilmette	6.0	4.0	48.0
Berwyn, Markham, and Norridge	6.0	3.0	47.0
Carpentersville	6.0	2.0	46.0
Stone Park	6.0	1.0	45.0
DuPage County	4.0	-	42.0
Bolingbrook	4.0	9.0	51.0
Naperville and Woodridge	4.0	4.0	46.0
Downers Grove	4.0	1.5	43.5
Kane County	4.0	-	42.0
McHenry County	4.0	-	42.0

manierpannes in other counties			
Danville	-	8.6¢	46.6¢
Carbondale	-	7.0	45.0
Romeoville	-	6.0	44.0
North Chicago, Peoria, and Rock Island	-	5.0	43.0
Galesburg	-	4.5	42.5
Channahon and Pekin	-	4.0	42.0
Christopher, Freeport, and Sycamore	-	2.0	40.0
Joliet, Moline, and Park City	-	1.0	39.0

Municipalities in other counties

Other states' taxes

Motor fuel tax rates on gasoline and gasohol range from $8.95 \notin$ in Alaska to 57.6 % in Pennsylvania; rates on diesel fuel range from 8.95 % in Alaska to 74.1 % in Pennsylvania. Rates of motor fuel tax per gallon are fixed by law in 33 states. The other 17 (including Illinois) periodically adjust rates per gallon based on the retail or wholesale price of motor fuel or other factors such as inflation. The next page shows their latest known rates on gasoline.

State	Variable rate	Adjusted every	Amount per gallon (January 2020)
Pennsylvania	Oil company franchise tax rates times		
	average wholesale price ¹	1 year	57.6 ¢
California	$41.7c^2$	1 year	49.3
Illinois	Based on Consumer Price Index	1 year	39.1 ³
Maryland	Based on Consumer Price Index	·	
•	and average retail price ⁴	1 year	36.7
North	Based on state population change and	•	
Carolina	Consumer Price Index ⁵	1 year	36.35
West Virginia	5% of avg. wholesale price + a fixed rate ⁶	1 year	35.7
Rhode Island	Based on Consumer Price Index ⁷	2 years	35.0
Florida	Based on Consumer Price Index ⁸	1 year	34.396
Utah	16.5% of statewide average rack price ⁹	1 year	31.1
Vermont	Greater of 2% of avg. retail price or a	•	
	fixed rate, plus greater of 4% of avg.		
	retail price or a fixed rate ¹⁰	3 months	30.81
Iowa	Based on fuel distribution percentage ¹¹	1 year	30.5
Nebraska	5% of wholesale price + a fixed rate ¹²	6 months	30.2
Indiana	Based on Consumer Price Index and		
	Indiana personal income ¹³	1 year	30.0
Georgia	Based on changes in fuel efficiency ¹⁴	1 year	27.9
Kentucky	9% of avg. wholesale price ¹⁵	1 year	26.0
New York	$17.4\phi (2020)^{16} + a$ fixed rate	1 year	25.45
Virginia	5.1% of avg. wholesale price ¹⁷	6 months	16.8

Notes

- Oil company franchise tax rates are expressed in mills per gallon (converted to cents to calculate the fuel tax rate). A 2013 Pennsylvania law set average prices used in calculating those rates at \$1.87 for 2014 and \$2.49 for 2015 and 2016. After that, they are determined by the Department of Revenue, but may not be less than \$2.99.
- 2. Set annually by the California Board of Equalization at a rate intended to make up for the partial exemption of motor fuel sales from state sales tax. The fiscal year 2020 rate is 47.3¢ per gallon; the rate in this table includes an underground storage tank inspection fee of 2¢ per gallon. On July 1, 2020, the rate will be adjusted by a percentage equal to the change in the California Consumer Price Index from November 1, 2017 through November 1, 2019. It will be adjusted every July 1 after that based on the increase in that Index in the preceding year.

- 3. The rate in the table includes $1.1 \notin$ per gallon for underground storage tank fees.
- 4. May not change more than 8% from the previous rate. The rate includes a "sales and use tax equivalent rate" equal to 5% of the average annual retail price of motor fuel.
- 5. For 2017 the rate was 34¢ per gallon, plus or minus the sum of (a) 75% of the estimated percentage change in the state population for the year and (b) 25% of the annual percentage change in the Consumer Price Index for energy costs. In later years the rate is the preceding year's rate with the same adjustments. The rate in the table above includes an inspection tax of 0.25¢ per gallon.
- 6. The average wholesale price as determined by the West Virginia Tax Department may not change more than 10% from the preceding year's determination, nor may it fall below \$3.04 per gallon.
- 7. On July 1, 2015 and every other year afterward, the Division of Taxation is to adjust the rate based on any increase in the Consumer Price Index for All Urban Consumers. The minimum is 32¢ per gallon. For fiscal years 2016 through 2019, the rate is 33¢ per gallon. The rate in the table includes an environmental protection fee of 1¢ per gallon.
- 8. The rate shown in the table includes the following rates per gallon: an 18.3¢ state rate; a 13.9¢ minimum "local option" fuel tax; a 0.125¢ inspection fee; and 2.071¢ in environmental fees.
- 9. The rate was 16.5% of the average price for the preceding fiscal year, until 2019. Beginning then, the average price is calculated based on the preceding 3 fiscal years' average price as published by a qualifying oil pricing service. The average price may not fall below \$1.78 or exceed \$2.43. The rate in this table includes an environmental assurance fee of 0.0065¢ per gallon.
- 10. The rate in the table includes a petroleum cleanup fee of $1 \notin$ per gallon.
- 11. Iowa's rates are based on the "distribution percentage"—the percentage that the gallons of gasohol distributed in the state are of the gallons of all motor fuels distributed in the state.
- 12. The total rate also includes an excise tax set annually by the Department of Roads at a rate intended to ensure sufficient funding for highway projects. The rate in the table includes a Petroleum Release Remedial Action Fee of 0.9¢ per gallon.
- 13. From July 1, 2017 through June 30, 2018 the rate was the lesser of 28¢ per gallon, or a rate based on (a) the preceding year's change in the Consumer Price Index for All Urban Consumers and (b) total Indiana personal income. Beginning then, the Department of Revenue determines the rate annually based on those two factors; but each year's rate may not exceed the preceding year's rate by more than 1¢.
- 14. On July 1, 2016 and each year after, the Department of Revenue determines the average fuel efficiency of all new vehicles registered in the state in the preceding year, and adjusts the tax rate by the percentage change from that year. Until July 1, 2018, the resulting rate was also adjusted for inflation.
- 15. For fiscal year 2016, the average wholesale price is set at \$2.177 per gallon. After that, it is determined by the state Department of Revenue using surveys; but it may not be less than 90% or over 110% of the average wholesale price in the preceding year, or less than \$2.177 per gallon. The rate in the table includes a "supplemental highway user motor fuel tax" of 5¢ per gallon and an underground storage tank inspection fee of 1.4¢ per gallon.
- 16. The variable portion of New York's rate is indexed to changes in the Producer Price Index for refined petroleum products.
- 17. The average wholesale price used to calculate the tax rate may not be below its level on February 20, 2013. The rate in the table includes an underground storage tank fee of 0.6ϕ per gallon.

Sales taxes on motor fuel

Illinois is among eight states that impose general sales taxes on motor fuel sales:

California*	Indiana [†]
Florida	Michigan
Hawaii	New York∆
Illinois	Virginia [‡]

- * A reduced rate of 2.25% applies to gasoline sales.
- Indiana collects a "gasoline use tax" from distributors, equal to 7% (the state sales tax rate) of the preceding month's statewide average retail price per gallon of gasoline. This tax is included in the retail price. The law says the tax is considered equivalent to the state sales tax, and retailers are relieved from collecting sales tax on gasoline purchases. Special fuel (such as diesel fuel) is not subject to state sales tax.
- △ New York collects state sales tax on motor fuel sales on a cents-per-gallon basis (8.75¢ within the Metropolitan Commuter Transportation District or 8¢ outside it), rather than applying the state sales tax percentage rate.
- ‡ A 2.1% sales tax applies in localities served by mass transit.

Connecticut has a "Petroleum Products Gross Earnings Tax" of 8.1% of a company's gross earnings from initial sales of petroleum products in the state, which is included in the retail price. New Jersey has a "Petroleum Products Gross Receipts Tax" of 12.85% of a company's gross receipts from initial sales of motor fuels in the state. It is converted to a rate of 23ϕ per gallon (adjusted quarterly) for motor fuels, and is added to the retail price. An additional tax of 4ϕ per gallon (8¢ for diesel fuel) is imposed.

Personal Property Tax Replacement Taxes

The Illinois Constitution of 1970 required that all *ad valorem* (value-based) personal property taxes be abolished by 1979. The personal property tax was already limited to businesses and trusts, because a 1970 amendment to the former (1870) Constitution had abolished it as to individuals. In 1979 the General Assembly replaced the personal property tax on businesses with an income tax on most businesses and an invested capital tax on public utilities. A 1997 law repealed the invested capital tax as to electricity distributors (except electric cooperatives) and telecommunications providers. Electricity distributors now pay a personal property tax replacement tax based on amounts of electricity delivered in Illinois; telecommunications providers pay a telecommunications infrastructure maintenance fee. Electric cooperatives still pay the invested capital tax. Administered by Department of Revenue. (35 ILCS 635/1 ff. (telecommunications companies); 615/2a.1 (gas distribution companies); 620/2a.1 (electric companies); and 625/3 (water companies))

1. Personal Property Tax Replacement Income Tax

This tax is imposed on the net income of corporations, business partnerships, trusts, and subchapter S corporations. Administered by Department of Revenue. (35 ILCS 5/201(c))

Rate and base:

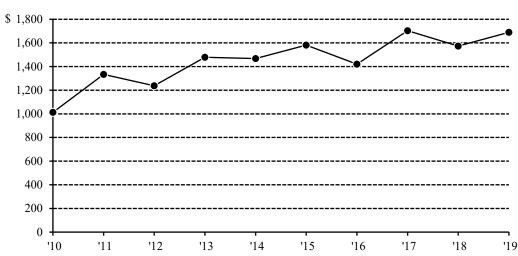
- 1. Corporations: 2.5% of federal taxable income.
- 2. Partnerships, trusts, and subchapter S corporations: 1.5% of federal taxable income.

Since July 1, 1984, a 0.5% investment tax credit against this tax has been allowed for buying equipment used in manufacturing, mining, or retailing. A further 0.5% credit for buying such equipment is allowed if the company's Illinois employment base grew 1% over the preceding year's. These credits can be carried forward up to 5 years, but are not to apply to property acquired after 2018 unless bought under a contract made by the end of 2018. (35 ILCS 5/201(e))

History: The tax took effect July 1, 1979 at 2.85%. On January 1, 1981 its rate declined to 2.5%. An amnesty program in fiscal year 2011 collected \$146,047,542.

State revenue collected

Fiscal year	Receipts (millions)	Change	Fiscal year	Receipts (millions)	Change
2010	\$1,012.6	-19.9%	2015	\$1,581.6	7.8%
2011	1,334.3	31.8	2016	1,420.1	-10.2
2012	1,237.6	-7.2	2017	1,703.3	19.9
2013	1,478.5	19.5	2018	1,572.7	-7.7
2014	1,467.7	-0.7	2019	1,689.4	7.4



Distribution: A percentage (normally calculated by the Department of Revenue based on refunds and revenues) goes to the Income Tax Refund Fund. State law set this amount at 13.4% in fiscal year 2014 and 14% in fiscal year 2015.

Of the Personal Property Tax Replacement Income Tax cash receipts collected in the preceding fiscal year by the Illinois Department of Revenue's Audit Bureau (net of amounts deposited into the Income Tax Refund Fund), 5% goes to the Tax Compliance and Administration Fund, to fund additional auditors and compliance personnel at the Department.

The remainder goes to the Personal Property Tax Replacement Fund to be distributed as follows: 51.65% to local governments in Cook County based on their shares of personal property tax collections in 1976, and 48.35% to local governments in the other 101 counties based on their shares of personal property tax collections in 1977.

Other taxes in lieu of personal property taxes

Federal: None.

Local: None.

Other states

No other state imposes a tax based on the invested capital of public utility companies, or an income tax specifically designated to replace a personal property tax. Ohio has phased out its tangible personal property tax on businesses, and replaced some of that revenue with a tax on electric and natural gas utilities. A portion of Idaho's sales tax replaces property tax revenue that would be collected if farm machinery and equipment were not exempted from that tax.

2. Invested Capital Tax

This tax is imposed on the invested capital of rural electric cooperatives and businesses that sell gas, electric, or water service. It does not apply to municipally owned electric and water companies, or to telephone cooperatives. (35 ILCS 615/2a.1, 620/2a.1(b), and 625/3)



Rate and base: The rate is 0.8% of capital invested in gas, electric, and water facilities in service during the taxable period. Invested capital is defined as the average of the totals at the beginning and end of the taxable period of shareholders' equity and long-term debt attributable to Illinois, minus investments in and advances to all corporations, as set forth on balance sheets in the company's annual report to the Illinois Commerce Commission for the taxable period.

History: The tax took effect July 1, 1979.

Distribution: Same as the distribution of Personal Property Tax Replacement Income Tax from the Personal Property Tax Replacement Fund.

3. Electricity Distribution Tax

This tax is imposed on electricity distributors other than electric cooperatives. Annual revenue from this tax is limited to an amount that was set in 1998 at \$145.3 million and is increased each year as follows: the preceding year's revenue is multiplied by the lesser of (a) the percentage increase in the Consumer Price Index for All Urban Consumers, All Items (CPI-U) for that year or (b) 5%. If that limit is exceeded in a year, the Department of Revenue will issue credit memoranda to reduce these taxpayers' future liability. (35 ILCS 620/2a.1)

Rate and base:

	Kwh distributed per month	Tax per kwh
First	500 million	0.031¢
Next	1 billion	0.050
Next	2.5 billion	0.070
Next	4 billion	0.140
Next	7 billion	0.180
Next	3 billion	0.142
Over	18 billion	0.131

History: The tax took effect January 1, 1998.

Distribution: Same as the distribution of Personal Property Tax Replacement Income Tax from the Personal Property Tax Replacement Fund.

4. Telecommunications Infrastructure Maintenance Fee

This state tax is imposed on telecommunications services, including provision of messages or information through local, toll, and wide-area telephone services; channel, telegraph, teletypewriter, computer exchange, private line, and specialized mobile radio services; and any other transmission of messages or information by electronic or similar means, between or among points by wire, cable, fiber optics, laser, microwave, radio, satellite, or similar methods. (35 ILCS 635/10, 635/15, and 635/25b)

Rate and base: 0.5% of the retailer's gross charges for non-wireless telecommunications services.

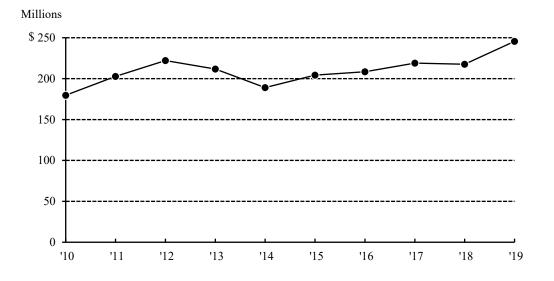
History: The tax took effect January 1, 1998. A tax amnesty program in fiscal year 2004 allowed taxpayers to pay outstanding tax liabilities without penalty or interest. Collections totaled \$442,627.

Distribution: Same as the distribution of Personal Property Tax Replacement Income Tax from the Tax Compliance and Administration Fund and the Personal Property Tax Replacement Fund.

Public utility companies report liability for both the Invested Capital Tax and the Electricity Distribution Tax to the Department of Revenue on the same tax form. The Department of Revenue reports to the Comptroller only total proceeds of the two taxes. The telecommunications infrastructure maintenance fee is reported separately. A fiscal year 2011 amnesty program collected a total of \$1,069,567 from those three taxes; \$14,253 was collected in fiscal year 2012.

State revenue collected (totals for the Invested Capital Tax, Electricity Distribution Tax, and Telecommunications Infrastructure Maintenance Fee)

Fiscal year	Receipts (millions)	Change	Fiscal year	Receipts (millions)	Change
2010	\$179.7	-19.4%	2015	\$204.3	8.1%
2011	202.7	12.8	2016	208.4	2.0
2012	222.1	9.5	2017	218.9	5.0
2013	211.7	-4.7	2018	217.6	-0.6
2014	189.0	-10.7	2019	245.6	12.9



Public Utility Taxes

There is one tax each on companies that sell electricity, communications, and natural gas. In addition, communications and gas companies must pay an intrastate gross revenue tax to help fund the Illinois Commerce Commission. (Part of the Electricity Excise Tax described below also funds the Commission.)

1. Electricity Excise Tax

Until August 1, 1998, the Public Utilities Revenue Tax was based on gross revenue of companies distributing and selling electricity in Illinois. They were authorized to pass the tax on to users through a charge equal to the tax. On that date, the tax was replaced by a new Electricity Excise Tax on electric users in Illinois. Electric suppliers add the tax to residential customers' bills; the tax is based on the number of kilowatt-hours (kwh) used by each customer. Nonresidential customers can register as "selfassessing purchasers" and pay the tax directly to the Department of Revenue. Both the old and new laws exempt electricity used by municipalities to operate public transportation systems they own. Administered by Department of Revenue. (35 ILCS 640/2-1 ff.; see also 220 ILCS 5/9-222)

Rate and base:

Residential customers:

	h used month	Tax per kwh	Kwh used per month		Tax per kwh
First	2,000	0.330¢	Next	2,000,000	0.270¢
Next	48,000	0.319	Next	2,000,000	0.254
Next	50,000	0.303	Next	5,000,000	0.233
Next	400,000	0.297	Next	10,000,000	0.207
Next	500,000	0.286	Over	20,000,000	0.202

Self-assessing (nonresidential) purchasers: 5.1% of purchase price.

Customers of municipal electric systems and rural electric cooperatives pay the lesser of (a) 0.32¢ per kilowatt-hour or (b) 5% of purchase price.

See "Note on Abatement of Public Utility Taxes" on page 95.

Exemption: A business enterprise classified by the Department of Commerce and Economic Opportunity as a "High Impact Business" is partly or fully exempt from this tax for up to 20 years, as determined by the Department, if it intends to do one of the following: (a) make a minimum investment of \$12 million and create 500 full-time jobs; (b) make a minimum investment of \$30 million and retain at least 1,500 full-time jobs at an Illinois location; (c) establish a new electric generating facility; (d) establish production operations at a new coal mine, re-establish production operations at a closed coal mine, or expand production at an existing coal mine; (e) construct new high-voltage electric transmission facilities or upgrade existing ones; or (f) make a minimum investment of \$500 million, establish a fertilizer plant, and create at least 125 full-time jobs. (220 ILCS 5/9-222.1A and 20 ILCS 655/5.5(a)(3)(B), (C), (D), and (F))

History: A 3% tax on public utilities' (electric) gross revenue was enacted in 1937. The rate changed three times in the 1960s, eventually settling in 1967 at 5% of gross revenue. In 1985 it was set at the lesser of 5% or 0.32ϕ per kilowatt-hour sold. That tax was repealed by a 1997 law deregulating the electric industry, and replaced on August 1, 1998 with the new excise tax. On that date the excise tax also replaced the intrastate gross (electric) revenue tax of 0.08% used to fund the Illinois Commerce Commission. The General Assembly intended the excise tax to raise substantially the same amount of revenue as the former gross revenue taxes.

To encourage alternative energy production, electric utilities have been required to buy electricity from new qualified solid-waste-to-energy facilities (QSWEFs) in their service areas for 10 years (20 years if fueled by methane from a forest preserve district's landfill). QSWEFs use methane emitted by landfills as their primary fuel. Such a facility can take a credit against the Electricity Excise Tax until all capital costs to develop the facility are paid. At that time, the QSWEF must reimburse the Public Utility Fund and General Revenue Fund for the amount of credit taken. (220 ILCS 5/8-403.1) But recognition of new QSWEFs has been prohibited since June 30, 2006, and repayments were required only through January 31, 2013.

A tax amnesty program in fiscal year 2004 allowed taxpayers to pay outstanding tax liabilities without penalty or interest. Collections totaled \$246,969. A fiscal year 2011 amnesty collected \$51,288.

Distribution:

- 1. 97% to the General Revenue Fund.
- 2. 3% to the Public Utility Fund. (Of that 3%, \$5,000,004 annually goes to the General Revenue Fund.)

Other taxes on electric utilities

Federal: None.

Local: Each municipality can impose a tax on the privilege of using electricity in its territory. Rates decline with increasing electricity use by each customer, from 0.61¢ per kwh on the first 2,000 kwh per month to 0.30¢ per kwh on monthly usage over 20 million kwh. This tax may be passed on to some customers. (220 ILCS 5/9-221) On request by a municipality, the Commerce Commission can approve alternative maximum rates. This tax was authorized by the 1997 electric deregulation law, replacing the tax of 5% of electric companies' gross revenue. The new tax was allowed to be imposed on nonresidential customers that choose alternative electric suppliers. (65 ILCS 5/8-11-2) As of January 2020, about 97 municipalities were using alternative rates issued by the Illinois Commerce Commission.

Municipalities can also charge electricity deliverers a fee for using public rights of way. Such a fee would be based on monthly usage by each customer, declining from 0.53ϕ per kwh on the first 2,000 kwh to 0.26ϕ per kwh on monthly amounts over 20 million kwh. (35 ILCS 645/5-5)

Other states' taxes

Taxes on gross receipts of electric companies vary widely. Rates range from under 1% to as high as 8.5%, or are based on kilowatt-hours used.

2. Telecommunications (Messages) Excise Tax

This tax is imposed on those who send or receive intrastate and/or interstate telecommunications including telephone, telegraph, private line, channel, teletypewriter, computer exchange, mobile radio and telephone, and paging services. The tax applies to the transmission of messages or information between or among points by wire, cable, fiber optics, laser, microwave, radio, satellite, and other methods; it excludes prepaid telephone calling agreements. Telecommunications providers collect the tax from customers. Administered by Department of Revenue. (35 ILCS 630/1 ff.)

Rate and base: 7% of gross charges by businesses for transmitting messages in intrastate or interstate commerce.

See "Note on Abatement of Public Utility Taxes" on page 95.

History: The messages tax was enacted in 1945 at 3% of gross receipts. Rate changes are shown below.

Year	Rate	Year	Rate
1945	3 %	1967	5%
1965	4	1985*	5
1966	3.92	1998	7

* In 1985 the tax was expanded to cover new telecommunications services and interstate messages but its rate stayed at 5%.

A tax amnesty program in fiscal year 2004 allowed taxpayers to pay outstanding tax liabilities without penalty or interest; collections totaled \$11,154,187. A later amnesty brought in \$21,921,483 in fiscal year 2011 and \$463,356 in fiscal year 2012.

Distribution:

- 1. Of the original 5% tax:
 - (a) \$12 million per year to the Common School Fund.
 - (b) 5% of telecommunication excise tax cash receipts collected during the previous fiscal year by the Illinois Department of Revenue's Audit Bureau to the Tax Compliance and Administration Fund, to fund additional auditors and compliance personnel at the Department.
 - (c) Remainder to the General Revenue Fund.
- 2. Of the 2 percentage points added in 1998:
 - (a) 50% to the School Infrastructure Fund.
 - (b) 50% to the Common School Fund.

Other taxes on telecommunications providers

Federal: A tax of 3% on amounts billed still applies to local service. (Its application to long-distance service was effectively ended by court decisions interpreting the law imposing it.)

Local: Through 2002, each municipality could impose an occupation tax of up to 5% of gross receipts of businesses transmitting messages. (65 ILCS 5/8-11-2, subd. 1) A municipality not imposing that tax could levy a 5% municipal telecommunications tax. (65 ILCS 5/8-11-17) Any municipality could also impose a local telecommunications infrastructure maintenance fee of up to 1% of gross charges by providers of telecommunications to addresses in its area (2% in Chicago).

On January 1, 2003, authority for the above taxes was replaced with authority for a Simplified Municipal Telecommunications Tax on gross retail charges for telecommunications. Each municipality that imposed any of the taxes described in the preceding paragraph automatically imposed the new tax, at a rate equal to the sum of (1) 70% of its rate for the first tax described in that paragraph, plus (2) its actual rates for the other two taxes—each rounded to the nearest 0.25%. Any municipality can change the rate of this tax in 0.25% increments, up to a limit of 6% (7% in Chicago). (35 ILCS 636/5-1 ff.)

Other states' taxes

Taxes on gross receipts of telephone and telegraph companies vary widely among states; rates range from 1% to 7.44%, or are based on the number of customers or miles of phone lines.

Note on Surcharges for 911 Services:

P.A. 99-6 (2015) created a new, combined format for 911 surcharges. Starting October 1, 2015, the prepaid wireless 911 surcharge rose from 1.5% to 3% per retail transaction (except that Chicago may charge 9% through 2020 and 7% after that). Starting January 1, 2016, there is a statewide monthly surcharge on telecommunications and wireless carrier customers equal to 87¢ per network connection, except on customers who pay a local 911 surcharge. A 2017 law raised the rate to \$1.50 starting in 2018. Local governments and emergency telephone system boards that provide wireless 911 service, and that imposed a wireless carrier surcharge before July 1, 1998, may continue doing so, at a monthly rate not over \$2.50 per connection (Chicago's rate may be higher, but will be limited to \$2.50 after 2020). Revenues from these surcharges are deposited into the Statewide 9-1-1 Fund (formerly called the Wireless Service Emergency Fund), mainly for distribution to local governments for 911 services.

Note on Surcharge for Telecommunications Devices for Persons With Hearing or Speech Disabilities:

In 2016, telecommunications carriers began collecting a surcharge on subscribers of wireless telecommunications services and interconnected VoIP service providers, as well as consumers of prepaid wireless telecommunications services. The surcharge is to help fund telecommunications services for people with hearing or speech disabilities. The rate is set annually by the Illinois Commerce Commission. Beginning July 1, 2017, it is 0.15% of the sales price of such services.

3. Natural Gas Revenue Tax and Gas Use Tax

The Natural Gas Revenue Tax is imposed on companies distributing natural gas in Illinois, which can include the tax in bills to customers. Administered by Department of Revenue. (35 ILCS 615/1 ff.; see also 220 ILCS 5/9-222)

A Gas Use Tax was added in 2003. It is imposed, at the same rates as the Natural Gas Revenue Tax, on gas bought out of state for use in Illinois. (35 ILCS 173/5-1 ff.) Exemptions from the Gas Use Tax apply to gas used:

- (a) by businesses in enterprise zones;
- (b) by governmental bodies or any corporation, society, association, foundation, or institution organized and operated exclusively for charitable, religious, or educational purposes;
- (c) to generate electricity;
- (d) in a petroleum refinery;

- (e) for use in liquefaction and fractionation processes to make value-added natural gas byproducts for resale; or
- (f) in producing anhydrous ammonia and downstream nitrogen fertilizer products for resale.

Rate and base:

The lesser of:

- 1. 2.4¢ per therm of gas sold to each customer, or
- 2. 5% of gross revenue from each customer.

See "Note on Abatement of Public Utility Taxes" on page 95.

History: The Natural Gas Revenue Tax was enacted in 1945 at 3%. Rate changes since then are shown below.

Year	Rate	Year	Rate
1945 1965 1966	3.00% 4.00 3.92	1967 1985	5.00% 5.00% or 2.4¢ per therm

A tax amnesty program in fiscal year 2004 allowed taxpayers to pay outstanding tax liabilities without penalty or interest; collections totaled \$44,680. A fiscal year 2011 amnesty brought in \$32,668.

Distribution: To the General Revenue Fund.

Other taxes on natural gas utilities

Federal: None.

Local: A municipality can impose an occupation tax based on the gross receipts of businesses that provide natural gas for consumption in the municipality, at a rate of up to 5% (8% in Chicago). (65 ILCS 5/8-11-2)

Other states' taxes

Taxes on gross receipts of natural gas distribution companies vary widely among states. Rates range from under 1% to as much as 6.5% of the price, or are based on quantities of gas sold.

4. Intrastate Gross Revenue Tax

This tax is imposed on public utility companies (except electric companies) regulated by the Illinois Commerce Commission. (The law excludes municipally operated utilities and mutual telephone companies.) Proceeds of the tax fund the Commission's expenses. Administered by Department of Revenue. (220 ILCS 5/2-202)

Rate and base: Up to 0.1% of a company's gross revenue from intrastate business for the calendar year.

History: The tax was first imposed in 1963 at a rate of 0.08%. Up to \$3 million per biennium could be used to pay the Commission's expenses. That maximum transfer was increased to \$3.5 million in 1967 and \$5.5 million in 1970. A 1977 law abolished the limit on transfers to the Commission. In 1987 the Commission was authorized to raise the rate to as much as 0.1%. The 1997 law deregulating Illinois electric suppliers exempted them from this tax but provided for 3% of Electricity Excise Tax revenue to go to the Public Utility Fund for this purpose.

If the balance in the Public Utility Fund in October of an odd-numbered year exceeds 50% of the preceding year's appropriations from the Fund, the Commission issues a memorandum of credit to each company for its proportionate share of the fund balance, and its tax liability is reduced by that amount.

Distribution: To the Public Utility Fund.

Other taxes on public utility companies

Federal: None.

Local: See previous entries on other public utility taxes.

Other states' taxes

Separate taxes on public utility companies to fund state regulatory bodies' administrative expenses are imposed in 47 other states. Almost all such rates are less than 1% of gross intrastate revenue. But in Alaska, local exchange telephone companies pay 1.796%.

Additionally, starting in October 2017 and each year after that, the Illinois Commerce Commission must determine (1) the amount expected to be deposited in the Public Utility Fund during the current fiscal year, plus the balance in the Fund at the beginning of the year, and (2) the amount expected to be expended or obligated against appropriations made from the Fund during the year. If item (2) exceeds item (1), the Commission may assess electric and gas utilities for the difference between the amount appropriated for ordinary and contingent expenses of the Commission and the amount in item (1). The assessment is to be based on each utility's share of the total intrastate gross revenues of electric and gas utilities. Assessments go to the Public Utility Fund. After the first time it makes those assessments, the Commission may assess other types of public utilities based on the costs to the Commission of its regulatory functions regarding those utilities.

State revenue collected from utility taxes

Total, all utility taxes

Fiscal year	Receipts (millions)	Change	Fiscal year	Receipts (millions)	Change
2010	\$1,387.9	-3.6%	2015	\$1,269.8	0.7%
2011	1,428.3	2.9	2016	1,199.9	-5.5
2012	1,254.9	-12.1	2017	1,180.5	-1.6
2013	1,291.1	2.9	2018	1,216.5	3.0
2014	1,261.1	-2.3	2019	1,231.3	1.2

Electricity Excise Tax

Fiscal year	Receipts (millions)	Change	Fiscal year	Receipts (millions)	Change
2010	\$460.7	0.0%	2015	\$458.0	-0.8%
2011	462.6	0.4	2016	437.5	-4.5
2012	452.5	-2.2	2017	453.1	3.6
2013	457.2	1.1	2018	448.4	-1.0
2014	461.8	1.0	2019	463.4	3.3

Telecommunications (Messages) Excise Tax

Fiscal year	Receipts (millions)	Change	Fiscal year	Receipts (millions)	Change
2010	\$712.5	-6.6%	2015	\$581.9	2.8%
2011	759.3	6.6	2016	576.6	-0.9
2012	609.7	-19.7	2017	530.7	-8.0
2013	644.6	5.7	2018	550.6	3.7
2014	565.9	-12.2	2019	548.2	-0.4

Natural Gas Revenue Tax

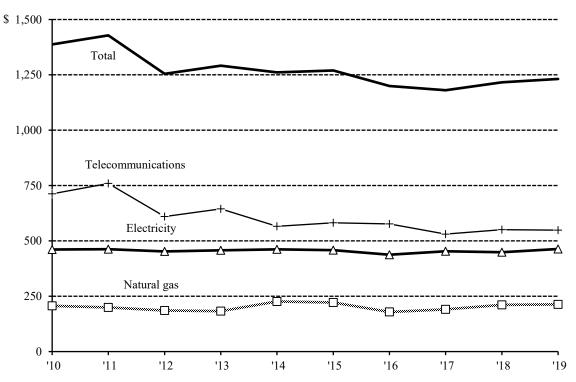
Fiscal year	Receipts (millions)	Change	Fiscal year	Receipts (millions)	Change
2010	\$206.7	-0.4%	2015	\$221.5	-2.1%
2011	199.1	-3.7	2016	178.8	-19.3
2012	185.7	-6.7	2017	190.5	6.5
2013	182.8	-1.6	2018	211.3	10.9
2014	226.3	23.8	2019	213.3	0.9

Fiscal year	Receipts (millions)	Change	Fiscal year	Receipts (millions)	Change
2010	\$8.0	-9.1%	2015	\$8.5	19.7%
2011	7.3	-8.3	2016	7.0	-17.6
2012	7.1	-3.9	2017	6.2	-11.4
2013	6.5	-8.3	2018	6.3	1.6
2014	7.1	9.8	2019	6.4	1.6

Intrastate Gross Revenue Tax

Notes: Receipts from the Electricity Excise Tax and Natural Gas Revenue Tax (and thus total utility taxes) include receipts from an Energy Assistance Charge added to electric and natural gas bills. Those funds go to the Supplemental Low-Income Energy Assistance Fund. Receipts from the telecommunications tax include the surcharge for wireless connections. Those funds go to the Wireless Carrier Reimbursement Fund and the Statewide 9-1-1 Fund (formerly called the Wireless Service Emergency Fund).





Note on Abatement of Public Utility Taxes

State and/or municipal public utility taxes on a business can be abated if the Department of Commerce and Economic Opportunity certifies that:

- the business has (a) made investments that created at least 200 full-time-equivalent jobs in Illinois;
 (b) invested at least \$175 million to create at least 150 jobs in Illinois; (c) kept at least 1,000 full-time jobs in Illinois; (d) made investments that retained at least 300 full-time-equivalent jobs in the manufacturing sector in an area of Illinois in which the unemployment rate is above 9%, and applied to the Department of Commerce and Economic Opportunity for the abatement by November 25, 2009; or (e) made investments that retained at least 500 full-time-equivalent jobs in 2010, 675 jobs in 2011, 850 jobs in 2012, and 750 jobs in 2013 to 2017 in the manufacturing sector, and applied to the Department for the abatement by March 21, 2010; and
- 2. the business is either (a) in an Illinois Enterprise Zone, or (b) in a federally designated Foreign Trade Zone or Subzone and designated by the Department as a High Impact Business.

The extent and length of abatement are decided by the state and local governments. Abatements may last up to 30 years or the certified term of the enterprise zone, whichever is less (except that the abatement period for a business qualifying under item 1.(d) cannot exceed 30 years). If the state and/or local government decides to abate the public utility tax on a particular firm, each public utility serving that firm is excused from collecting public utility tax on service provided to it, and from paying the tax to the government imposing the tax. Also, a municipality that taxes a public utility may exempt a unit of local government or school district in the utility's territory from paying the tax. (20 ILCS 655/5.3; 65 ILCS 5/8-11-2, paragraphs (e) and (f); 220 ILCS 5/9-222.1; and 35 ILCS 640/2-3(d), last paragraph)

Pull Tab and Jar Games Tax and Fees

The state gets two kinds of revenue from pull tab and jar games: license fees, and the pull tab and jar games receipts tax. Pull tab and jar games use single-folded or banded tickets, or a card whose face is initially covered from view to conceal a number, symbol, or set of symbols. Each player chooses one of the tickets or positions on a card, and then learns whether it is a winner. Pull tabs are played by pulling a tab from a board to reveal a number that may qualify the player for a prize. The cost of a single ticket may not exceed \$2, and no prize for a single game may exceed \$500. No more than 6,000 tickets may be sold for a single game. Organizations with charitable games licenses may conduct pull tab and jar games; such games may also be conducted at bingo locations. Administered by Department of Revenue. (230 ILCS 20/1 ff.)

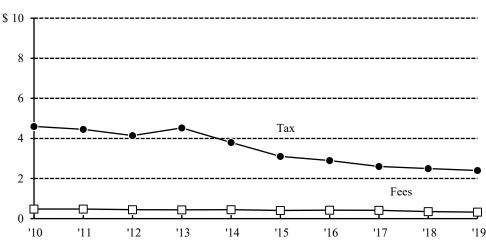
Rate and base:

- 1. Licenses offered and fees:
 - (a) A \$500 annual license (with an extension up to 1 year if authorized by the Department of Revenue) for a nonprofit charitable, educational, religious, fraternal, veterans', labor, youth athletic, or senior citizens' organization to hold games at a single location.
 - (b) A \$50 limited license for such an organization to hold games on up to 2 occasions per year for up to 5 consecutive days each.
 - (c) A \$5,000 annual license, or a \$15,000 three-year license (with an extension up to 1 year if authorized by the Department of Revenue), for suppliers and manufacturers of pull tab and jar games materials and equipment.
- 2. Pull tab and jar games receipts tax: 5% of gross receipts.

History: The tax took effect July 1, 1988. A tax amnesty program in fiscal year 2004 allowed taxpayers to pay outstanding tax liabilities without penalty or interest; \$1,955 was collected. A fiscal year 2011 amnesty program brought in \$24,987.

State revenue collected

	License fees		Tax	
Fiscal year	Receipts (thousands)	Change	Receipts (millions)	Change
2010	\$476.4	-0.4%	\$4.6	-6.1%
2011	449.4	-5.7	4.5	-3.2
2012	439.9	-2.1	4.1	-6.9
2013	446.1	1.4	4.5	9.1
2014	409.1	-8.3	3.8	-16.0
2015	419.1	2.4	3.1	-18.4
2016	413.5	-1.3	2.9	-6.5
2017	351.9	-14.9	2.6	-10.3
2018	323.3	-8.1	2.5	-3.8
2019	324.2	0.3	2.4	-4.0



Millions

Distribution:

- 1. 50% to the Common School Fund.
- 2. 50% to the Illinois Gaming Law Enforcement Fund.

Other taxes on similar wagering

Federal: A federal tax of 0.25% is imposed on the amount of any wager permitted by state law. But drawings, punchboards, and similar devices are exempt if operated by an organization that is exempt from taxation under section 501 of the Internal Revenue Code. (26 U.S. Code secs. 4401, 4421, and 501) A federal license fee of \$50 is also imposed on persons accepting wagers authorized by state law. (26 U.S. Code sec. 4411)

Local: No tax is authorized by statute. Even home-rule units probably could not collect license fees due to the restriction on licensing for revenue in the Illinois Constitution, Art. 7, subsec. 6(e). A tax on the gross receipts of game operators probably would also be invalid under that provision as an occupation tax.

Counties and municipalities are authorized to license and regulate raffles held by nonprofit charitable, educational, religious, fraternal, veterans', labor, and some kinds of business organizations. Each county except Cook must, and Cook County may, establish a system for licensing nonprofit organizations to conduct "poker runs." (230 ILCS 15/1 ff.)

Other states' taxes

At least 19 states separately tax proceeds of pull tab and jar games. Taxes on gross receipts of such games are 10% in Oklahoma, 3% in Alaska, 0.957% in Kentucky, and 0.5% in New Mexico. Alaska also collects 1% of net pull tab proceeds from any operator whose gross annual receipts are at least \$20,000. Minnesota imposes a combined receipts tax on gross receipts from gambling (except bingo, raffles, and paddlewheels) at four rates: 9% on receipts up to \$87,500; 18% on receipts from \$87,501 to \$122,500; 27% on receipts from \$122,501 to \$157,500; and 36% on receipts over \$157,500. North Dakota collects taxes on all gambling in the state of 1% of gross receipts of up to \$1,500,000 and 2.25% of receipts over that.

Indiana charges 10% of the price paid for pull tabs, punchboards, and tip boards. Kansas imposes a 1% tax on printed instant bingo cards (defined essentially as pull tab or break-open tickets) sold to Kansas licensees. Louisiana collects up to 3% of net proceeds. Michigan collects 40% of the proceeds from the sale of pull tab games for charity. Suppliers of numeral tickets (similar to pull tabs) must pay \$5 per 1,000 tickets sold. Maryland collects 30% of net proceeds from electronic tip jar machines (33% in Calvert County). Mississippi imposes a tax of 2.5% on net proceeds, and New York 5%. Nebraska collects 10% of the net profit from pickle cards. Missouri imposes a tax of 2% of the pull tabs' retail sales value. Pennsylvania collects 60% of net revenue from tavern gaming, which includes pull tabs, tavern daily drawings, and tavern raffles. An additional 5% tax is imposed, with revenues going to local governments, for a total tax rate of 65%. South Dakota distributors pay 5% of their gross sales of pull tabs. Washington charges 1.5% of gross income, plus 0.13% of gross income if it is at least \$50,000 annually. Also, local governments may charge up to 10% of gross receipts minus prizes paid. New Hampshire charges \$15 per package of "Lucky Seven" tickets sold to charitable organizations.

Some other states authorize local governments to tax pull tab and jar games.

Racing Taxes

The pari-mutuel tax is imposed on daily racing receipts of racetrack operators. Lesser amounts of revenue come from the state's racetrack admission tax (15ϕ per person—to rise to 40ϕ when a racetrack begins conducting other forms of gaming, as authorized in 2019) and from license fees on racing organizations and racetrack personnel. Administered by Illinois Racing Board. (230 ILCS 5/15, 5/18, 5/20, 5/25 ff., and 5/32.1)

Rates and base:

- 1. 1.5% of daily pari-mutuel handle (total amount bet). This is to change to a graduated rate when a racetrack starts conducting other forms of gaming.
- 2. 1.5% of advance-deposit wagers from a location other than a wagering facility (plus 0.25% through the end of 2020).
- 3. 0.18% of advance-deposit winnings.
- 4. 0.2% of winnings, to be collected by licensees.

The tax on the licensees of any track holding live racing dates during a tax year is reduced by credits equal to the greater of:

- (1) half the property tax paid on the racetrack in the preceding year or
- (2) the amount by which the property tax paid on the racetrack in the preceding year exceeds 60% of the average property taxes paid in the preceding year by all racetracks with live horse racing meets in the tax year.

The tax is not levied on winning wagers made in Illinois on races held outside Illinois. For licensees of Fairmount Park, the tax is 0.75% of the daily pari-mutuel handle.

The fee for an organization license is \$1,000 plus \$110 per racing date awarded. License fees for race-track personnel can be set by the Illinois Racing Board at up to \$25 per year (or up to \$60 for 3 years).

History: The Horse Racing Act of 1927 had different privilege tax schedules for thoroughbred and harness racing wagers. The Illinois Horse Racing Act of 1975 established a single privilege tax schedule for wagers on both types of racing. The 1975 Act based the tax on the daily wagering handle, rather than on the cumulative handle at a race meeting as under the 1927 Act. In 1979 the graduated tax rate on daily wagers was reduced by percentages ranging from 53.3% for amounts wagered up to \$200,000 per day to 20.5% for amounts over \$3 million per day. Downstate tax rates were enacted in 1985 but were repealed effective January 1, 2000.

A 1986 law phased out the graduated racing privilege tax rates. Beginning in 1988, the privilege tax rate was a flat 2% at Cook County tracks (Arlington, Hawthorne, and Maywood). At Downstate tracks (Balmoral and Fairmount), the tax rate was 1% of the first \$400,000 wagered each day and 2% on the excess over \$400,000. Arlington was closed for the 1998 racing season, and Sportsman's closed in 2003.

Off-track betting was authorized on July 1, 1987. Fairmount is authorized by statute to have up to 9 OTB locations; Hawthorne 16; and Arlington 18. (Balmoral, Maywood, and Quad City Downs are closed.) Fairmount currently operates 3 OTB locations; Hawthorne 10; and Arlington 11. Originally, locations for the Cook County tracks could not be more than 90 miles from their sponsoring tracks, and the locations of the Downstate tracks could not be more than 135 miles from their sponsoring tracks. A

2014 law expanded the limit to 140 miles for all locations statewide, and a 2016 law further expanded it to 160 miles. But neither kind of location can be within 5 miles of an existing track without written permission from the track owner; and if the location was licensed after 2013 and is outside Chicago, it cannot be within 8 miles of an existing track without written permission from the track owner. There are currently 21 locations for the two Cook County tracks and 3 locations for the single Downstate track.

The graduated privilege tax was abolished in 1999 and replaced by a flat-rate pari-mutuel tax. A 2009 law authorized advance-deposit wagering from August 25, 2009 through August 25, 2012. Proceeds of the additional 0.25% tax on advance-deposit wagers went to the Quarter Horse Purse Fund (a non-appropriated trust fund administered by the Racing Board for paying purses for quarter horse races). A 2012 law continued this authorization through December 31, 2012; added a 0.18% tax on winnings from advance-deposit wagering; and changed distribution of the 0.25% tax to the standardbred purse accounts of the organization licensees. Although advance-deposit wagering authorization expired at the start of 2013, a 2013 law continued the authorization through January 31, 2014 and retroactively authorized any wagering that had taken place. That law also changed distribution of the 0.25% tax to the Standardbred Purse Fund (a non-appropriated fund administered by the Racing Board to pay purses for standardbred horse races). A 2014 law continued advance-deposit wagering authorization through February 1, 2017; authorized licensees to charge 0.5% of winnings; and imposed a 0.2% surcharge on winnings. A 2016 law continued advance-deposit wagering authorization and surcharges, through December 31, 2020.

A 2010 law raised the tax rate for licensees of Fairmount Park from 0.25% to 0.75%.

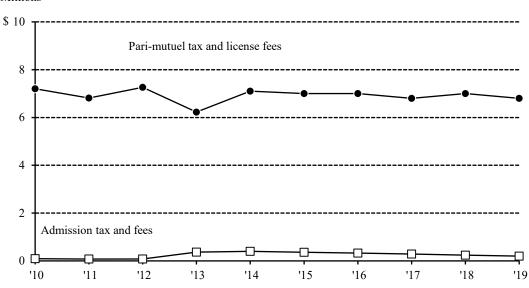
A 2019 law authorized racetracks to be licensed to conduct other forms of gaming, such as slots and table games. Admission to the gaming portion of a racetrack will cost \$3.

		utuel tax ense fees	Admission to	ax and fees
Fiscal year	Receipts (millions) Change		Receipts (millions)	Change
2010	\$7.2	0.0%	\$0.09	0.0%
2011	6.8	-5.6	0.08	-14.4
2012	7.3	6.6	0.08	1.3
2013*	6.2	-14.3	0.37	367.9
2014	7.1	14.0	0.40	9.6
2015*	7.0	-1.4	0.36	-10.0
2016	7.0	0.0	0.33	-8.3
2017	6.8	-2.9	0.29	-12.1
2018	7.0	2.9	0.24	-17.2
2019	6.8	-2.9	0.20	-16.7

State revenue collected

* The tax and license fees totals include amounts deposited into two non-appropriated funds: (1) the Standardbred Purse Fund starting in FY 2013, and (2) the Quarter Horse Purse Fund starting in FY 2015. Proceeds of the 0.25% tax on advance-deposit wagers are deposited in the Standardbred Purse Fund, and up to \$100,000 annually of the 0.2% surcharge on winnings goes to the Quarter Horse Purse Fund.





Distribution:

- 1. 8.5% of pari-mutuel tax collected for quarter horse racing to the Illinois Racing Quarter Horse Breeders Fund.
- 2. Starting August 25, 2012, amounts from the 0.25% tax on advance-deposit wagers to the Standardbred Purse Fund. (Before that, funds went to the Quarter Horse Purse fund.)
- 3. All other pari-mutuel tax collections to the Horse Racing Fund.

- 4. License fees to the Horse Racing Fund.
- 5. Amounts from the 0.18% tax on advance-deposit winnings to the tracks' standardbred purse accounts.
- 6. Amounts from the optional 0.5% surcharge on winnings divided evenly between the organization licensee and the purse account of the organization licensee with which the licensee is affiliated.
- 7. Amounts from the 0.2% surcharge on winnings to the Illinois Racing Board. The Board must deposit up to \$100,000 annually into the Quarter Horse Purse Fund, and the rest into the Horse Racing Fund.

Note on distributions: Some distributions of tax revenue from racetracks that offer other forms of gaming, such as slots and table games, are listed in the "Riverboat Gambling Taxes and Fees" section of this publication because they are provided in Illinois' riverboat gambling law.

Other taxes on race wagering

Federal: The federal tax of 0.25% of the amount of any wager allowed by state law does not apply to wagers made with a pari-mutuel wagering enterprise licensed under state law. (26 U.S. Code subsec. 4402(1))

Local: A municipality or township hosting a race licensed by the Illinois Racing Board may charge an admission tax of up to 10ϕ per person. A township may do so only if the racetrack is in an unincorporated area. Imposition by a home-rule unit of such a tax before it was authorized by statute was held invalid. A municipality and a county with an OTB facility may each impose an admission fee of up to \$1 per admission; so admission fees may total \$2. (230 ILCS 5/27(f))

An OTB licensee must pay 1% of the pari-mutuel handle at each OTB location to the municipality and 1% to the county. If the OTB location is in an unincorporated area, the county gets 2%. (230 ILCS 5/26(h)(10.1))

Other states' taxes

In states that allow wagers on horse racing, each track is allowed to retain a percentage of the money wagered each day to pay state taxes, compensate track management, and provide the purses for winning horses. That percentage (commonly called the "take") is regulated by state law. Most other money wagered is distributed among winning bettors.

The "take" may vary by type of race (thoroughbred or harness), or by type of wager. A regular wager involves a bet on a single horse for a single race. Multiple wagers involve bets on more than one horse in a single race: quinella (first and second horses regardless of order); perfecta (first and second horses in that order); trifecta (first, second, and third horses in that order); or a combination of races (daily double).

Alabama	Maryland	Oregon
Arizona	Massachusetts	Pennsylvania
Arkansas	Michigan	Rhode Island
California	Minnesota	South Dakota
Colorado	Missouri	Texas
Connecticut	Montana	Vermont
Delaware	Nebraska	Virginia
Florida	Nevada	Washington
Idaho	New Hampshire	West Virginia
Indiana	New Jersey	Wisconsin
Iowa Kansas Kentucky Louisiana Maine	New Mexico New York North Dakota Ohio Oklahoma	Wyoming

At least 41 other states tax bets on horse races:

Many states also impose taxes on intertrack, simulcast, televised, and rebroadcast wagering at off-track facilities. Some states' rates vary during the year.

In addition, Kentucky collects a license tax on race operators based on the average daily mutuel handle—up to \$2,500 for a daily average of over \$900,000. Ohio imposes a racing permit tax of 3%, plus 0.5% of total daily wagers on wagering pools other than win, place, or show, plus 0.1% if total wagers are below \$5 million and 0.15% if they are at least \$5 million. Nebraska imposes a tax of 0.64% of gross wagers in the preceding year. At least 13 states tax admissions to racetracks, in amounts ranging from 5¢ in New Jersey to 50¢ in Wisconsin. States that levy admissions taxes as percentages of admission charges include New York (4%); Kansas, Missouri, and Oklahoma (10% each); and Rhode Island (20%). Kansas also charges 20¢ per admission at facilities that are exempt from local property taxes. Florida's rate is the greater of 10¢ or 15% of the admissions charge; Arkansas' is the greater of 10¢ or 10% of the admissions charge.

Several states also collect similar taxes on dog racing and jai alai games. Connecticut, Florida, and Rhode Island each impose a tax on the handle for jai alai. Five states tax live dog racing: Alabama, Arkansas, Florida, Iowa, and West Virginia. Seven other states have dog racing taxes on the books but have no in-state dog racing: Connecticut, Kansas, Oregon, Rhode Island, South Dakota, Texas, and Wisconsin. A number of states without live dog racing allow betting on simulcast dog racing.

The American Gaming Association reports that 14 other states have casinos at racetracks: Delaware, Florida, Indiana, Iowa, Louisiana, Maine, Maryland, Massachusetts, New Mexico, New York, Ohio, Oklahoma, Pennsylvania, and West Virginia.

Real Estate Transfer Tax

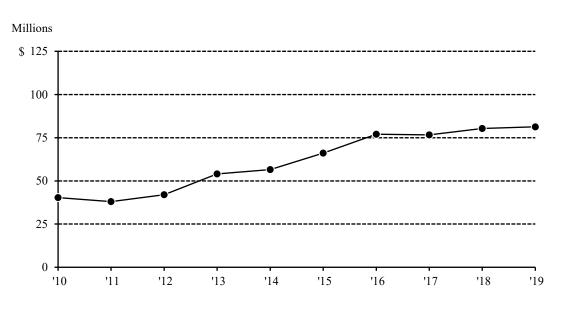
This tax is imposed on sellers of real estate when they transfer title. Administered by Department of Revenue. (35 ILCS 200/31-1 ff.)

Rate and base: 50¢ per \$500, or fraction thereof, in market value of property transferred. If the property transferred is subject to a mortgage, only the excess of value of the property over the amount owed (the owner's equity) is taxed.

History: The tax was enacted in 1967 at the current rate. The rate was halved in 1979 but was restored to $50 \notin$ per \$500 in 1989. Effective June 1, 2004, a transfer of a controlling interest in a "real estate entity" that owns property in Illinois also became subject to this tax. The Department of Revenue must allow recorders or registrars to buy revenue stamps electronically.

State revenue collected

Fiscal year	Receipts (millions)	Change	Fiscal year	Receipts (millions)	Change
2010	\$40.3	-0.7%	2015	\$66.1	17.0%
2011	38.0	-5.7	2016	77.0	16.5
2012	42.0	10.5	2017	76.6	-0.5
2013	54.0	28.6	2018	80.3	4.8
2014	56.5	4.6	2019	81.3	1.2



Distribution:

- 1. 50% to the Illinois Affordable Housing Trust Fund.
- 2. 35% to the Open Space Lands Acquisition Development Fund.
- 3. 15% to the Natural Areas Acquisition Fund.

Other taxes on transfers of real estate

Federal: None. A federal tax of 50¢ per \$500 of the value of property transferred was repealed in 1967.

Local: Counties can impose a tax of $25 \notin$ per \$500 of value. (55 ILCS 5/5-1031) Some home-rule municipalities also impose real estate transfer taxes. The governing body of a home-rule municipality or county must hold a public hearing and referendum to impose or increase a local real estate transfer tax. A 2008 law allowed Chicago, without referendum, to increase its real estate transfer tax by up to \$1.50 per \$500 of value to help fund the Chicago Transit Authority. Chicago's rate is now \$5.25 per \$500 of sale price.

Comparison of states' taxes

Real estate transfer taxes are imposed by 34 states, at rates ranging from 1¢ per \$100 of price in Colorado to as much as 4% (1% state rate plus up to 3% in local taxes) of a property's value in Pennsylvania (some states impose even higher rates on higher-value properties). California charges \$75 per deed, plus local taxes. Arizona charges \$2 per deed. In California and Louisiana, only local taxes apply. The following table lists state tax rates as percentages of price.

State	Rate	State	Rate
Delaware	4.00 ^a %	Arkansas	0.33 %
Pennsylvania	4.00 ^a	Minnesota	0.33 ^j
Washington	3.28 ^a	Wisconsin	0.30
New Hampshire	1.50	Nebraska	0.225
Vermont	1.25 ^{a, o}	North Carolina	0.20
New Jersey	1.21 ^b	Iowa	0.16
Connecticut	1.00 ^c	Oklahoma	0.15 ^k
Michigan	0.90 ^a	Alabama	0.10^{l}
Florida	0.70^{d}	Georgia	0.10 ^m
West Virginia	0.55 ^a	Hawaii	0.10 ⁿ
Nevada	0.51ª	Illinois	0.10
Maryland	0.50 ^e	Kentucky	0.10
Rhode Island	0.46	South Dakota	0.10
Massachusetts	0.456^{f}	Colorado	0.01
Maine	0.44		
New York	0.40g		
Ohio	0.40 ^a		
South Carolina	0.37		
Tennessee	0.37^{h}		
Virginia	0.35 ⁱ		

a. Maximum rate including local taxes.

b. Maximum rate, plus 1% of the amount transferred over \$1 million for some properties.

c. If price is under \$800,000; otherwise, 0.75% on the first \$800,000, and 1.25% on the remainder. Beginning July 1, 2020, there is a tax of 2.25% on any excess over \$2.5 million.

d. Florida also imposes a mortgage tax of 0.35%.

e. Plus various county recordation and transfer taxes.

f. Rate is 0.4%, plus a 14% surtax.

- g. Plus an added 1% if over \$1 million, and a mortgage recording tax of up to 1%. New York City imposes an additional 1% tax for mortgage recording and real estate transfers (more if over \$500,000), plus additional taxes for sales over \$2 million in New York City.
- h. Tennessee also imposes a mortgage recordation tax of 0.115%.
- i. Includes a 0.25% recordation tax on deeds and mortgages. Counties and cities may impose up to $\frac{1}{3}$ of that.
- j. Minnesota also imposes a mortgage registry tax of 0.23%.
- k. Oklahoma also imposes a mortgage registration tax of up to 0.1%.
- l. Alabama also imposes a mortgage filing tax of 0.15%.
- m. Georgia also imposes a mortgage tax (called an "intangible recording tax") of 0.3%.
- n. If the price is under \$600,000; up to 1% otherwise.
- o. Plus a surcharge of 0.2% (0.4% starting July 1, 2027) of value over \$100,000 for a principal residence, or \$200,000 if the buyer uses funds from some kinds of affordable housing programs. The surcharge (for the Clean Water Fund) is scheduled to end July 1, 2029.

Riverboat Gambling Taxes and Fees

Illinois gets three kinds of revenue from licensed riverboat gambling: wagering taxes, license fees, and an admission tax (although part of the proceeds of that tax are distributed to the locality where each boat docks). State law authorizes a total of 15 riverboat licenses. Ten are now active. The tenth license was awarded on December 22, 2008 to Midwest Gaming & Entertainment for a riverboat at Des Plaines, which opened in July 2011. Riverboats are allowed to conduct land-based gambling with approval from the Illinois Gaming Board. Administered by Illinois Gaming Board. (230 ILCS 10/1 ff.)

Rates and base:

1. Wagering tax:

Adjusted gross receipts	Rate
Up to \$ 25 million	15 %
50 million	22.5
75 million	27.5
100 million	32.5
150 million	37.5
200 million	45
Over 200 million	50

2. License fees:

- (a) \$250,000 nonrefundable application fee and renewal fee.
- (b) \$50,000 fee for background investigation costs.
- (c) \$5,000 annual gambling device supplier's fee.
- 3. Admission fee (for entire day's admission):
 - (a) \$2 per person if admissions in 2004 were not over 1 million.
 - (b) \$3 per person if admissions in 2004 were over 1 million, or the licensee was not conducting gaming in 2004.

(Admission fees to a riverboat operated on behalf of the state can be \$3 to \$5, based on how many persons were admitted to it the preceding year.)

History: The tax was enacted in 1990 at a flat rate of 20% of adjusted gross receipts. In 1997 it was changed to a graduated system with 5 rates. On July 1, 2002 the number of rates was expanded to 7, with a top rate of 50%. On July 1, 2003 the top rate became 70%. On July 1, 2005 it returned to 50%.

A 2005 act required any riverboat with over 1 million admissions in calendar year 2004 to pay an additional amount determined by how much its statutory "base amount" exceeds the tax liability. The requirement to pay that additional amount ended July 1, 2007.

Riverboats were first allowed to allow gambling while docked in 1999.

Illinois has 10 operating riverboats. They are listed on the next page by when they opened.

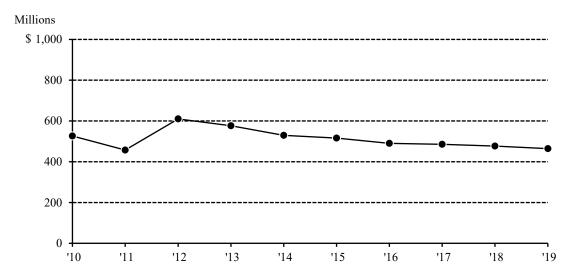
Location	Year and i	month opened
Alton	1991	September
Peoria	1991	November
Rock Island	1992	March
Joliet (Empress)	1992	June
Metropolis	1993	February
Joliet (Harrah's)	1993	May
Aurora	1993	June
East St. Louis	1993	June
Elgin	1994	October
Des Plaines	2011	July

A riverboat opened on the Mississippi River in June 1992 but closed in July 1997. A 2019 law authorized 5 more riverboats—in Danville; Waukegan; Rockford; a municipality located in one of six Cook County townships; and unincorporated Williamson County—plus a casino in Chicago. When one of them begins operating, a new tax on table games will take effect.

State revenue collected

Fiscal year	Receipts* (millions)	Change	Fiscal year	Receipts* (millions)	Change
2010	\$526.1	-4.9%	2015	\$516.5	-2.4%
2011	457.5	-13.0	2016	490.3	-5.1
2012	610.0	33.3	2017	485.2	-1.0
2013	576.7	-5.5	2018	477.0	-1.7
2014	529.2	-8.2	2019	464.3	-2.7

* Totals include revenue from the sale of the tenth riverboat license; those amounts were deposited in the General Revenue Fund. Those totals were: FY 2010, \$47.5 million; FY 2012, \$72.55 million; FY 2013, \$14.7 million; and for FYs 2014 through 2019, \$10 million each.



Distribution:

- 1. All regular wagering taxes and fees to the State Gaming Fund for distribution as follows:
 - (a) 5% of each boat's monthly adjusted gross receipts to the local government where it docks or is located (for the 3 new riverboats in Waukegan, Rockford, and a Cook County municipality authorized in 2019, surrounding localities also get shares of the 5%).
 - (b) Starting when the new riverboat authorized to operate in Cook County outside Chicago begins operations, and ending July 31, 2042, \$5 million annually to Des Plaines.
 - (c) 3% of receipts from racetracks allowing gaming outside Madison County to their host municipalities or counties. (Such receipts from a racetrack with gaming in Stickney are to be divided among three municipalities and the Stickney Public Health District; 5% of receipts from a racetrack with gaming in Collinsville are to be divided among three municipalities.)
 - (d) 2% of receipts from racetracks with gaming outside Madison County to the host county, for its criminal justice system or health care system.
 - (e) 5% of receipts from a racetrack with gambling authorized to be licensed in one of 7 townships in Cook County, to (a) the host government (2%) and (b) in accordance with regional capital development plans or equally among a number of communities for capital expenditures or public pension payments (3%).
 - (f) Amounts appropriated to the Illinois Gaming Board for administering and enforcing the Illinois Gambling Act and the Video Gaming Act; to the Departments of Revenue and State Police for enforcing the Illinois Gambling Act; and to the Department of Human Services to administer programs to treat problem gambling.
 - (g) 2% of AGR from a racetrack with gaming in Cook County; a Chicago casino; and a Cook County riverboat outside Chicago, to Cook County for improving its criminal justice system.
 - (h) All remaining amounts from racetracks with gaming to the Capital Projects Fund.
 - (i) Of receipts of (i) a riverboat that was licensed but not operating on January 1, 1998 and moves to a new location, (ii) a riverboat newly licensed after June 25, 1999, or (iii) the first riverboat gambling conducted on behalf of the state (whichever of those events occurred first): 2% of AGR to Cook County to improve criminal justice. (The law says that the General Assembly "shall" appropriate an equal amount from the General Revenue Fund to the Education Assistance Fund.)
 - (j) \$3 million to the Chicago State University Education Improvement Fund.
 - (k) \$66.36 million to the School Infrastructure Fund.
 - (1) Remainder of all regular taxes to Education Assistance Fund.
- 2. Fines and penalties to Education Assistance Fund.
- 3. Admission tax:
 - (a) \$1 to the municipality where the riverboat docks (or to the county if it docks in an unincorporated area).
 - (b) Remainder to the State Gaming Fund.

Note on distributions: Some distributions of tax revenue from racetracks that offer other forms of gaming, such as slots and table games, are listed in the "Riverboat Gambling Taxes and Fees" section of this publication because they are provided in the riverboat gambling law. Distributions that are exclusive to a Chicago casino are not included because that casino has not yet opened.

Other taxes on riverboat gambling

Federal: A federal tax of 0.25% applies to any wager allowed by state law. But the tax does not apply to a game in which all participants are present during the wagering, determination of winners, and distribution of prizes. (26 U.S. Code secs. 4401 and 4421)

Local: None are authorized by statute. The Illinois Constitution prohibits even home-rule units from licensing for revenue, or imposing taxes on occupations.

Other states' taxes

Although 23 other states license commercial casinos, only 5 (Indiana, Iowa, Louisiana, Mississippi, and Missouri) have riverboat casinos. Iowa's gross-receipts tax on riverboat casinos is 5% of the first \$1 million wagered; 10% of the next \$2 million; and 22% of any excess over \$3 million. An Iowa city or county hosting a riverboat can impose a 50¢ admission fee by referendum. Mississippi imposes fees based on monthly gross receipts: 4% of the first \$50,000, 6% of the next \$84,000, and 8% of any excess over \$134,000. It also collects annual fees based on the number of games conducted, plus a gambling tax of 3% of payments or credits to patrons. Local governments in Mississippi can also tax monthly gross receipts from riverboat gambling, at rates ranging from 0.4% of the first \$50,000 to 0.8% of any excess over \$134,000.

Louisiana imposes an annual license fee of \$50,000 in the first year of operation and \$100,000 in later years, plus 3.5% of net proceeds. It also collects a franchise fee of 18% of net proceeds (some riverboats in Orleans Parish pay 15% to 18% depending on net proceeds). Localities may charge admission fees up to \$2.50 (\$3 in two parishes). Indiana imposes six rates on riverboats with at least \$75 million in adjusted gross receipts: 15% of the first \$25 million in annual adjusted gross receipts (5% of those receipts if gross receipts in the previous year were under \$75 million); 20% of receipts over \$25 million up to \$50 million; 25% of receipts over \$50 million up to \$75 million; 30% of receipts over \$75 million up to \$150 million; 35% of receipts over \$150 million up to \$600 million; and 40% of receipts over \$600 million. All riverboats pay a supplemental tax of up to 4% of adjusted gross receipts (the maximum is 3.5%), based on their annual admissions and receipts. Missouri imposes taxes of 21% of adjusted gross receipts and \$2 per admission.

Sales and Use Taxes

The "sales" tax actually consists of two matching pairs of taxes:

- The retailers' occupation tax, and the use tax.
- The service occupation tax, and the service use tax.

The retailers' occupation tax is imposed on gross receipts of retailers from sales of tangible personal property in Illinois.

The use tax is imposed on persons who use tangible personal property in Illinois. If the property is bought from an Illinois retailer, the retailer collects the use tax and uses it to pay the retailers' occupation tax. A person who buys property out of state, paying a lower rate of sales tax than would be due here, and then uses it in Illinois is liable for the difference as use tax.

The service occupation tax and service use tax are similar to the retailers' occupation tax and use tax, but apply to tangible property received incident to buying a service. There is no tax on the charge for the service. For example, if a car is repaired, these taxes apply only to the prices of any replacement parts used, not to the labor.

If out-of-state sellers have offices or other facilities in Illinois, the Illinois Department of Revenue can require them to collect these taxes on their sales in Illinois. The state also requires out-of-state sellers that make many sales directly to Illinois buyers to collect tax on such sales (see "**History**" below for details). Administered by Department of Revenue. (35 ILCS 105/1 ff. (use tax); 120/1 ff. (retailers' occupation tax); 110/1 ff. (service use tax); and 115/1 ff. (service occupation tax))

Rate and base: 6.25% of the selling price (except on food and drugs, blended ethanol, biodiesel, and biodiesel blends, as described below). The state keeps the part equal to 5% of the selling price, and pays the remaining 1.25% to local governments as described below.

Retailers' occupation tax exemptions

A rate of only 1% applies to food to be consumed off the premises (excluding alcoholic beverages; soft drinks and candy as defined in the law; and food prepared for immediate consumption on the premises); medicines and medical appliances, including medical cannabis bought from a registered dispensary (but not nonprescription cleaning and grooming products); and modifications to automobiles used by persons with disabilities. That 1% goes to local governments. Municipalities and counties can exempt from this tax food that is sold below retail cost, for off-premises consumption, by a nonprofit organization that requires buyers to do community service as a condition of buying.

No sales tax applies to fuel that is mostly ethanol (such as E-85), or to blends with over 10% biodiesel content. That exemption is to continue through December of 2023. If the tax rate is reduced to only the 1.25% for local governments (as it was from July 1 to December 31, 2003), 100% of the sales price of blends with 1% to 10% biodiesel will be taxed.

The state's portion of the sales tax (equal to 5% of the sales price) on regular motor fuels and gasohol was suspended from July through December 2000. It was suspended from August 6, 2010 through August 15, 2010 on clothing items costing under \$100, and on school supplies.

Renting merchandise and using it in Illinois under a rent-to-buy contract is taxed at 6.25% of gross receipts. The tax does not apply to property that is required to be titled and registered with the state. Merchandise subject to this tax is exempt from sales tax.

The following *classes of items* are completely exempt from retailers' occupation tax:

- 1. Mandatory service charges to the extent they cover tips for persons directly involved in preparing, serving, hosting, or cleaning after a function for which the charges are imposed.
- 2. Farm chemicals.
- 3. New and used farm machinery (including farm wagons, trailers, and similar vehicles with gross weight up to 36,000 pounds, and apparatus for transporting or spreading chemicals) for production agriculture, or for state or federal agricultural programs; facilities to propagate, grow, or overwinter plants; and precision farm equipment such as soil sensors, computers, global positioning systems for soil testing and mapping, and equipment to collect data to formulate animal diets and farm chemicals.
- 4. Motor vehicles up to 8,000 pounds, recreational vehicles, and vans designed to carry 7 to 16 people, if they are to be rented out by a leasing company (see "Automobile Renting Occupation and Use Tax" on page 5).
- 5. Motor vehicles sold in Illinois to nonresidents and not titled in Illinois, for which drive-away permits are issued—if the state in which they will be titled has such an exemption for motor vehicles sold in it to Illinois residents. If it has no such exemption, a tax is imposed at a rate equal to that other state's tax on tangible personal property, but limited to the Illinois tax that would otherwise have been imposed.
- 6. Newsprint and ink.
- 7. All machinery, equipment, structures, and associated equipment of a coal gasification operation.
- 8. Legal tender, currency, medallions, or gold or silver coins issued by Illinois, the U.S., or any foreign country; or bullion.
- 9. Photoprocessing machinery and equipment, including repair and replacement parts.
- 10. Photoprocessing products sold for use in commercial motion pictures.
- 11. Semen used for artificial insemination of livestock for direct agricultural production.
- 12. Some kinds of thoroughbred and standardbred horses used for breeding and racing. (No claim for credit or refund was allowed for taxes paid from May 30, 2000 through January 1, 2008; but the exemption applies to all other periods after May 30, 1995.)
- 13. Machinery and equipment primarily used for manufacture or assembly of tangible personal property for sale or lease. Beginning July 1, 2017, this includes graphic arts machinery and equipment. It also includes production-related tangible personal property purchased after June 2019.
- 14. Building materials when used for real estate in a redevelopment project within an intermodal terminal facility area. (Such an area may be designated by a municipality for purposes of developing new and/or rehabilitating obsolete intermodal terminal facilities.)
- 15. Building materials when used for real estate for which an Enterprise Zone Building Materials Exemption Certificate has been issued.
- 16. Building materials for projects for which a High Impact Business Building Materials Exemption Certificate has been issued.
- 17. Building materials when used for real estate in a River Edge Redevelopment Zone certified by the Department of Commerce and Economic Opportunity.
- 18. Building materials incorporated into the planned Illiana Expressway.
- 19. Materials used in construction or maintenance of a community water supply operated by a nonprofit corporation having a water supply permit.

- 20. Tangible personal property bought by a public-facilities corporation to build or furnish a municipal convention hall, but only if legal title to the hall is transferred to the municipality without further payment by the municipality when the hall is completed or bonds issued by the corporation to finance the hall are retired.
- 21. Until July 1, 2023, coal and aggregate exploration mining, off-highway hauling, processing, maintenance, and reclamation equipment, including replacement parts and equipment, and including equipment purchased for lease, but excluding registered motor vehicles. (No claim for credit or refund was allowed for taxes paid from July 1, 2003 through August 16, 2013. But the exemption applies to all periods after July 1, 2013.)
- 22. Electricity delivered to customers by wire; natural or artificial gas delivered to customers by pipes; and water delivered to customers through pipes. (Machinery for generating or treating them is <u>not</u> exempt from taxation under exemption 13 above.)
- 23. Materials that will be used for building, remodeling, or rehabilitating the planned South Suburban Airport (as certified by the Department of Transportation).
- 24. Menstrual hygiene products.
- 25. Rented merchandise used in Illinois under a rent-to-buy contract for which the rental purchase agreement tax has been paid.
- 26. The value of traded-in tangible personal property—except that for traded-in motor vehicles, the value given over \$10,000 is taxable.

Sales in the following kinds of situations are also exempt:

- 1. Sales to government bodies; charitable, religious, and educational organizations; and nonprofit corporations organized to provide recreation to persons 55 or older.
- 2. Sales by a nonprofit organization for the benefit of persons 65 or older, if the organization did not buy the property for resale.
- 3. Isolated or occasional sales by persons other than retailers.
- 4. Occasional dinners of charitable, religious, or educational organizations.
- 5. Sales of property to interstate carriers for hire for use as rolling stock (trucks or trailers, aircraft, and watercraft) in interstate commerce, or to lessors under leases of at least 1 year executed or in effect at the time of purchase to interstate carriers for hire for use as rolling stock in interstate commerce. Motor vehicles over 16,000 pounds and trailers will qualify if the buyer certifies that they will be used by an interstate carrier for hire with an active U.S. DOT number and appropriate classification. Limousines will qualify if over half of their total trips are to transport people or property in movement that is part of an interstate trip.
- 6. Sales of fuel consumed or used in ships, barges, or vessels used primarily to transport persons or property on a river bordering Illinois, if the fuel is delivered while the ship, barge, or vessel is on that river.
- 7. Sales of jet fuel used in operating high-impact service facilities in enterprise zones where mail, freight, cargo, or other parcels are sorted, handled, and redistributed (effective for a period of at least 10 years to be determined by the Department of Commerce and Economic Opportunity).
- 8. Sales of tangible personal property if federal law exempts the buyer from paying use tax.
- 9. Sales of personal property to a nonprofit Illinois county fair association for fair use.
- 10. Sales of personal property by a teacher-sponsored student organization affiliated with a school.
- 11. Sales of machinery and equipment used for general maintenance and repair, or in-house manufacture, of exempt machinery and equipment. This included up to 5% of the selling price of production-related tangible personal property sold from July 1, 2007 through June 30, 2008 (no more than a total of \$10 million in exemptions may be given).

- 12. Sales of machinery to operate other equipment in a computer-assisted design (CAD) or computerassisted manufacturing (CAM) system.
- 13. Sales of repair and replacement parts, fuels, equipment, and supplies used in manufacturing processes, bought by a business certified by the Department of Commerce and Economic Opportunity and located in an enterprise zone.
- 14. Sales to nonprofit arts or cultural organizations, including music and dramatic-arts organizations, symphony orchestras and theatrical groups, local arts councils, visual arts organizations, and media arts organizations.
- 15. Sales of flowers by wire from outside Illinois for delivery by Illinois florists.
- 16. Sales of tangible personal property to a railroad, if transported out of Illinois for use elsewhere.
- 17. Personal property sold at school fundraising events sponsored by volunteer entities that are recognized by a school district.
- 18. Sales of property to be used for repair or rebuilding of aircraft at a maintenance facility operated by an interstate carrier, in a county of 150,000 to 200,000 that contained three enterprise zones at the end of 1990, if other criteria are met.
- 19. Sales to a public-facilities corporation for constructing or furnishing a municipal convention hall.
- 20. Sales of building materials to be incorporated into a qualified project under the Public-Private Partnership for Transportation Act.
- 21. Until July 1, 2022, sales to nonprofit hospitals that can show that the value of their charitable services at least equals the estimated property tax liability on their real estate if they were not tax-exempt.
- 22. Sales to qualifying data centers certified by the Department of Commerce and Economic Opportunity.

Use tax exemptions

The use tax does not apply to use of personal property that would be exempt from the retailers' occupation tax, or to the following kinds of property:

- 1. Property brought into the state for temporary use by a nonresident.
- 2. Property already taxed in another state, to the extent of the tax paid there.
- 3. Building materials temporarily stored in Illinois, if acquired by a registered combination retailer and construction contractor, either inside or outside Illinois, and used by incorporating it into realty outside Illinois.
- 4. Property acquired outside the state by a nonresident and used for at least 3 months before being brought into Illinois for use here.
- 5. Used property moved to Illinois by a business not formerly operating in Illinois, if the property was bought and used in the business outside Illinois for at least 3 months.
- 6. Motor fuel acquired outside Illinois and brought into the state in fuel supply tanks of locomotives engaged in freight hauling and passenger service in interstate commerce.

Service use and occupation tax exemptions

A rate of only 1% applies to food prepared for immediate consumption and transferred incident to a sale of service by a licensed hospital, nursing home, child-care facility, or facility for the intellectually disabled or developmentally disabled.

Service transactions involving provision of the following *kinds of property* are exempt from the service use and service occupation taxes:

- 1. Personal property taxable under the retailers' occupation or use tax, and tangible personal property offered for resale.
- 2. Personal property that is essential for providing service for or by any governmental body or charitable, religious, or educational organization, or a nonprofit corporation organized for the recreation of persons 55 or older. (To be exempt, a nonprofit hospital must show that the value of its charitable services at least equals its estimated property tax liability if its real estate were taxable. That provision ends July 1, 2022.)
- 3. Personal property that is essential for providing service by interstate carriers for hire for use as rolling stock in interstate commerce, or by lessors under leases for at least 1 year, executed or in effect at the time of purchase, to interstate carriers for hire as rolling stock moving in interstate commerce, if the buyer certifies that the carrier has an active U.S. DOT number and the appropriate classifications.
- 4. Property that is incorporated into other tangible personal property and sold in the regular course of business, or that is transported in interstate commerce to destinations outside Illinois.
- 5. Sales for the primary purpose of conveying news, with or without other information.
- 6. Property acquired outside the state and moved into Illinois for use as rolling stock in interstate commerce, if the buyer certifies that the carrier has a U.S. DOT number and the appropriate classifications.
- 7. Property that cannot be taxed under federal law.
- 8. Interim use of tangible personal property.
- 9. Property temporarily used in the state by nonresidents.
- 10. Property taxed in another state, but only to the extent of the tax paid there.
- 11. Property temporarily stored in the state for later use outside the state, or rented and used outside the state.
- 12. Property acquired outside the state at least 3 months before it is used in Illinois.
- 13. Machinery and equipment primarily used for manufacture or assembly of tangible personal property for sale or lease. Starting July 1, 2017, this includes graphic arts machinery and equipment. It also includes production-related tangible personal property bought after June 2019.
- 14. Mandatory service charges to the extent they cover tips for persons directly involved in preparing, serving, hosting, or cleaning after a function for which the charges are imposed.
- 15. New or used farm machinery for production agriculture, or for state or federal programs.
- 16. All machinery, equipment, structures, and associated apparatus of a coal gasification operation.
- 17. Motor vehicles designed to carry up to 10 people, if they are to be rented out by a leasing company.
- 18. Property used for repairing railroad equipment that is transported outside Illinois for use elsewhere.
- 19. Sale or transfer of property made on special order for an interstate carrier for hire that is received in Illinois, but is transported to and used outside Illinois.
- 20. Personal property bought by a nonprofit Illinois county fair association for fair use.
- 21. Personal property sold by a teacher-sponsored student organization affiliated with an elementary or secondary school.
- 22. Legal tender, currency, medallions, or gold or silver coins issued by Illinois, the U.S., or any foreign country; and bullion.
- 23. Photoprocessing machinery and equipment, including repair and replacement parts.
- 24. Machinery and equipment used for general maintenance and repair, or in-house manufacture, of exempt machinery and equipment.
- 25. Machinery used to operate other equipment in a computer-assisted design (CAD) or computerassisted manufacturing (CAM) system.

- 26. Proceeds from sales of personal property by nonprofit organizations organized to benefit people over 65.
- 27. Sales to nonprofit music or dramatic-arts organizations that regularly present live performances.
- 28. Photoprocessing products used in commercial motion pictures.
- 29. Materials used in the construction or maintenance of a community water supply operated by a nonprofit corporation that has a water supply permit.
- 30. Sales to a public-facilities corporation for constructing or furnishing a municipal convention hall.
- 31. Tangible personal property bought by a public-facilities corporation to build or furnish a municipal convention hall, but only if legal title to the hall is transferred to the municipality without further payment by the municipality when the hall is completed or bonds issued by the corporation to finance the hall are retired.
- 32. Until July 1, 2023, coal and aggregate exploration mining, off-highway hauling, processing, maintenance, and reclamation equipment, including replacement parts and equipment, and including equipment purchased for lease, but excluding registered motor vehicles.
- 33. Menstrual hygiene products.
- 34. Tangible personal property transferred to a purchaser who is exempt from service tax under federal law.

History:

	Year	Rate
A retailers' occupation tax was enacted	1933	2 %
in 1933 at an initial rate of 2%.	1935	3
	1941	2
A use tax was added in 1955, and both	1955	2.5
rates were set at 2.5%.	1959	3
The service use and service occupation	1961	3.5
taxes were added in 1961.	1967	4.25
	1969	4
	1984	5
	1990	6.25*

* The 6.25% is a combined state-local rate. The state keeps 80% (the first 5¢ per \$1.00), and transfers the other 20% (1.25¢ per \$1.00) to local governments. See "Distribution" on page 118k.

Rates of sales and use taxes on food and drugs were reduced from 4% to 3% on January 1, 1980, and from 3% to 2% on January 1, 1981. All food not for consumption on the premises, along with all drugs, were completely exempted from state sales and use taxation on January 1, 1984. When the combined state-local rate of 6.25% took effect in 1990, a 1% state tax was imposed on food and drugs; proceeds are transferred to local governments.

A 2003 act created the Aircraft Use Tax on the sale of airplanes. (35 ILCS 157/10-1 ff.) Its rate is 6.25% of the selling price, of which 1.25% is deposited into the Local Government Distributive Fund and the remainder to the General Revenue Fund.

A 2004 act created the Watercraft Use Tax (35 ILCS 158/15-1 ff.) at 6.25% of the price of watercraft acquired by gift, transfer, or purchase. Proceeds go 20% to the State and Local Sales Tax Reform Fund, and 80% to the General Revenue Fund. (Leased or rented watercraft are tangible personal property subject to the retailers' occupation tax.)

A tax amnesty program in fiscal year 2004 allowed taxpayers to pay outstanding tax liabilities without penalty or interest; collections totaled \$101,358,086. An amnesty in fiscal year 2011 collected \$183,627,055.

Effective September 1, 2009, candy was excluded from the definition of "food for human consumption that is to be consumed off the premises where it is sold," and products such as soap, shampoo, tooth-paste, and sunscreen were excluded from the definition of "nonprescription medicines and drugs," so they are taxed at 6.25% rather than 1%.

A 2010 act allowed individuals with annual use tax liability up to \$600 to report and pay it at the same time as they pay individual income tax. The act also established a use tax amnesty program from January 1, 2011 through October 15, 2011. During that time, interest and penalties were abated on payments of use tax liabilities from individuals incurred from July 1, 2004 through December 31, 2010.

A sales tax holiday from August 6 through 15, 2010 temporarily suspended the state's portion of the sales tax on items of clothing costing under \$100, and on school supplies.

Beginning July 1, 2011, a retailer was considered to have a place of business in Illinois, and thus had to collect sales tax for the state, if the retailer had a contract with a person in Illinois (1) under which the person referred potential customers to the retailer by a website link in return for commissions or (2) under which the retailer sold the person's products or similar products and the person received commissions. This applied only if gross receipts to the retailer from all sales under either type of contract exceeded \$10,000 per year. But the Illinois Supreme Court invalidated that requirement in 2013. It said the requirement was a discriminatory tax on electronic commerce within the meaning of the federal Internet Tax Freedom Act, and thus unenforceable. A 2014 law enacted in response to that decision said that a retailer is considered to have a place of business in Illinois if the retailer has a contract with a person in Illinois, under which the person receives commissions for referring potential customers to the retailer by providing promotional codes or other methods allowing the retailer to track purchases referred by that person. Examples in the law of such mechanisms were an Internet link and promotional codes distributed by hand, mail, or broadcast media. Like the original law, this one applied only if gross receipts to the retailer from all sales under such a contract exceeded \$10,000 per year. That law was repealed in 2019.

From October 1, 2018 through June 30, 2020, an out-of-state seller of tangible personal property to Illinois buyers is deemed to have an Illinois place of business if it has (1) cumulative gross receipts from such sales of at least \$100,000, or (2) 200 or more separate transactions for such sales (in each case apparently in the last 12 months). Retailers meeting either threshold must collect Illinois use tax and file returns for that year. Starting in 2021, such retailers must collect state sales tax *and* any locally imposed sales taxes that are administered by the Department of Revenue.

Starting in 2021, a "marketplace facilitator" that facilitates online sales under an agreement with a seller (such as eBay) is considered to be the retailer of each sale made on the marketplace, and thus must collect state sales tax on those sales, if (1) cumulative gross receipts from sales to Illinois purchasers by the

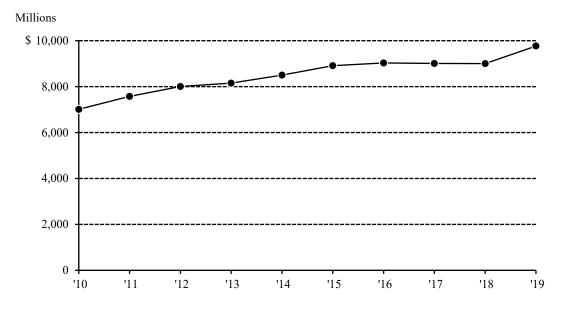
marketplace facilitator and by marketplace sellers are at least \$100,000, or (2) the marketplace facilitator and marketplace sellers cumulatively enter into 200 or more separate transactions for such sales.

A 2013 law authorized medical cannabis purchases from registered dispensing organizations. Such purchases are taxed as purchases of "prescription and nonprescription medicines and drugs" at a rate of 1%.

A 2017 law ended the gasohol exemption early, but extended the exemptions for majority-blend ethanol and biodiesel blends with more than 10% biodiesel content. A partial exemption for biodiesel blends with 1% to 10% biodiesel content ended December 31, 2018.

Fiscal year	Receipts (millions)	Change	Fiscal year	Receipts (millions)	Change
2010	\$7,013.3	-6.1%	2015	\$8,910.8	4.8%
2011	7,573.3	8.0	2016	9,031.8	1.4
2012	8,004.5	5.7	2017	9,010.9	-0.2
2013	8,154.7	1.9	2018	9,005.7	-0.1
2014	8,504.5	4.3	2019	9,767.2	8.5

State revenue collected



Distribution:

- 1. 80% of net revenue from 6.25% sales tax as follows:
 - (a) 1.75% to the Build Illinois Fund.
 - (b) 3.8% to the Build Illinois Fund to retire bonds.
 - (c) 80% of net tax revenue on Illinois coal bought by a new electric generating facility that received state financial aid, to the Energy Infrastructure Fund (for the first 25 years that the facility buys Illinois coal).
 - (d) 5% of sales and use tax cash receipts collected during the previous fiscal year by the Illinois Department of Revenue's Audit Bureau to the Tax Compliance and Administration Fund, to fund additional auditors and compliance personnel at the Department.
 - (e) 25% reserved for transfer to the Common School Special Account Fund.

- (f) 80% of net revenue from sales of products that were taxed at 1% until September 1, 2009 and then began to be taxed at 6.25%, to the Capital Projects Fund.
- (g) 80% of net revenue from sales of sorbents used in Illinois in sorbent injection as used to comply with the Environmental Protection Act or the federal Clean Air Act (up to \$2 million per year), to the Clean Air Act Permit Fund.
- (h) Beginning July 1, 2013, the deficit in the Underground Storage Tank Fund in the previous year (up to \$18 million per year), to the Underground Storage Tank Fund.
- (i) Beginning July 1, 2015, \$6 million per year to the State Crime Laboratory Fund.
- (j) ³/₃₂ of net revenue from counties and municipalities that have Downstate mass transit districts, to the Downstate Public Transportation Fund.
- (k) ³/₃₂ of net revenue from Madison, Monroe, and St. Clair Counties, to the Downstate Public Transportation Fund.
- (1) Remainder to the General Revenue Fund (25% is reserved for General Revenue Fund transfers to the Common School Fund).

In addition to those transfers of money from state sales tax revenues, the law calls for the state to match the following amounts of sales tax (and real estate transfer tax) collected by Chicago or the RTA, by depositing matching amounts in the Public Transportation Fund, which supports the RTA exclusively:

- (a) 25% of net revenue from (i) 80% of the proceeds of a 1.25% tax in Cook County; (ii) 75% of the proceeds of a 1% tax in Cook County; and (iii) one-third of the proceeds of a 0.75% tax in the collar counties, to the Public Transportation Fund.
- (b) 5% of net revenue collected from the total RTA sales tax (and 5% of revenue transferred to the Chicago Transit Authority from Chicago's real estate transfer tax) to the Public Transportation Fund.
- (c) 25% of net revenue from (i) 20% of the proceeds from a 1.25% RTA sales tax in Cook County; (ii) 25% of the proceeds from a 1% RTA sales tax in Cook County; (iii) one-third of the proceeds from a 0.75% RTA sales tax in the collar counties; and (iv) 25% of revenue transferred to the Chicago Transit Authority from Chicago's real estate transfer tax, under an intergovernmental agreement to be made, to the Public Transportation Fund.
- 2. 16% of net proceeds of the 6.25% sales tax to the Local Government Tax Fund.
- 3. 4% of net revenue from the 6.25% sales tax to the County and Mass Transit Fund.

Additional amounts specified by law are to be deposited in the Build Illinois Fund and the McCormick Place Expansion Project Fund. Some revenue from sales and use taxes; the 1% tax on food and medicine; and the separate Watercraft Use Tax go to the State and Local Sales Tax Reform Fund (although part of that money is then transferred to local governments).

Starting July 1, 2021, the Department of Revenue is to deposit rising percentages of the net revenues from sales taxation of motor fuel and gasohol into the Road Fund, reaching 80% of those amounts on July 1, 2025.

The Department of Revenue by law also collects 1.5% or 2% of the revenue from sales taxes that it collects on behalf of municipalities, for the Tax Compliance and Administration Fund.

Other taxes on sales

Federal: None.

Local:

Goods other than food and drugs:

Illinois law authorizes local governments to impose sales taxes, subject to the following rate restrictions:

Home-rule units	0.25% or more in 0.25% increments (no statutory limit)
Non-home-rule municipalities	0.25%, 0.50%, 0.75%, or 1.0% for property tax relief or public infrastructure (and if the tax is approved on or after July 14, 2010, for municipal operations until July of 2030)
Regional Transportation Authority (RTA)	1.00% limit in Cook County; 0.75% limit in DuPage, Kane, Lake, McHenry, and Will Counties
DuPage County Water Commission	0.25% limit
Metro East Transit District	0.25% limit (any county in the District may impose an additional 0.5% by referendum)
Metro East Park and Recreation District	0.1% limit

Current rates of home-rule units, and numbers of units imposing them, are:

2.50%	5	municipalities (Bloomington, Carbondale, Mt. Vernon, Normal, and
		Springfield)
2.25	1	municipality (Danville)
2.00	9	municipalities
1.75	10	municipalities and Cook County
1.50	23	municipalities
1.25	21	municipalities, including Chicago
1.00	85	municipalities
0.75	21	municipalities
0.50	12	municipalities
0.25	4	municipalities

The RTA and DuPage County Water Commission impose the maximum rates allowed. The Madison County Metro East Transit District imposes 0.25%, and the St. Clair County Metro East Transit District imposes 0.75%. Madison and St. Clair Counties also impose the Metro East Park and Recreation District tax at 0.1%. The Department of Revenue collects these local taxes on top of the state's 6.25% tax.

The Illinois Municipal Code authorizes non-home-rule municipalities by referendum to tax sales, except of food and drugs, for public infrastructure and/or property tax relief at rates of 0.25%, 0.50%, 0.75%, or 1.0%. Proceeds of such a tax approved on or after July 14, 2010 may also be used for municipal operations through 2020. The Illinois Department of Revenue collects those taxes for the municipalities imposing them. (65 ILCS 5/8-11-1.1 and 5/8-11-1.3) Over 150 municipalities impose such taxes. A provision intended specifically for East Peoria allows it to impose a sales tax in 0.25% increments (65 ILCS 5/8-11-1.6); it imposes 1.75%.

Any county by referendum may impose a sales tax, except on food and drugs, in 0.25% increments for public safety, public facility, mental health, substance abuse, or transportation purposes. The Illinois Department of Revenue collects those taxes. (55 ILCS 5/5-1006.5) At least 44 counties impose them.

Any county (except Cook) by referendum may impose a sales tax in 0.25% increments up to 1%, except on food and drugs, for (1) school facility purposes, and/or (2) school resource officers and mental health professionals. Fifty-six counties impose the tax, each at a 1% rate. The Illinois Department of Revenue collects these taxes. (55 ILCS 5/5-1006.7)

A municipality may designate an area as a business district and, if the area is deemed blighted and unlikely to be developed without assistance, impose a sales tax within the district, except on food and drugs, in 0.25% increments up to 1%, to fund planning and projects in the district. The Illinois Department of Revenue collects these taxes. (65 ILCS 5/11-74.3-6(b) and (c))

A flood prevention district (authorized to be formed by Madison, Monroe, and St. Clair Counties) may by ordinance impose a sales tax, except on food and drugs, of 0.25% for up to 25 years if the district board determines that an emergency exists regarding levee repair or flood prevention. Proceeds are to be used to pay the costs of emergency levee repair and flood prevention, and to repay bonds issued for these purposes. Each of those counties currently imposes the tax, which the Illinois Department of Revenue collects. (70 ILCS 750/25)

A municipality or county that has established a STAR (<u>Sales Tax and Revenue</u>) bond district may impose a sales tax, except on food and drugs, in 0.25% increments up to 1% on sales in the STAR bond district. Revenues may be used to pay off STAR bonds. The Illinois Department of Revenue collects such taxes. (50 ILCS 470/31(b) and (c))

Food and drugs:

The state collects a 1% tax on sales of food for consumption off the premises; food served in hospitals and nursing homes incident to providing other services; prescription and nonprescription drugs; and medical appliances. This tax is collected by the Department of Revenue and paid into the Local Government Tax Fund for distribution to municipalities and counties. The state does not keep any of this revenue. In addition, Chicago is authorized to levy a tax on soft drinks to be collected by the state; and the state collects sales taxes on food and drugs for three transit districts. The Regional Transportation Authority imposes the maximum rates allowed. The St. Clair County Mass Transit District collects 0.75%, and the Madison County Mass Transit District collects 0.25%.

Chicago (soft drinks only)	0.25% or more in 0.25% increments (3.0% limit)
Regional Transportation Authority (RTA)	1.25% limit in Cook County 0.75% limit in DuPage, Kane, Lake, McHenry, and Will Counties
Metro East Transit District	0.25% limit (any county in the District may impose an additional 0.5% by referendum)

A home-rule unit that does not impose a sales tax may tax gross receipts from the sale of alcoholic beverages, soft drinks, and food for immediate consumption. The tax may not be collected within more

than 1 square mile, and must have the written consent of at least three-fourths of the operators of businesses to be taxed. It may be imposed in 0.25% increments up to 2%, for up to 25 years. Proceeds may be used for parking facilities in the area taxed. These taxes are administered by the municipalities imposing them.

Other taxes up to 1% are authorized for specific purposes for Belvidere and Collinsville, and for Boone County.

Use tax:

The increase in the general sales tax rate from 5% to 6.25% also increased collections of use tax by one-fourth $(1.25 \div 5)$. That additional revenue is distributed as follows:

- 1. 20% to Chicago.
- 2. 10% to the RTA Occupation and Use Tax Replacement Fund.
- 3. 0.6% to the Madison County Mass Transit District.
- 4. \$37.8 million to the Build Illinois Bond Account Fund (through fiscal year 2025).
- 5. The remainder to the Local Government Distributive Fund (distributed based on population to local governments other than Chicago).

Restaurants:

The Metropolitan Pier and Exposition Authority is authorized to impose a 1% retailers' occupation tax on restaurant and carryout food in the area of Chicago bordered by the Stevenson Expressway on the south, Ashland Avenue on the west, Diversey Avenue on the north, and Lake Michigan on the east; and at O'Hare and Midway Airports.

The following tables list rates collected in each locality or area. It excludes county taxes for public safety or school facilities; business district taxes; and flood prevention district taxes, as described above.

Items except food and drugs

	Chicago	Suburban Cook Co.	Other collar	Down- state	St. Clair	Madi- son
State Municipal* County County home-rule RTA	5.00% 1.00 0.25 1.75 1.00	5.00% 1.00 0.25 1.75 1.00	5.00% 1.00 0.25 - 0.75	5.00% 1.00 0.25	5.00% 1.00 0.25	5.00% 1.00 0.25
Metro East Transit Metro East Park	-	-	-	-	0.75†	0.25†
and Recreation City home-rule [△]	1.25	0.50- 2.00	0.25- 2.00	0.25- 2.50	0.10 0.25- 1.50	0.10 1.00- 1.50
Totals	10.25%	9.00- 11.00%	7.00- 9.00%	6.25- 8.75%	7.10- 8.60%	6.60- 8.10%

* Proceeds of the 1% tax go to municipalities, or to counties for sales in unincorporated areas.

[†] The Metro East Transit District sales tax is levied only in townships that are part of the District.

 Δ In 0.25% increments.

Food and drugs

	Chicago	Suburban Cook Co.	Other collar	Down- state	St. Clair	Madi- son
State Municipal* County	- 1.00% -	- 1.00% -	- 1.00% -	- 1.00% -	- 1.00% -	- 1.00% -
County home-rule RTA Metro East Transit	1.25	1.25	0.75	- -	- 0.75†	- 0.25†
Totals	2.25%	2.25%	1.75%	1.00%	1.75%	1.25%

* Revenues from the 1% tax go to municipalities, or to counties for sales made in unincorporated areas.

[†] The Metro East Transit District sales tax is levied only in townships that are part of the District.

Comparison of states' taxes

Only five states do not impose general sales taxes: Alaska, Delaware, Montana, New Hampshire, and Oregon.

Basic (statewide) rates in the states with general sales taxes are shown below.

Rate	States
7.25 %	California*
7.0	Indiana, Mississippi, Rhode Island, and Tennessee
6.875	Minnesota
6.85	Nevada*
6.625	New Jersey
6.5	Arkansas, Kansas, and Washington
6.35	Connecticut [†]
6.25	Illinois, Massachusetts, and Texas
6.10	Utah [*]
6.0	Florida, Idaho, Iowa, Kentucky, Maryland, Michigan, Pennsylvania, South Carolina,
	Vermont, and West Virginia
5.75	Ohio
5.6	Arizona
5.5	Maine and Nebraska
5.3	Virginia*
5.125	New Mexico
5.0	North Dakota, and Wisconsin
4.75	North Carolina
4.5	Oklahoma and South Dakota
4.45	Louisiana
4.225	Missouri
4.0	Alabama, Georgia, Hawaii, New York, and Wyoming
2.9	Colorado

* Includes rates imposed statewide to support local governments in California (1.25%), Nevada (2.25%), Utah (1.25%), and Virginia (1%).

† Connecticut's rate on some "luxury goods" is 7.75%.

Tire User Fee

The fee is imposed on the retail sale of new or used tires (except tires sold by mail; tires sold already mounted on a vehicle; and reprocessed tires). Administered by Department of Revenue. (415 ILCS 5/55.8)

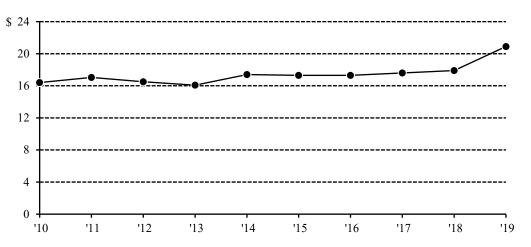
Rate and base: \$2.50 per tire sold.

History: The fee was first imposed on July 1, 1992 at \$1 per tire. In 2003 it was raised to \$2, and a 50¢ fee for the Emergency Public Health Fund was added. The 50¢ fee was to end in 2008, but in 2007 it was made permanent.

State revenue collected

Fiscal year	Receipts (millions)	Change	Fiscal year	Receipts (millions)	Change
2010	\$16.4	0.0%	2015	\$17.3	-0.6%
2011	17.0	3.9	2016	17.3	0.0
2012	16.5	-3.1	2017	17.6	1.7
2013	16.1	-2.6	2018	17.9	1.7
2014	17.4	8.2	2019	20.9	16.8

Millions



Distribution:

- 1. 10¢ kept by seller if returns are filed on time.
- 2. 10¢ transferred to the General Revenue Fund.
- 3. 50¢ to the Emergency Public Health Fund.
- 4. Remaining \$1.80 to the Used Tire Management Fund.

Other taxes on tires

Federal: A tax applies to heavy-duty tires (with maximum rated load capacity over 3,500 pounds), in most cases at 9.45¢ per 10 pounds over that capacity. It is to expire October 1, 2022. (26 U.S. Code sec. 4071)

Local: Chicago imposes a \$1 fee on each new tire sold at retail, except by mail order or as part of a vehicle. The city uses the proceeds to pay costs of regulating used tires and their effects. (Chicago Municipal Code, sec. 3-55-030)

Comparison of states' taxes

State 7	ax per	tire
Alaska Illinois	\$2.50 2.50	(\$5 if tire is spiked)
New York*	2.50	(expires December 31, 2022)
Oklahoma*	2.50	(if up to $19\frac{1}{2}$ inches in diameter; \$3.50 if larger; \$1 per motorcycle tire; for agricultural tires, the greater of \$2.50 or 5¢ per pound)
Arkansas	2.00	(\$5 per truck tire)
Delaware	2.00	
Kentucky	2.00	(expires June 30, 2020)
Louisiana	2.00	(\$5 per medium truck tire; \$10 per off-road tire)
South Carolina	2.00	
California*	1.75	
New Jersey*	1.50	
Tennessee	1.35	
Alabama	1.00	
Florida*	1.00	
Georgia	1.00	(falling to 38¢ on July 1, 2020; expires June 30, 2022)
Maine	1.00	
Mississippi	1.00	(\$2 if tire is at least 24 inches in diameter)
Nebraska*	1.00	
Nevada	1.00	
Ohio	1.00	(expires July 1, 2020)
Pennsylvania	1.00	
Utah	1.00	(for tire up to $24\frac{1}{2}$ inches in diameter)
Washington	1.00	
Maryland*	0.80	(the Board of Public Works sets the fee, up to \$1.00)
Colorado	0.55	
Missouri	0.50	(expires December 31, 2025)
Rhode Island	0.50	
Virginia	0.50	
New Mexico	0.375	
Indiana*	0.25	wheel on a bus)
Kansas*	0.25	
South Dakota	0.25	(charged at vehicle registration, up to \$1 per vehicle)
Arizona*		2% of price; limited to \$2 per tire (\$1 per tire on a motor vehicle if tire
North Carolina		price is not stated separately, such as in sales from automobile makers) 2% of price of tire with diameter up to 20 inches; 1% if larger
		270 or price of the with diameter up to 20 menes, 170 marger

* These states appear to impose the fees on tires sold mounted on motor vehicles, as well as on replacement tires.

Vehicle Use Tax

This tax is imposed on each motor vehicle given, transferred, or sold between private parties. Administered by Department of Revenue. (625 ILCS 5/3-1001 ff.)

Rate and base:

1. Vehicle valued under \$15,000:

Years since model year	Tax	Years since model year	Tax
Up to 1	\$390	7	\$80
2	290	8	65
3	215	9	50
4	165	10	40
5	115	over 10	25
6	90		

2. Vehicle valued at \$15,000 or more:

Sale price	Tax	Sale price	Tax
\$15,000-19,999	\$ 750	\$25,000-29,999	\$1,250
20,000-24,999	1,000	30,000+	1,500

- 3. \$15 for a motor vehicle sold or transferred among immediate family members; in administering an estate (except transfer to a surviving spouse); or in reorganizing a business with no change in beneficial ownership.
- 4. \$25 for a motorcycle, motor-driven cycle, or moped.

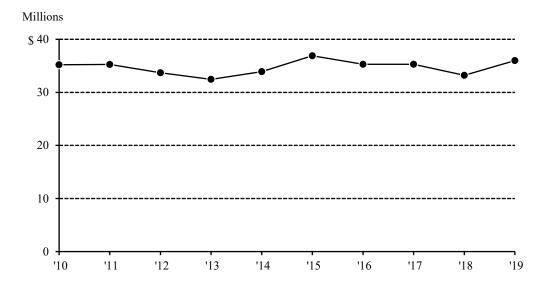
Exemptions:

- 1. Vehicles taxable under the use tax.
- 2. Vehicles bought and used by government agencies, or by a society, association, foundation, or institution organized and operated exclusively for charitable, religious, or educational purposes.
- 3. Vehicles sold after issuance of junking certificates.
- 4. Vehicles transferred to a surviving spouse.
- 5. Vehicles for on-farm use only.

History: The tax was enacted in 1979 at \$30 per vehicle. In 1981 motor vehicles over 5 years old were exempted. In 1985 the rate was changed to 5% of the selling price for vehicles up to 10 years old. The current rates, based on vehicle age and selling price, took effect in 1988. The tax will be discontinued when there are enough proceeds to retire the Build Illinois bonds. A tax amnesty program in fiscal year 2004 allowed taxpayers to pay outstanding tax liabilities without penalty or interest. Collections totaled \$183,589. A fiscal year 2011 amnesty collected nothing.

Fiscal year	Receipts (millions)	Change	Fiscal year	Receipts (millions)	Change
2010	\$35.2	9.0%	2015	\$36.9	8.8%
2011	35.3	0.2	2016	35.3	-4.3
2012	33.7	-4.5	2017	35.3	0.0
2013	32.4	-3.7	2018	33.2	-5.9
2014	33.9	4.5	2019	36.0	8.4

State revenue collected



Distribution: \$5 million per year to the Build Illinois Fund; remainder to the General Revenue Fund.

Other taxes on vehicle use

Federal: None.

Local: No local tax is authorized by statute, but a home-rule unit probably could impose one.

Other states' taxes

Other states usually tax sales of motor vehicles between private parties at the same rates as other sales.

Video Gaming Tax and License Fees

The state gets two kinds of revenue from licensed video gaming terminals: license fees, and the video gaming terminal tax. Terminals covered include those that, upon insertion of cash, electronic cards, or vouchers, play or simulate play of a video game (including video poker, line up, and blackjack) using a video display or microprocessors, in which a player may receive free games or credits redeemable for cash. Such terminals do not include those that directly dispense cash or tokens, or are for amusement only. They are authorized at for-profit and nonprofit alcoholic beverage establishments (except race-tracks and riverboats); fraternal and veterans' establishments; and large truck stops. Administered by Illinois Gaming Board. (230 ILCS 40/1 ff.)

Rate and base:

1. Video gaming terminal license fees (annual):

Manufacturer	\$10,000
Distributor	10,000
Operator	5,000
Supplier	2,000
Technician	100
Establishment	100
Terminal	100
Terminal handler	100

2. Video gaming terminal tax: 30% of net terminal income (gross revenue minus prizes paid); 35% of net terminal income from video gaming at the Illinois State Fair and DuQuoin State Fair. An additional tax of 3% of net terminal income was imposed beginning July 1, 2019, and a further 1% tax will be imposed beginning July 1, 2020.

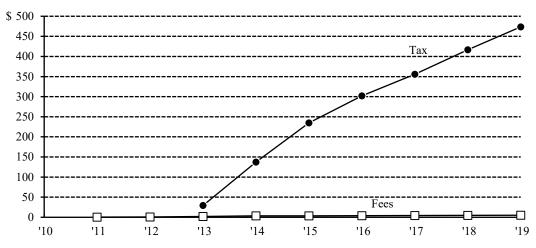
History: The 30% tax took effect July 13, 2009. Some license revenue was collected in fiscal years 2011 and 2012. But video gaming operations were not authorized until October 9, 2012, and many locations first offered it in fiscal year 2014. A 2019 law added the 3% and 1% taxes, and the taxes on video gaming at the state fairs.

State revenue collected

	Terminal license fees		Termin	nal tax
Fiscal	Receipts		Receipts	
year	(millions)	Change	(millions)	Change
2011	\$0.5	∞	_	-
2012	0.7	49.3%	-	-
2013	1.9	167.3	\$ 29.3	∞
2014	3.5	79.9	137.3	367.9%
2015	3.6	2.9	234.8	71.0
2016	3.9	8.3	301.9	28.6
2017	4.2	7.7	355.6	17.8
2018	4.7	11.9	416.6	17.2
2019	5.1	8.5	473.7	13.7

 ∞ (the symbol for infinity) for FYs 2011 and 2013 reflects the fact that collections rose from zero in the preceding years.





Distribution:

- 1. License fees: State Gaming Fund.
- 2. Video gaming tax from the 30% tax:
 - (a) Five-sixths to the Capital Projects Fund.
 - (b) One-sixth to the Local Government Video Gaming Distributive Fund for distribution to counties and municipalities that have video gaming.
- 3. Video gaming tax from the additional 3% and 1% tax: Capital Projects Fund.
- 4. Video gaming from State Fair operations: State Fairgrounds Capital Improvements and Harness Racing Fund.

Other taxes on video gaming

Federal: The federal tax of 0.25% of the amount of any wager allowed by state law does not apply to wagers placed in a coin-operated device, or to any amount paid in lieu of inserting a coin, token, or similar object into such a device. (26 U.S. Code subsec. 4402(2))

Local: No tax is authorized by statute. Home-rule units may be prohibited from collecting license fees due to the restriction on licensing for revenue in the Illinois Constitution, Art. 7, subsec. 6(e). A tax on net income of video gaming terminal operators probably would be invalid under the same provision, as an occupation tax. However, sections of the Illinois Municipal Code and Counties Code have been interpreted in Illinois cases as authorizing home-rule unit license fees on video gambling machines. (65 ILCS 5/8-11-6a, item (7); 55 ILCS 5/5-1009, item (7); see *Accel Entertainment Gaming, LLC v. Village of Elmwood Park*, 2015 IL App (1st) 143822, 46 N.E.3d 1151, ¶¶ 54 to 62 and 72 to 73, leave to appeal denied 48 N.E.3d 1091; *Illinois Coin Machine Operators Ass 'n v. Cook County*, 2015 IL App (1st) 150547, 46 N.E.2d 293, ¶¶ 51 to 60; and *Midwest Gaming and Entertainment, LLC v. Cook County*, 2015 IL App (1st) 142786, 39 N.E.3d 286, leave to appeal denied 42 N.E.2d 371)

A non-home-rule unit may not charge a fee exceeding \$25 per year for operation of a video gaming terminal (except that Rockford may charge up to \$250). (230 ILCS 40/65) Although municipalities and counties (as to unincorporated areas) may not tax video gaming, they may prohibit it by ordinance. About 120 municipalities and counties do not allow video gaming—either by specific ordinance, or because they have no facilities eligible for a license (such as because they are "dry").

Other states' taxes

At least 38 other states authorize electronic gaming devices; but only 7 allow them at establishments other than racetracks or casinos. Louisiana allows video draw poker devices in restaurants, bars, taverns, cocktail lounges, clubs, hotels, motels, and large truck stops. It charges \$250 annually per machine (\$1,000 per machine at truck stops), and takes 26% to 32.5% of net machine revenue in taxes, depending on the machine location. Montana authorizes video poker, keno, and bingo machines in establishments licensed for alcohol and gambling. The annual fee is \$240 per machine, and the state collects 15% of gross machine income. In Nevada, video gaming and slot machines are allowed in places for which slot machine operation is incidental to the primary business, such as bars, taverns, grocery stores, drugstores, convenience stores, and liquor stores. Operators must pay \$250 annually per machine, plus additional fees based on the type of license and number of machines. The state takes a percentage of monthly gross income from gambling: 3.5% of the first \$50,000; 4.5% of the next \$84,000; and 6.75% of income over \$134,000.

Oregon authorizes video lottery machines in alcoholic beverage establishments. The annual fee is \$135 per terminal—plus \$50 per terminal if annual net receipts at the location are over \$104,000, and an additional \$75 per terminal if receipts are over \$260,000. The state has two options for retailers to retain a portion of net receipts: one with three tiers and the other with four. Under those options, the state takes between 11% and 78% or between 11% and 72.5%, depending on annual net receipts. Pennsylvania allows video poker, reel games, and black jack at large truck stops. Terminal operators must pay \$5,000 annually, plus \$250 per terminal that is added after paying the annual fee. The state takes 42% of gross terminal revenue. In South Dakota, bars and lounges may have video lottery machines, and each operator must annually pay the greater of \$100 per machine or \$1,000. The state takes half of net machine income. Finally, West Virginia allows video lottery at private clubs, some beer establishments, and veterans' or fraternal organizations. The annual fee is \$1,000 per terminal; the state also takes 30% to 50% of net income from video lottery, depending on the amount of income.