Illinois TAX HANDBOOK for Legislators

23rd Edition July 2007





JOINT COMMITTEE ON LEGISLATIVE SUPPORT SERVICES

Senate Republican Leader

& Chairman
President of the Senate
Speaker of the House
Sen. Frank Watson
Sen. Emil Jones, Jr.
Rep. Michael J. Madigan

House Republican Leader Rep. Tom Cross

LEGISLATIVE RESEARCH UNIT

Co-Chairperson Rep. Sara Feigenholtz
Co-Chairperson Sen. Larry K. Bomke
Executive Director Patrick D. O'Grady

Senators

John O. Jones

Dan Kotowski

Edward D. Maloney

Dale Risinger

Ira I. Silverstein

Representatives

Constance A. "Connie" Howard

Susana A. Mendoza

James H. "Jim" Meyer

Chapin Rose

Ed Sullivan, Jr.

The Legislative Research Unit is the central research agency for the General Assembly. A board of 12 legislators, appointed by the Joint Committee on Legislative Support Services, supervises its operations.

A staff of researchers handles inquiries from legislators, legislative committees, and partisan staff. The staff's areas of expertise include law generally, science and technology, taxation, education, local government, economics and fiscal affairs, and the political and social history of Illinois.

Prepared by
Nicole Lisk, Senior Research Associate
Layout by
Dianna Jones, Graphic Artist

Illinois Tax Handbook for Legislators, 2007

TWENTY-THIRD EDITION

Legislative Research Unit Springfield, Illinois Publication 332

July 2007

Contents

Automobile Renting Occupation & Use Tax	6
Bingo Tax and License Fees	10
Charitable Games Tax and License Fees	13
Cigarette and Other Tobacco Taxes	16
Coin-Operated Amusement Device and Redemption	
Machine Tax	23
Corporation Franchise Taxes and Fees	26
Driver's License and Vehicle Fees	
Estate and Generation-Skipping Transfer Tax (Death Taxes)	
Health-Care Assessments	
Hotel Operators' Tax	
Income Tax (Corporate)	
Income Tax (Individual)	
Insurance Taxes and Fees	
Liquor Taxes and Fees	64
Lottery	
Motor Fuel Taxes	
Personal Property Tax Replacement Taxes	77
Public Utility Taxes	
Pull Tab and Jar Games Tax and Fees	
Racing Taxes	
Real Estate Transfer Tax	
Riverboat Gambling Taxes and Fees	
Sales and Use Taxes	
Vehicle Use Tax	120

Illinois Tax Handbook for Legislators, 2007

This publication gives information on every significant Illinois state tax. Each is described in a separate section listing its history, rates, statutory authority, revenue collected, and disposition of proceeds. The Tax Handbook also notes federal taxes (if any) that apply to the same transactions; taxes on similar transaction in selected states (usually those with the highest and lowest rates); and taxes on the same items or transactions that local governments in Illinois are authorized to impose.

The two largest sources of state revenue are the individual income tax and the sales tax. The state lottery, although not a tax, is also listed because it is a significant source of general state revenue. Figure 1 and Table 1 on pages 4 and 5 summarize state tax collections in fiscal years 2005 and 2006. The state also collected about \$1.4 billion in personal property tax replacement taxes from businesses. But that money is all distributed to local governments, so it is not reflected in Figure 1 or Table 1. Nor do Figure 1 and Table 1 reflect assessments on hospitals and nursing homes to help cover the state's costs under the Medical Assistance (Medicaid) program. Those assessments brought in \$889.7 million in fiscal year 2006. The state also received \$272.6 million from the tobacco lawsuit settlement involving Illinois and other states.

Most revenue figures in this publication show receipts as recorded by the Comptroller upon deposit into the State Treasury. In a few cases, due to lack of detail in the Comptroller's figures, actual tax collections as reported by the Department of Revenue are shown instead. The Comptroller's deposits into the State Treasury for a given fiscal year may differ from tax collections that year because some tax collections for a fiscal year may not be reported to the Comptroller until the next fiscal year. But the Comptroller's deposits into the Treasury give the more accurate view of revenue from each tax over a period of time.

FY 2006 Receipts From Four Largest Taxes

Receipts from the four largest taxes to the state's general funds (General Revenue Fund, Common School Fund, and Educational Assistance Fund) were \$1.6 billion (8.3%) higher in fiscal year 2006 than in fiscal 2005. The table at the top of the next page shows that individual income tax revenue rose 7.8%; corporate income tax revenue rose 15.3%; sales tax revenue rose 8.0%; and public utility tax revenue rose 4.4%.

Tax	FY 05 (millions)	FY 06 (millions)	% increase
Individual income tax	\$8,872.5	\$9,568.0	7.8%
Sales tax	7,190.3	7,763.1	8.0
Corporate income tax	1,548.1	1,784.3	15.3
Public utility taxes	1,263.7	1,319.1	4.4
Total, all four taxes	\$18,874.6	\$20,434.5	8.3%

Trends in FY 2007

In the first 6 months of FY 2007 (July through December 2006), general fund receipts from the four major taxes were nearly \$8.7 billion—up 6.1% from \$8.2 billion in the same part of FY 2006. Individual income tax receipts were \$3.785 billion (up 6.5%) and corporate income tax receipts were \$676 million (up 22%). Sales tax receipts were \$3.695 billion (up 4.3%); but public utility tax receipts were \$530 million (down 2%).

July-December 2006:

	FY 2005	FY 2006	
Tax	(billions)	(billions)	% change
Individual income tax	\$3.553	\$3.785	6.5%
Sales tax	3.541	3.695	4.3
Corporate income tax	0.554	0.676	22.0
Public utility taxes	0.541	0.530	-2.0
Total, all four taxes	\$8.189	\$8.686	6.1%

Legal Authority for Taxes

The Illinois Constitution of 1970 says that, except as otherwise provided, the General Assembly has exclusive power to raise revenue through taxation. The Constitution authorizes the General Assembly to levy property, sales, use, franchise, privilege, income, excise, inheritance, gift, severance, and all other kinds of taxes, subject to some restrictions. The General Assembly may classify the subjects and objects of non-property taxes, but the classes must be reasonable and the subjects and objects in

each class must be taxed uniformly. Exemptions, deductions, credits, refunds, and other allowances must be reasonable.

The constitutional authorization for income taxes limits the state to one income tax on individuals and one on corporations (not counting the tax to replace the corporate personal property tax). Tax rates cannot be graduated. The rate imposed on corporations cannot exceed that on individuals by a ratio of more than 8 to 5.

Local taxes in Illinois fall into two categories: those specifically authorized by statute, and those that home-rule units can impose without statutory authority. Home-rule units may impose any kind of tax not prohibited by the Constitution or specifically prohibited by law. Rate limits and procedural requirements in a law authorizing a local tax do not limit home-rule units unless that law explicitly says so. The Constitution specifically prohibits home-rule units from licensing for revenue, or imposing taxes on income or occupations, unless authorized by statute.

Figure 1: Percentages of Revenue Collected by Major State Taxes, FY 2006

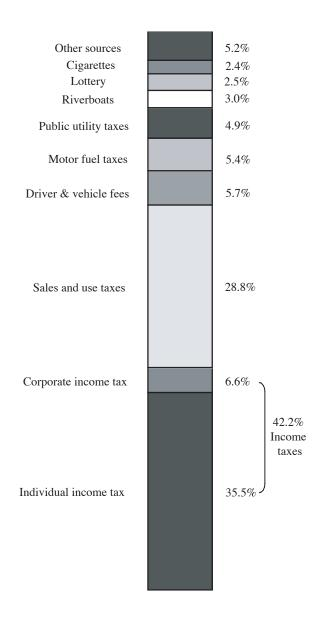


Table 1: State Tax & Lottery Receipts, FYs 2005 & 2006

	FY 20	005	FY 2006		% change	
	Amount	% of	Amount	% of	FY '05-	
	(millions)	total	(millions)	total	FY '06	
Individual income tax	\$8,872.5	35.0%	\$9,568.0	35.5%	7.8%	
Sales tax	7,190.3	28.4	7,763.1	28.8	8.0	
Corporate income tax Driver's license &	1,548.1	6.1	1,784.3	6.6	15.3	
motor vehicle fees*	1,512.0	6.0	1,530.6	5.7	1.2	
Motor fuel tax	1,434.6	5.7	1,446.1	5.4	0.8	
Public utility tax Riverboat wagering	1,295.6	5.1	1,319.1	4.9	1.8	
taxes & fees	816.4	3.2	817.2	3.0	0.1	
State lottery Cigarette &	614.0	2.4	670.5	2.5	9.2	
tobacco taxes	656.5	2.6	640.4	2.4	-2.5	
Insurance tax & fees	399.8	1.6	391.4	1.5	-2.1	
Estate tax Corporation franchise	310.4	1.2	271.9	1.0	-12.4	
tax & fees	184.4	0.7	184.3	0.7	-0.1	
Hotel operators' tax	160.1	0.6	181.3	0.7	13.2	
Liquor tax & fees	153.2	0.6	158.1	0.6	3.2	
Real estate transfer tax	107.0	0.4	116.6	0.4	9.0	
Vehicle use tax	37.1	0.1	38.8	0.1	4.6	
Automobile rental tax	28.1	0.1	28.9	0.1	2.8	
Racing tax & fees Pull tab & jar games	11.7	<0.1	10.5	<0.1	-10.3	
tax & fees	7.1	< 0.1	6.8	< 0.1	-4.2	
Bingo tax & fees	3.9	<0.1	3.6	< 0.1	-7.7	
Coin-operated						
amusement tax Charitable games	2.7	<0.1	2.3	< 0.1	-14.8	
tax & license fees	0.3	< 0.1	0.4	< 0.1	33.3	
Totals	\$25,345.8	100.0%	\$26,934.2	100.0%	6.3%	

Note: < means "less than."

Automobile Renting Occupation & Use Tax

The Automobile Renting Use Tax applies to the lessee of any automobile; van with capacity of 7-16 passengers; or recreational vehicle, for the privilege of using it on Illinois highways. This tax is collected by the lessor, who can be relieved of the duty of paying it by paying the Automobile Renting Occupation Tax on gross receipts from the transaction. These taxes apply only to rental agreements for periods up to 1 year, such as short-term rentals at airports, motels, etc. Administered by Department of Revenue. (35 ILCS 155/1 ff.)

Rate and base: 5% of automobile rental charge.

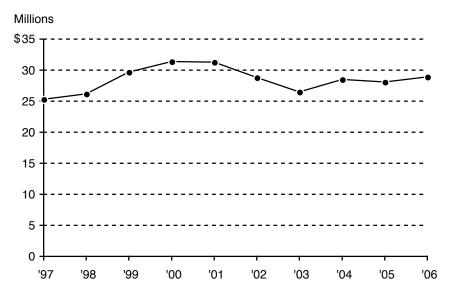
Exemptions

- 1. Rentals to governmental bodies, or charitable, religious, or educational organizations.
- 2. Rentals to nonprofit organizations created to provide recreation for persons over age 55.
- 3. Rentals in which the lessor retains possession of the automobile (such as limousine service).
- 4. Rentals of demonstrator cars by automobile dealers.

History: The state began collecting this tax at a 4% rate on January 1, 1982, simultaneously exempting vehicles that were bought for rental from sales taxation. The rate rose to 5% on July 1, 1985. A tax amnesty program in fiscal year 2004 allowed taxpayers to pay outstanding tax liabilities without penalty or interest; only \$6,249 was collected.

State revenue collected

Fiscal year	Receipts (millions)	Change	Fiscal year	Receipts (millions)	Change
1997	\$25.3	7.7%	2002	\$28.8	-8.0%
1998	26.2	3.6	2003	26.5	-8.0
1999	29.7	13.4	2004	28.5	7.5
2000	31.4	5.7	2005	28.1	-1.4
2001	31.3	-0.3	2006	28.9	2.8



Disposition of proceeds: To the General Revenue Fund.

Other taxes on same transactions

Federal: None.

Local: Since 1982, municipalities, counties, and the Regional Transportation Authority (RTA) have been authorized to impose occupation and use taxes on automobile rentals (65 ILCS 5/8-11-7 and 5/8-11-8; 55 ILCS 5/5-1032 and 5/5-1033; and 70 ILCS 3615/4.03.1). The Metropolitan Pier and Exposition Authority imposes a 6% tax on automobile rentals in Cook County to finance McCormick Place expansion (70 ILCS 210/13(d)). Chicago imposes a tax of \$2.75 per vehicle per lease transaction (Chicago Municipal Code, sec. 3-48-030).

Such taxes imposed by non-home-rule municipalities and counties cannot exceed 1% of the rental charge. The RTA tax rate is limited to 1% in Cook County, and 0.25% in DuPage, Kane, Lake, McHenry, and Will Counties. (The RTA levies taxes at those maximum rates.) These taxes are collected by the state and paid to municipalities and counties. Home-rule units can impose taxes beyond these limits. Over 200 Illinois municipalities and 4 counties tax automobile rentals.

Other states' taxes on automobile rentals

State	Percentage		Per day
Mississippi (up to 30 days)	11.0%a		
Alaska	10.0		
Texas (up to 30 days)	10.0		
Virginia (daily rental vehicles)	10.0		
New Hampshire (up to 180 days)	8.0		
North Carolina (up to 1 year)	8.0 ^b		
Vermont (up to 1 year)	7.0		
Minnesota (up to 28 days)	6.2		
Washington (up to 30 days)	6.2°		
Oklahoma (up to 90 days)	6.1 ^d		
Kentucky (up to 30 days)	6.0		
New Jersey (up to 28 days)	6.0		\$2
Rhode Island (up to 30 days)	6.0		
Arizona (up to 180 days)	5.0		
Arkansas (up to 30 days)	5.0		
Iowa (up to 60 days)	5.0		
New Mexico	5.0	+	\$2
New York (up to 1 year)	5.0		
South Carolina (up to 31 days)	5.0		
Wisconsin (up to 30 days)	5.0		
Nebraska (up to 31 days)	4.5		
South Dakota (up to 28 days)	4.5 ^e		
Indiana (up to 30 days)	4.0		
Missouri	4.0		
Montana (up to 30 days)	4.0		
Wyoming (up to 29 days)	4.0		
Kansas (up to 28 days)	3.5		
Connecticut (up to 30 days)	3.0		
Louisiana (up to 29 days)	3.0		
North Dakota (up to 30 days)	3.0		

State	Percentage		Per day
Tennessee (up to 31 days)	$3.0\%^{\mathrm{f}}$		
Utah (up to 30 days)	2.5		
Pennsylvania (up to 29 days)	2.0	+	\$2
Alabama	1.5		
Hawaii (up to 6 months)	-		\$3g
Florida (up to 30 days)	-		\$2

Notes

- a. Mississippi's rate includes a 5% sales tax and a rental surcharge of 6%.
- b. North Carolina cities may levy an additional tax up to 1.5% as a substitute for property tax (which does not apply to vehicles being offered for short-term lease).
- Washington's tax is of 5.9% plus a 0.3% vehicle sales tax to fund transportation improvements.
- d. Oklahoma's vehicle rental rate is 6.0% plus a 0.1% tourism promotion tax (the latter scheduled to be repealed effective July 1, 2007).
- e. South Dakota, in addition to the 4.5% rate shown, levies a 1% seasonal tourism tax in June-September.
- f. Tennessee also has a 2% county surcharge.
- g. Hawaii's daily rate will drop to \$2 on September 1, 2007.

In addition to those states, regular sales taxes apply to short-term automobile rentals in California (6.25%), Colorado (2.9% + a 1% county short-term rental tax), Georgia (4.0%), Idaho (5.0%), Maine (10.0% on leases up to 1 year), Massachusetts (5.0% + a \$10 surcharge in Boston and Revere), Michigan (6.0%), Nevada (6.5%, to which some counties may add 2%), Ohio (5.5%), and West Virginia (6.0%). Maryland imposes a tax of $23 \not\in$ per multiple of \$2 (equaling as much as 11.5%) on automobile rentals for up to 180 days.

Bingo Tax and License Fees

Illinois gets two forms of revenue from licensed bingo games: license fees, and the bingo game receipts tax. Administered by Illinois Gaming Board in the Department of Revenue. (230 ILCS 25/1 ff.)

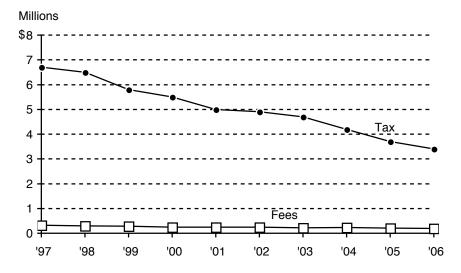
Rate and base

- 1. Bingo license fees: (a) \$200 fee for an annual or \$600 for a three-year license for a nonprofit religious, charitable, labor, fraternal, educational, senior citizens', youth athletic, or veterans' organization to conduct bingo on one day per week, with up to 25 games on that day, throughout the year. (Bingo games at the Illinois State Fair or county fairs are not subject to the limits on games per day or days per week.) (b) \$50 fee for a limited license (\$150 for three years), issued to such an organization, for bingo games at up to two events per year, for a maximum of 5 days each time. (c) \$200 fee for an annual license for anyone leasing out facilities or selling bingo equipment or supplies to licensed bingo organizations. (Municipalities that lease their facilities for bingo do not need the \$200 license.)
- 2. Bingo game receipts tax: 5% of gross receipts from bingo games.

History: These taxes were enacted in 1971. The bingo game receipts tax was halved to 5% on January 1, 1979. A 2004 act allowed sale of three-year licenses. A tax amnesty program in fiscal year 2004 collected only \$248.

State revenue collected

License fees		Bingo receip	ts tax	
Fiscal	Receipts	Receipts	Receipts	
year	(thousands)	change	(millions)	Change
1997	\$318	-4.2%	\$6.7	-5.6%
1998	300	-5.7	6.5	-3.0
1999	290	-3.3	5.8	-10.8
2000	252	-13.1	5.5	-5.2
2001	244	-3.2	5.0	-9.1
2002	246	0.8	4.9	-2.0
2003	218	-11.4	4.7	-4.1
2004	235	7.8	4.4	-6.4
2005	201	-14.5	3.7	-11.9
2006	195	-3.0	3.4	-8.1



Distribution:

- 1. Bingo license fees: To the General Revenue Fund.
- 2. Bingo game receipts tax:
 - (a) 50% to the Mental Health Fund.
 - (b) 50% to the Common School Fund.

Other taxes on bingo

Federal: None.

Local: No tax is authorized by statute. Home-rule units apparently cannot collect license fees because of the restriction on licensing for revenue in the Illinois Constitution, art. 7, subsec. 6(e). A tax on gross receipts of bingo operators probably would also be invalid under that provision as an occupation tax.

Other states' taxes

Arizona, Kansas, Minnesota, Mississippi, Missouri, Montana, New Hampshire, Oklahoma, South Carolina, Texas, and Wisconsin appear to be the only states separately taxing bingo games. Arizona has a tax of 2.5% on licensees with annual receipts up to \$15,600; 1.5% on those with receipts of \$15,601 to \$300,000; and 1% on those with receipts over \$300,000. Kansas has a 3% tax on bingo game licenses and a 1% tax on printed bingo cards sold to Kansas licensees. Minnesota taxes 8.5% of gross receipts minus prizes paid. Mississippi taxes charitable bingo games at 0.5% to 1% based on the type of

charitable organization; a separate tax of up to 2.5% of net proceeds applies to electronic bingo machines. Missouri has a tax of 0.2¢ per bingo card. Montana charges 1% of gross proceeds; Nebraska 3% of gross receipts; and New Hampshire 7% of gross receipts. Oklahoma charges 1¢ per bingo card or "U-PIK-EM" game set, payable by licensed distributors and sellers of equipment. South Carolina charges 5¢ or 16.5¢ per dollar of face value of bingo cards depending on the class of licensee. Texas collects a 2% tax on gross receipts from games, and 3% on gross receipts from renting facilities for bingo games. It also collects 3% of the value of prizes. Wisconsin's tax is 2% of gross receipts, used to finance the state's regulatory costs.

Charitable Games Tax and License Fees

The state gets two kinds of revenue from licensed charitable games: license fees, and the charitable games receipts tax. Charitable games covered include roulette, blackjack, poker, pull tabs, craps, bang, beat the dealer, big six, gin rummy, five-card stud poker, chuck-a-luck, keno, hold-em poker, and a merchandise wheel. No single bet at any game may exceed \$10. Administered by Illinois Gaming Board in the Department of Revenue. (230 ILCS 30/1 ff.)

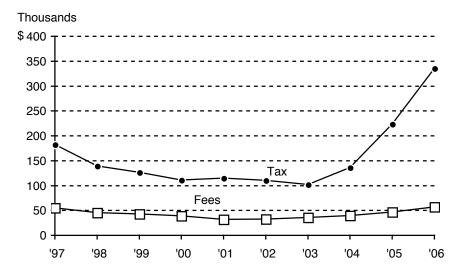
Rate and base:

- 1. Charitable games license fees: (a) \$200 annual fee for a license to a nonprofit charitable, religious, fraternal, veterans', labor, or educational organization to hold up to 4 charitable-games nights per year (up to 8 per year in a county under 60,000 if there is no other suitable location for holding games within 5 miles of the premises). (b) \$50 annual fee for a license issued to anyone leasing out facilities or selling supplies to licensed organizations holding charitable-games nights. (c) \$500 annual fee for a license to make or supply equipment for such games.
- 2. Charitable games receipts tax: 3% of gross proceeds from charitable-games nights.

History: The tax took effect September 1, 1986.

State revenue collected

License fees		Charitable games tax		
Receipts	Change	Receipts	Change	
\$55,150	-43.3%	\$182,608	-15.8%	
45,450	-17.6	139,652	-23.5	
43,000	-5.4	126,436	-9.5	
39,200	-8.8	111,214	-12.0	
32,350	-17.5	114,927	3.3	
32,750	1.2	110,577	-3.8	
36,200	10.5	102,521	-7.3	
39,600	9.4	136,583	33.2	
47,200	19.2	224,002	64.0	
57,200	21.2	335,654	49.8	
	\$55,150 45,450 43,000 39,200 32,350 32,750 36,200 39,600 47,200	Receipts Change \$55,150 -43.3% 45,450 -17.6 43,000 -5.4 39,200 -8.8 32,350 -17.5 32,750 1.2 36,200 10.5 39,600 9.4 47,200 19.2	Receipts Change Receipts \$55,150 -43.3% \$182,608 45,450 -17.6 139,652 43,000 -5.4 126,436 39,200 -8.8 111,214 32,350 -17.5 114,927 32,750 1.2 110,577 36,200 10.5 102,521 39,600 9.4 136,583 47,200 19.2 224,002	



Disposition: To the Illinois Gaming Law Enforcement Fund.

Other taxes on charitable games

Federal: None.

Local: No tax is authorized by statute. Home-rule units probably cannot collect license fees due to the restriction on licensing for revenue in the Illinois Constitution, art. 7, subsec. 6(e). A tax on gross receipts of charitable-games operators probably would be invalid under the same provision as an occupation tax.

Counties and municipalities are authorized to license and regulate raffles held by nonprofit charitable, educational, religious, fraternal, veterans', labor, and some kinds of business organizations (230 ILCS 15/1 ff.).

Other states' taxes

At least eight states tax proceeds of charitable games. Colorado has a tax at a rate set by regulation, but limited to 40% of adjusted gross proceeds (receipts minus payments to players). Gross receipts of charitable games are also taxed in New Mexico (10%), Minnesota (8.5%), and Kentucky (0.4%). Oklahoma charges a 10% tax on the price paid for all charity game equipment except bingo faces, U-PIK-EM bingo game sets, and break-open ticket games. Nebraska has three rates: 3% of gross receipts from bingo; 1% of definite profit from pickle cards; and 2% of gross receipts from keno, small lotteries, and raffles. North Dakota taxes chari-

table games at four rates: 5% of gross receipts up to \$200,000; 10% of receipts from \$200,001 to \$400,000; 15% of receipts from \$400,001 to \$600,000; and 20% of receipts over \$600,000. New Hampshire imposes a tax of 40% of the wholesale cost of "Lucky Seven" tickets sold by charitable organizations.

Cigarette and Other Tobacco Taxes

A matching pair of taxes applies to cigarettes: the cigarette tax, and the cigarette use tax. Wholesale distributors collect the cigarette tax from retailers, who collect the use tax from customers. Retail sellers are relieved of paying the use tax if they pay the cigarette tax to distributors. Ultimately, distributors are responsible for sending the money to the state. Administered by Department of Revenue. (Cigarette tax, 35 ILCS 130/1 ff.)

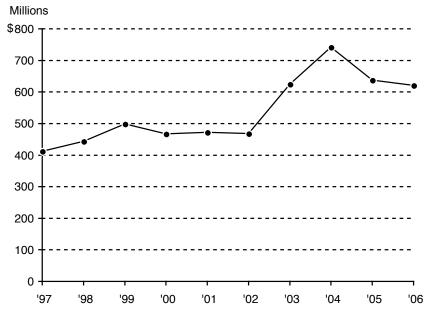
Rate and base: 4.9 ¢ per cigarette (98¢ per package of 20).

History: The cigarette tax was enacted in 1941 at a rate of $0.1 \, \text{¢}$ per cigarette ($2 \, \text{¢}$ per package of 20). The use tax was added in 1951. Rate changes since then are shown below. (The increase from $2.9 \, \text{¢}$ to $4.9 \, \text{¢}$ per cigarette took effect July 1, 2002—the start of fiscal year 2003.) A tax amnesty program in fiscal year 2004 collected only \$26.

Year	Per cigarette	Per pack of 20	Year	Per cigarette	Per pack of 20
1941	0.10¢	2¢	1969	0.6¢	12¢
1947	0.15	3	1985	1.0	20
1959	0.20	4	1989	1.5	30
1960	0.15	3	1993	2.2	44
1961	0.20	4	1997	2.9	58
1965	0.35	7	2002	4.9	98
1967	0.45	9			

State revenue collected

Fiscal year	Receipts (millions)	Change	Fiscal year	Receipt (millions)	Change
1997	\$412.7	0.2%	2002	\$468.8	-0.8%
1998	443.7	7.5	2003	624.9	33.3
1999	499.1	12.5	2004	741.8	18.7
2000	467.3	-6.4	2005	638.0	-14.0
2001	472.6	1.1	2006	621.0	-2.7



Distribution:

- 1. 1¢ per pack of 20 cigarettes (0.05¢ per cigarette) to the General Revenue Fund.
- 2. \$9 million per month of the amount resulting from the increase enacted in 1985, to the Common School Fund.
- 3. All additional revenue from the 1997 increase of 14¢ per pack, to the Common School Fund
- 4. An amount that when added to the amount paid into the Common School Fund equals \$29.2 million, to the General Revenue Fund.
- 5. Remainder:
 - (a) any unpaid amounts required to be paid into the General Revenue Fund for past months;
 - (b) \$5 million per month to the School Infrastructure Fund beginning April 1, 2003;
 - (c) any unpaid amounts required to be paid into the School Infrastructure Fund for past months;
 - (d) remainder, if any, to be paid into the Long-Term Care Provider Fund.

Other taxes on cigarettes

Federal: The federal tax is 39¢ per pack of 20 cigarettes.

Local: State law authorizes a municipal cigarette tax of 1¢ per package of 20, but it cannot be imposed by municipalities in which the state

already collects a municipal home-rule retailers' occupation (sales) tax (65 ILCS 5/8-11-3). Home-rule units can collect their own taxes on cigarettes. Chicago collects 68¢ per pack of 20 (raised from 48¢ on January 10, 2006), and Cook County \$2.00 (up from \$1.00 on March 1, 2006). The Cook County tax is collected in both Chicago and its suburbs. Combined rates are:

	Chicago	Cook County suburbs	Rest of state
City	\$.68	-	-
County	2.00	\$2.00	-
State	.98	.98	\$.98
Federal	.39	.39	.39
Totals	\$4.05	\$3.37	\$1.37

Other states' taxes

States' taxes per pack of 20 cigarettes on January 1, 2007 were:

Rhode Island	\$2.46	New Hampshire	\$0.80
New Jersey	2.40	Kansas	0.79
Washington	2.025	Wisconsin	0.77
Arizona	2.00	Utah	0.695
Maine	2.00	Nebraska	0.64
Michigan	2.00	Arkansas	0.6025°
Alaska	1.80	Wyoming	0.60
Vermont	1.79	Idaho	0.57
Montana	1.70	Indiana	0.555
Hawaii	1.60 ^a	Delaware	0.55
Connecticut	1.51	West Virginia	0.55
Massachusetts	1.51	South Dakota	0.53
New York	1.50	North Dakota	0.44
Minnesota	1.485 ^b	Alabama	0.425
Texas	1.41	Georgia	0.37
Pennsylvania	1.35	Iowa	0.36
Ohio	1.25	Louisiana	0.36
Oregon	1.18	North Carolina	0.35
Oklahoma	1.03	Florida	0.339
Maryland	1.00	Kentucky	0.301°
Illinois	0.98	Virginia	0.30
New Mexico	0.91	Tennessee	0.2005 ^c
California	0.87	Mississippi	0.18
Colorado	0.84	Missouri	0.17
Nevada	0.80	South Carolina	0.07

Notes

- a. Hawaii's rate is scheduled to rise to \$1.80 on September 30, 2007.
- b. Minnesota collect \$1.23 per pack plus 25.5¢ sales tax added to the wholesale price for a tax stamp.
- c. Amounts shown in these three states include an extra \$12.50 per 1,000 cigarettes (1.25¢ per cigarette) in Arkansas, and enforcement and administrative fees of 0.1¢ per pack in Kentucky and 0.005¢ per pack in Tennessee.

Other Tobacco Products

Illinois taxes other tobacco products, including cigars; cheroots; stogies; perique, granulated, plug cut, crimp cut, ready rubbed, and other smoking tobacco; snuff or snuff flour; cavendish; plug and twist tobacco; fine-cut and other chewing tobaccos; and other forms of tobacco usable for chewing or smoking in a pipe or otherwise. (35 ILCS 143/1 ff.)

Rate and base: 18% of wholesale price (distributor's cost price for the products).

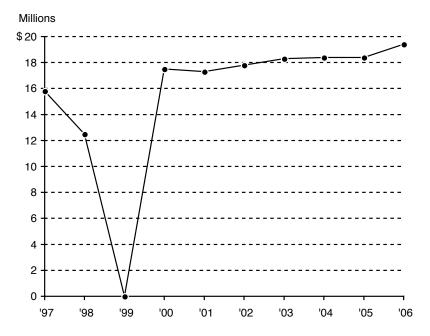
History: The tax was enacted in 1993. In January 1995 a trial judge held that it violated the U.S. Constitution's Commerce Clause because the law defined the distributor's cost price for these products in such a way that an Illinois manufacturer might have a lower cost price (and thus a lower tax base) than a distributor of the products from out of state. That tax was repealed in 1995 and replaced with a new tax avoiding the defects in the 1993 law. The rate was reduced from 20% to 18% of the wholesale price of these tobacco products.

A trial judge then held that the 1995 law violated the single-subject requirement of the Illinois Constitution (article 4, subsec. 8(d)). The Department of Revenue ceased collecting the tax, and no revenue was collected in fiscal year 1999. But the Illinois Supreme Court on July 1, 1999 reversed that decision and upheld the 1995 law. All revenues for fiscal years 1999 and afterward were held in a special account. A total of \$74.9 million (the amount collected since FY 1999) was deposited into the Long-Term Care Provider Fund in fiscal year 2003.

Ctata	*****	aallaatad
State	revenue	collected

Fiscal year	Receipts (millions)	Change	Fiscal year	Receipts (millions)	Change
1997	\$15.8	59.6%	2002	\$17.8	2.9%
1998	12.5	-20.9	2003	18.3	2.8
1999	0.0	-100.0	2004	18.4	0.5
2000	17.5	∞	2005	18.4	0.0
2001	17.3	-1.1	2006	19.4	5.4

Note: The infinity symbol (∞) for FY 2000 reflects the fact that collections rose from zero the preceding year.



Disposition: Long-Term Care Provider Fund.

Other taxes on other tobacco products

Federal:

Class
Cigars
small (under 3 lbs. per 1,000)
large (over 3 lbs. per 1,000)

Smokeless tobacco snuff chewing tobacco Pipe tobacco

Rate

\$1.828 per 1,000 cigars 18.063% of wholesale price (limited to \$48.75 per 1,000)

58.5¢ per pound 19.5¢ per pound 1.0969¢ per pound Local: None.

Other states' taxes

All states except Pennsylvania tax forms of tobacco other than cigarettes. Among the 40 states that tax all tobacco products at a fixed percentage of price (as does Illinois for non-cigarette products), the range is from 3% in North Carolina to 75% in Alaska and Washington. States' taxes on other tobacco products on January 1, 2007 are shown below.

States with uniform rates on all non-cigarette tobacco products

Key:

WP = wholesale price

MP = manufacturer's price

PV = product value

Alaska Washington Minnesota Oregon Montana	75 % 75 70 65 50	WP WP WP WP	Iowa Connecticut ³ Nebraska Wyoming ⁴ New Hampshire	22 % 20 20 20 20 19	WP WP WP WP
California ¹ Vermont Hawaii Idaho Rhode Island	46.76 41 40 40 40	WP MP WP WP	Illinois Indiana Ohio Delaware Maryland	18 18 17 15 15	WP WP WP WP
Colorado	40	MP	Mississippi	15	MP
New York	37	WP	Kansas	10	WP
Utah	35	MP	South Dakota	10	WP
Michigan	32	WP	Virginia	10	WP
Arkansas	32	MP	Missouri	10	MP
Nevada	32	WP	Kentucky	7.5	WP
New Jersey	30	WP	West Virginia	7	WP
Florida ²	25	WP	Tennessee	6.6	WP
New Mexico	25	PV	South Carolina	5	MP
Wisconsin	25	MP	North Carolina	3	WP

Notes

- 1. California's rate is adjusted each July 1.
- 2. Florida's tax applies to tobacco and snuff only.
- 3. Connecticut taxes snuff tobacco at 40¢ per ounce.
- 4. Wyoming's rate is 20% of wholesale price or 10% of retail price.

States whose rates vary by product type

Alabama	Cigars* Tobacco and snuff	4.0-40.5¢ per 10 cigars 0.6-5.25¢ per ounce
Arizona	Cigars* Tobacco and snuff	44.1¢-\$2.60 per 20 cigars 23.8¢ per ounce
Georgia	Little cigars Other cigars Tobacco	2.5¢ per 10 cigars 23% of WP 10% of WP
Louisiana	Cigars Tobacco and snuff	8-20% of MP 33% of MP
Maine	Chewing tobacco and snuff Smoking tobacco and cigars	78% of WP 20% of WP
Massachusetts	Smokeless tobacco Smoking tobacco and cigars	90% of WP 30% of WP
North Dakota	Tobacco/Cigars Chewing tobacco and snuff	28% of WP 16-60¢ per ounce
Oklahoma	Cigars* Tobacco and snuff	36¢-\$1.20 per 10 cigars 60-80% of factory list price
Texas	Cigars* Tobacco and snuff	1-15¢ per 10 cigars 35.213% of MP

^{*} Rates on cigars in these four states vary with selling prices.

Coin-Operated Amusement Device and Redemption Machine Tax

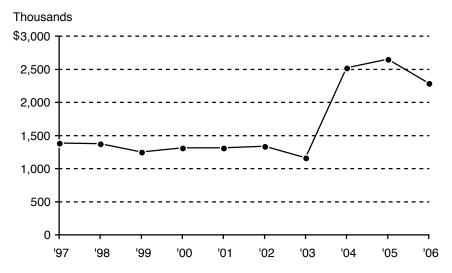
The tax is imposed on the privilege of operating coin-receiving amusement devices (video games, jukeboxes, pinball and redemption machines, and the like) that use coins, tokens, chips, or similar objects. Administered by Department of Revenue. (35 ILCS 510/1 ff.)

Rate and base: \$30 per machine per year. All licenses expire each July 31.

History: The tax was enacted in 1953 at rates of \$10 to \$50 for each machine, depending on its type. In 1963 that was simplified into a privilege tax of \$10 per coin-receiving slot. In 1989 it was briefly changed to \$25 (then reduced to \$15) per machine. In 1992, "redemption machines" (devices involving throwing, rolling, shooting, etc., a ball into a hole or at a target to win a prize valued at no more than \$5, or 7 times the cost of a single play) were legalized and added to the tax base. In 2003 the rate was doubled to \$30 per machine. (That increase took effect June 20, 2003—10 days before the end of fiscal year 2003—so very little of it is reflected in the revenue collections shown below for that fiscal year.)

State revenue collected

Fiscal year	Receipts (thousands)	Change	Fiscal year	Receipts (thousands)	Change
1997	\$1,384.9	0.0%	2002	\$1,339.9	1.8%
1998	1,374.7	-0.7	2003	1,164.1	-13.1
1999	1,249.8	-9.1	2004	2,164.1	116.4
2000	1,316.4	5.3	2005	2,650.3	5.2
2001	1,316.4	0.0	2006	2,292.0	-13.5



Disposition: To the General Revenue Fund.

Other taxes on coin-operated amusement machines

Federal: None.

Local: Illinois law permits municipalities to impose taxes or license fees on amusement devices (65 ILCS 5/11-55-1). Counties can impose such taxes and fees in unincorporated areas (55 ILCS 5/5-1076).

Other states' taxes

Five states impose annual taxes on each coin-operated amusement device; six states tax gross receipts from such devices. Arkansas and South Dakota do both.

State	Rate per machine	State	Percent of gross receipts
Oklahoma	\$40	West Virginia	6.0%
Nebraska	25	Connecticut	6.0
Massachusetts	20	Iowa	5.0
South Dakota	12	Arkansas	3.0
Arkansas	5	Florida	4.0
		South Dakota	4.0

In addition to taxes on gross receipts and per machine, Arkansas charges a license fee of \$500 for operators of up to three devices and \$1,000

for operators of more than three devices. Virginia allows local taxes to be imposed on coin-operated amusement devices. The tax is limited to \$200 for 10 or more machines (it is less than \$200 for fewer than 10 machines). Localities may also impose gross receipts taxes on amusement device operators within their territory. New Hampshire allows towns to set licensing fees for coin-operated amusement devices.

Corporation Franchise Taxes and Fees

Each corporation doing business in Illinois, whether it is domestic (incorporated in Illinois) or foreign (incorporated elsewhere), must pay an annual franchise tax. The tax is also imposed when a corporation starts doing business in Illinois. An "additional franchise tax" is due when a corporation changes its capital structure or engages in merger or consolidation activity. Administered by Secretary of State. (805 ILCS 5/15.05 ff.)

Rate and base: Rates are based on a corporation's paid-in capital (the total amount paid to the corporation by initial buyers of shares):

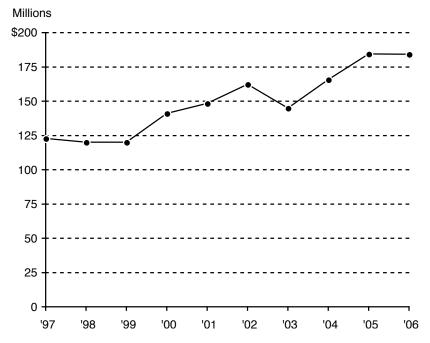
- 1. Initial franchise tax: 0.15% of paid-in capital.
- 2. Additional franchise tax: 0.15% of any increases in paid-in capital during the year.
- 3. Annual franchise tax: 0.1% of paid-in capital each year.

History

- 1. Initial franchise tax: From 1934 through 1966 the rate was 0.05% of stated capital and paid-in surplus. In 1967 it was doubled to 0.1%, and in 1991 it rose again to 0.15%.
- 2. Additional franchise tax: From 1934 to 1966 the rate was 0.05% of the increase in the sum of stated capital and paid-in surplus. In 1967 it was doubled to 0.1%. In 1991 the rate rose again to 0.15%.
- 3. Annual franchise tax: The rate was 0.05% of stated capital and paid-in surplus from 1934 until July 1, 1983, when it was doubled to 0.1%.

State revenue collected

Fiscal year	Receipts (millions)	Change	Fiscal year	Receipts (millions)	Change
1997	\$122.9	20.1%	2002	\$162.4	9.5%
1998	120.1	-2.3	2003	144.9	-10.8
1999	120.2	0.1	2004	165.7	14.4
2000	141.1	17.1	2005	184.4	11.3
2001	148.3	5.1	2006	184.3	-0.1



Distribution:

- 1. 98% to the General Revenue Fund.
- 2. 2% to the Corporate Tax Refund Fund.

Other corporate franchise taxes

Federal: None.

Local: Local taxation of invested capital of large corporations would be impractical.

Other states' taxes

All states impose a variety of initial and annual franchise taxes on corporations based on their capital stock and paid-in surplus. Tax schedules vary considerably among states.

Driver's License and Vehicle Fees

The state imposes a wide variety of fees on operators of motor vehicles. Administered by Secretary of State. (625 ILCS 5/2-119, 5/3-801 to 5/3-834, and 5/6-118)

Rates and bases: Some fees are flat amounts per driver or vehicle; others vary by vehicles' maximum load capacity. Fees are annual except as otherwise noted.

Driver's License Fees	
Original driver's license (4 years)	\$ 10
Renewal (4 years)	10
License or renewal—age 69 to 80:	5
age 81 to 86 (2 years)	2
age 87 or over	0
Original driver's license or renewal—	
age 18, 19, or 20 (lasts 3 months past age 21)	5
Instruction permit—original:	20
age 68 or below, previously licensed in	
Illinois but not now licensed	10
age 69 or over	5
Changing driving classification	5
Restricted driving permit	8
Duplicate or corrected license or permit	5
Reinstatement fees after:	
DUI suspension	250
uninsured motorist suspension	100
other suspension	70
revocation	500
Vehicle Registration Fees	
Passenger car	\$78
Delinquent vehicle registration renewal	20
Person receiving a "circuit breaker" grant	24
Electric vehicle (2 years)	35
Antique Vehicle (2 years)	13
Duplicate plate (without sticker)	6
Duplicate plate lost with sticker	26
Pair of duplicate plates with sticker	29
Duplicate sticker	20

Charges for special plates (in addition to regular fee)	
Personalized plates	\$47
Annual renewal	7
Vanity plate	94
Annual renewal	13
Custom Vehicle or Street Rod plate	15
WWII, Korean War, Vietnam War,	
and Universal veteran plate	15
Annual renewal	0
September 11, collegiate, environmental,	
Illinois-Michigan Canal, Pet Friendly, Route 66,	
sporting series, Wildlife Prairie Park, violence	
prevention, youth park district, Lewis and	
Clark Bicentennial, Public Broadcasting	
Stations, and Pan Hellenic plates	40
Annual renewal	27
Mammogram, Master Mason, Organ Donor, Police	
Memorial, Knights of Columbus, Hospice,	
Chicago and Northeast District Council of	
Carpenters, and Stop Neuroblastoma plates	25
Annual renewal	25
Illinois Firefighters memorial plate	27
Annual renewal	17
Marine Corps plate	20
Annual renewal	20
Mayor/Village President, POW/MIA, West Point	
Bicentennial and Deceased Police Officer or Fire-	
fighter plate	15
Annual renewal	2
Education plate	40
Annual renewal	40
D.A.R.E. plate	45
Annual renewal	29
Amateur radio (first issuance) plate	4
Illinois Congressional Delegation Retired Member plate	15
Annual renewal	2

Vehicle Registration Fees (cont'd)

Motorcycles		
(in addition to regular fee)	φ.	5 0
Vanity plate	\$	50
Personalized plate		25
Trailers only		
Up to 3,000 lbs.		18 to
to 40,000 lbs.		1,502
Vehicles with permanently mounted equipment		
(trucks with mounted facilities, cranes, etc.)		
Up to 10,000 lbs.		45 to
to 80,000 lbs.		385
Recreational Vehicles		
Up to 8,000 lbs.		78 to
to 10,000 lbs. or more		102*
Camping or travel trailers		
Up to 3,000 lbs.		18 to
to 10,000 lbs. or more		50*
Farm trucks		
Up to 16,000 lbs.		150 to
to 80,000 lbs.		1,490
Farm trailers		
Up to 10,000 lbs.		60 to
to 36,000 lbs.		650
Commercial vehicles—bus, truck, or truck trailers		
Up to 8,000 lbs.		78 to
to 80,000 lbs. with 5 or more axles		2,790

^{*} A person getting a "circuit breaker" grant can register one vehicle up to 8,000 pounds for half the fee shown.

The owner of a commercial vehicle has the option of buying a license based on how far it travels per year. A \$10 registration fee is added to the following rates by vehicle weight:

Gross weight of vehicle and load	Minimum guaranteed mileage weight tax	Maximum mileage under guaranteed tax	Mileage weight tax for mileage over guaranteed mileage
Bus, truck, or truck tractor			
Up to 12,000 lbs. to 80,000 lbs.	\$ 83 to 1,425	5,000 to 7,000	2.6¢ to 27.5¢
Trailer Up to 14,000 lbs. to 40,000 lbs.	\$ 85 to 760	5,000 to 7,000	3.1¢ to 15.0¢

A "commercial distribution fee" equal to 14.35% of total vehicle taxes is charged for use of the public highways, state infrastructure, and state services. This fee applies to commercial vehicles over 8,000 lbs., and to any under 8,000 lbs. that have claimed the sales and use tax exemption for rolling stock.

History: When Illinois motor vehicle laws were codified in 1919, license fees on cars ranged from \$8 to \$25 depending on horsepower (as calculated by a formula). Fees for commercial vehicles ranged from \$12 to \$60 depending on weight. The fees rose at times, but remained the same from 1967 until 1984.

A revised fee schedule took effect January 1, 1984. License fees for small cars rose from \$18 to \$36 initially, and to \$48 the next year. The fee for large cars rose from \$30 to \$48 immediately. Graduated fees on large commercial vehicles rose by as much as 66% (for semitrailers up to 40,000 pounds), and fees on recreational vehicles weighing over 10,000 pounds rose 44%.

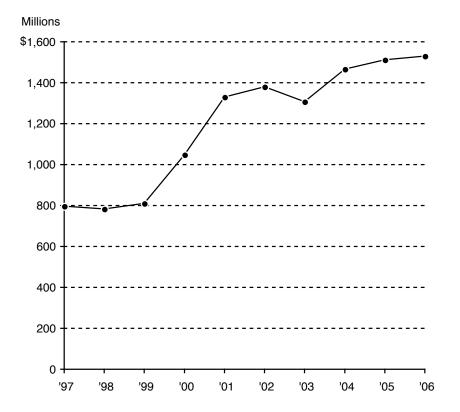
In 1999, motor vehicle fees were again significantly raised. The annual passenger car registration fee rose from \$48 to \$78. Another 1999 law substantially raised annual registration fees for commercial vehicles.

A 2003 act significantly raised motor vehicle license reinstatement fees. It also added several special plates. The 2003 act also added a commercial distribution fee equal to 36% of total taxes imposed on commercial vehicles. (As noted above, that percentage had declined to 14.35% by July 2006.) A \$20 fee for delinquent registration was added in 2004.

The original driver's license fee was \$1. The current fee of \$10 for a 4-year license was enacted in 1983.

State revenue collected

Fiscal year	Receipts (millions)	Change	Fiscal year	Receipts (millions)	Change
1997	\$ 796.4	13.9%	2002	\$1,380.1	3.7%
1998	782.9	-1.7	2003	1,307.8	-5.2
1999	811.0	3.6	2004	1,466.2	12.1
2000	1,049.2	29.4	2005	1,512.0	3.1
2001	1,330.4	26.8	2006	1,530.6	1.2



Distribution:

- 1. 37% of all registration fees and taxes received by the Secretary of State to the State Construction Account Fund.
- 2. \$20 from each delinquent registration fee to the General Revenue Fund.
- 3. Of new revenues from additional personalized plate fees:
 - (a) 50% to Special License Plate Fund.
 - (b) 50% to General Revenue Fund.
- 4. \$16 from each original driver's instruction permit, \$5 from each original driver's license, \$5 from each driver's license renewal, and \$4 from each restricted driving permit to the Driver's Education Fund.
- 5. All money from salvage certificates to the Common School Fund.
- 6. 27% of each annual motorcycle registration fee (or 27% of each semiannual fee) to the Cycle Rider Safety Training Fund.
- \$6 of each original commercial driver's license, renewal license, or instruction permit fee to the Commercial Driver's License Information System/American Association of Motor Vehicle Administrators Network Trust Fund.
- 8. \$20 of the total fee for a commercial driver's license or commercial driver's instruction permit to the Motor Carrier Safety Inspection Fund.
- 9. To the Drunk and Drugged Driving Prevention Fund:
 - (a) \$30 of each \$250 reinstatement fee after suspension due to DUI.
 - (b) \$190 of each \$500 reinstatement fee for a revoked license.
- 10. To the General Revenue Fund:
 - (a) \$190 of each \$250 reinstatement fee after suspension due to DUI.
 - (b) \$440 of each \$500 reinstatement fee for a first revocation.
 - (c) \$310 of each \$500 reinstatement fee for a later revocation.
 - (d) \$40 of each \$70 reinstatement fee for other suspensions.
- 11. \$30 of each \$70 reinstatement fee for other suspensions under the Family Financial Responsibility Law, to the Family Financial Responsibility Fund.
- From each certificate of title, and each duplicate and corrected certificate:
 - (a) \$48 to the Road Fund.
 - (b) \$4 to the Motor Vehicle License Plate Fund.
 - (c) \$2 to the Park and Conservation Fund.

- 13. Custom Vehicle, Street Rod, Bronze Star, Universal Charitable Organization, Mayor/Village President, Deceased Police Officer or Fire Fighter, Vietnam Veteran, and West Point Bicentennial license plate fees to the Secretary of State Special License Plate Fund.
- 14. Korean War Veteran license plate: \$13 to the State Special License Plate Fund and \$2 to the Korean War Memorial Construction Fund.
- 15. Initial Illinois Congressional Delegation Retired Member license plate fee (\$15) to the Secretary of State Special License Plate Fund. Annual renewal (\$2) to the Retired Members of the Illinois Congressional Delegation Fund.
- 16. Pet Friendly license plate: \$25 from initial plate and \$25 from annual renewal to Pet Population Control Fund.
- 17. Master Mason plates: \$10 from initial registration and \$23 from annual renewal to the Master Mason Fund.
- 18. Knights of Columbus plates: \$10 from initial registration and \$23 from annual renewal to the Knights of Columbus Fund.
- 19. Mammogram license plate: \$10 from initial registration and \$23 from annual renewal to the Mammogram Fund.
- 20. Illinois Police Memorial license plate: \$10 from initial registration and \$23 from annual renewal to the Police Memorial Committee.
- 21. Organ Donor Awareness license plate: \$10 from initial registration and \$23 from annual renewal to the Organ Donor Awareness Fund.
- 22. Hospice license plate: \$10 from initial registration and \$23 from annual renewal to the Hospice Fund.
- 23. Chicago and Northeast Illinois District Council of Carpenters license plate: \$10 from initial registration and \$23 from annual renewal to the Chicago and Northeast Illinois District Council of Carpenters Fund.
- 24. Education license plate: \$25 from initial registration and \$38 from annual renewal to the Illinois Future Teacher Corps Scholarship Fund.
- 25. U.S. Marine Corps license plate: \$5 from initial registration and \$18 from annual renewal to the Marine Corps Scholarship Fund.
- 26. D.A.R.E. license plate: \$10 from initial registration and \$9 from annual renewal to each of the following funds: the State D.A.R.E. Fund, County D.A.R.E. Fund (if the county where the applicant lives has a D.A.R.E. program; otherwise to the State D.A.R.E. fund), and Municipal D.A.R.E. fund (if the municipality where the applicant lives has a D.A.R.E. program; otherwise to the County D.A.R.E. program).
- 27. Illinois and Michigan Canal Plates: \$25 from initial plate and \$25

- from annual renewal to the Illinois and Michigan Canal Fund.
- 28. Lewis and Clark Bicentennial license plate: \$25 from initial plate and \$25 from annual renewal to the Lewis and Clark Bicentennial Fund.
- 29. September 11 license plate: \$25 from initial plate and \$25 from annual renewal to the September 11th Fund.
- 30. Illinois Route 66 license plate: \$25 from initial plate and \$25 from annual renewal to the Illinois Route 66 Heritage Project Fund.
- 31. Illinois Public Broadcasting System Stations license plate: \$25 from initial plate and \$25 from annual renewal to the Public Broadcasting Fund.
- 32. Park District Youth Program license plate: \$25 from initial plate and \$25 from annual renewal to the Park District Youth Program Fund.
- 33. Pan Hellenic license plate: \$25 from initial plate and \$25 from annual renewal to the Pan Hellenic Trust Fund.
- 34. Stop Neuroblastoma license plate: \$10 from initial plate and \$23 from annual renewal to the Stop Neuroblastoma Fund.
- 35. Collegiate license plate: \$25 from initial plate and \$25 from annual renewal to State College and University Trust Fund or University Grant Fund.
- 36. Environmental license plate: \$25 from initial plate and \$25 from annual renewal to State Parks Fund.
- 37. Illinois Fire Fighters Memorial plate: \$12 from initial plate and \$15 from annual renewal to Illinois Fire Fighters Memorial Fund.
- 38. Violence Prevention plate: \$25 from initial plate and \$25 from annual renewal to Violence Prevention Fund.
- 39. Sportsmen Series plate: \$25 from initial plate and \$25 from annual renewal plate to Illinois Habitat Fund.
- 40. Wildlife Prairie Park plate: \$25 from initial plate and \$25 from annual renewal to Wildlife Prairie Park Fund.
- 41. Professional Sports Teams: \$25 from initial plate and \$25 from annual renewal to the Professional Sports Teams Education Fund.
 - (For all special plates listed in items 16 through 41 above, \$15 from the initial plate and \$2 from each annual renewal go to the Secretary of State Special License Plate Fund.)
- 42. \$17 from the \$30 fee for a certificate of title for an off-highway, all-terrain vehicle, or off-highway motorcycle to the Off-Highway Vehicle Trails Fund.
- 43. All money from the commercial distribution fee to the General Revenue Fund.

- 44. All other money from certificates of title and filing of security interests to the General Revenue Fund.
- 45. All other money received by the Secretary of State from driver's license and motor vehicle registration fees to the Road Fund.

Other vehicle taxes

Federal: A federal tax applies only to trucks (including trailers) weighing over 55,000 lbs., at the following rates:

Taxable gross weight	Tax rate
55,000 to 75,000 lbs.	\$100 + \$22 per 1,000 lbs.
	over 55,000
Over 75,000 lbs.	\$550

Local: State law allows any municipality to tax motor vehicles owned by its residents at rates set by its governing body (65 ILCS 5/8-11-4). Home-rule units can tax motor vehicles that are registered in their jurisdictions, and some do.

Other states' taxes

Drivers' license fees range from \$4 in Montana to \$50 in New Hampshire (for 4 years in each case). These 23 states each charge a flat fee for vehicle registration:

State	Fee	State	Fee
Illinois	\$78	Georgia	20
Wisconsin	55	Nebraska	20
Vermont	52	North Carolina	20
Alaska	50a	Oregon	19 ^a
Connecticut	35a	Wyoming	15
California	31	Mississippi	13
Rhode Island	30	Kentucky	11.50
Washington	30	Arizona	8c
West Virginia	30		
Maine	25		
Tennessee	25		
South Carolina	24 ^b		
Alabama	23		
Indiana	20.75		
Delaware	20		

Notes

- a. The official charge is twice the amount listed in the table but is imposed biennially.
- b. South Carolina's charge is \$20 if 65 or older, or disabled.
- c. \$8.25 in Phoenix and Tucson.

Six states base registration fees on vehicle weight: Arkansas (\$17-\$30), Florida (\$100 initial registration, then \$27.60-\$45.60), Maryland (\$76-\$103), Montana (\$13.75-\$18.75), Utah (\$21-\$49.50+), and New York (\$20.50-\$112). Two states charge flat registration fees plus additional weight taxes: Colorado (\$10-\$17.50 plus 20¢-60¢ per 100 lbs.) and Hawaii (\$20 plus 0.75¢-1.25¢ per pound). Two states base registration fees on both the age and weight of the vehicle: South Dakota (\$30-\$65) and Texas (\$40.50 to \$61+). Oklahoma's fee, based solely on the age of the vehicle, ranges from \$22 to \$92. Idaho charges \$35 to \$60 based on vehicle age and county of residence. Iowa's registration fee is based on a percentage of value as determined by the Department of Motor Vehicles plus 40¢ per 100 pounds of vehicle weight. In Massachusetts, car owners pay a \$30 one-time registration fee plus an excise tax. Missouri's fee is \$18 to \$51 based on horsepower. Michigan bases its registration fees on the list price of the vehicle, ranging from \$33 to \$148. In Minnesota the fee is \$10 plus 1.25% of the vehicle's base value (no more than \$189 the first year and \$99 in later years). Nevada's registration fees, based on the number of vehicles registered, range from \$33 for each of the first four cars to \$8 each for 9 or more cars. Graduated fees for commercial vehicles vary considerably by state.

Estate and Generation-Skipping Transfer Tax (Death Taxes)

The Illinois estate tax is imposed on a decedent's estate before distribution to heirs. Until 2003, the amount of this tax was equal to the "state tax credit" allowed by the Internal Revenue Code against each estate's federal estate tax liability if any. An estate too small to have federal estate tax liability also had no Illinois estate tax liability. But a 2001 federal law phased out the federal credit over 4 years, which would effectively have ended Illinois' estate tax by 2005. The General Assembly responded in 2003 by 'decoupling' the Illinois estate tax from the federal tax, making it what it would have been if the 2001 change had not taken place. But in place of the former *credit* for state death taxes, the Internal Revenue Code now allows any state death tax paid on the estate of a person dying after 2004 to be *deducted* from the estate before federal estate tax is applied to it—which is similar to the deduction of state income taxes paid in calculating federal taxable income.

The General Assembly did follow Congress in one respect, by allowing the maximum estate that can pass free of Illinois estate tax (formerly \$1 million) to rise to \$1.5 million in 2004 and 2005, and \$2 million in 2006-2008.

The federal estate tax (and thus the Illinois estate tax) exempts all property left to a decedent's surviving spouse—including the decedent's interest in any property the spouses owned jointly. Only the amount of an estate that passes to persons other than the surviving spouse is taxed. For all estate assets going to such other persons due to a death in 2007, the first \$2 million is free of federal (and Illinois) estate tax. The federal estate tax rate for persons dying in 2006 to 2008 is 45% on the excess over that \$2 million

The Illinois generation-skipping transfer tax applies to bequests in which the transferor is at least two generations removed from the transferee (typically, the transferor's grandchildren). It is not often levied, because the federal and state generation-skipping taxes do not apply to the first \$2 million of such transfers. Administered by Attorney General and county treasurers. (35 ILCS 405/1 ff.; see also 26 U.S. Code secs. 2001, 2010, 2602, 2604, 2058, and 2631)

Since the federal (and Illinois) taxable estate are both calculated from the estate *after* deducting the Illinois estate tax, calculating the exact amount

of Illinois estate tax requires a number of repetitions of the calculation to reach the amount to the nearest dollar. The Attorney General's Web site has a calculator that can find the correct amount. The following table shows approximate *effective* Illinois estate tax rates for 2007 decedents, taking into account the federal (and thus Illinois) deduction for state death tax paid. The amounts shown in the column under "Illinois tax is" are correct for the exact estate sizes shown in that column. But for some other estate sizes, the deduction of Illinois estate tax from an estate can be applied to two different marginal rates in the fourth column, making the results of using the table only approximate for those estate sizes.

If amount g	given at death is	I	llinois	Plus	of excess
Over	But not over	t	ax is*	about†	over
\$ 2,000,000	\$ 2,387,187	\$	0	31.03%	\$ 2,000,000
2,387,187	2,600,000	1	20,162	7.41	2,387,187
2,600,000	3,100,000	1	35,926	8.09	2,600,000
3,100,000	3,600,000	1	75,368	8.76	3,100,000
3,600,000	4,100,000	2	17,883	9.42	3,600,000
4,100,000	5,100,000	2	63,406	10.07	4,100,000
5,100,000	6,100,000	3	62,230	10.71	5,100,000
6,100,000	7,100,000	4	66,786	11.35	6,100,000
7,100,000	8,100,000	5	76,950	11.97	7,100,000
8,100,000	9,100,000	6	92,606	12.59	8,100,000
9,100,000	10,100,000	8	13,636	13.19	9,100,000
10,100,000	-	9	39,931	13.79	10,100,000

^{*} This table reflects a federal \$60,000 reduction in the value of the taxable estate for purposes of the former credit for state death taxes. That credit has been phased out by Congress, but is still used by Illinois to calculate its estate tax.

Example: If a person dies in 2007 and leaves a taxable estate (beyond gifts to a surviving spouse) of \$3.1 million, the Illinois estate tax on that amount is \$175,368 as shown in the table. That amount can be deducted from the federal estate, leaving \$2,924,632 subject to federal estate tax. Under the Internal Revenue Code, the \$924,632 excess over \$2 million will be taxed at 45%. Thus if no other credit or tax applies, the estate's

[†] The percentages shown are not those stated in the law, but are approximate effective percentages, taking into account the effect of deducting the Illinois estate tax from the federal taxable estate before calculating Illinois estate tax on it. Also, for an estate that is only modestly above an amount shown in the first column, use of these percentages will not precisely indicate the amount of Illinois estate tax because two marginal rates are involved.

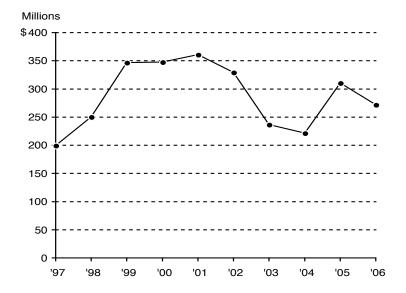
federal estate tax liability will be \$416,084, and its combined federal and state tax liability will be \$591,452.

History: From 1949 until 1983, Illinois imposed two "death taxes"—an inheritance tax and an estate tax. The inheritance tax was abolished for persons dying after 1983.

Illinois imposed an estate tax based on the federal estate tax beginning in 1949. It was initially set at 80% of the federal estate tax, minus state inheritance tax due. A 1955 amendatory act set the amount of the estate tax at the maximum credit against estate taxes allowed by the federal government for state death taxes (minus any inheritance tax due to the state—which since 1983 has been zero). Congress enacted a 4-year phaseout of the federal credit for state death taxes starting in 2002, reducing Illinois collections in calendar years 2002 and 2003. A 2003 Illinois law made the rates of Illinois estate tax revert to their levels before the phaseout.

State revenue collected

Fiscal year	Receipts (millions)	Change	Fiscal year	Receipts (millions)	Change
1997	\$199.4	6.5%	2002	\$329.2	-8.8%
1998	250.4	25.6	2003	236.9	-28.0
1999	347.0	38.6	2004	221.7	-6.4
2000	348.0	0.3	2005	310.4	40.0
2001	361.0	3.7	2006	271.9	-12.4



Distribution:

- 1. 94% to the General Revenue Fund.
- 2. 6% to the Estate Tax Collection Distributive Fund for distribution to the county of residence of the decedent.

Other taxes on estates

Local: None are authorized by statute. Home-rule units probably could impose inheritance taxes, but they might be avoided by moving outside the unit imposing them before death.

Other states' taxes

Sixteen other states retained their estate taxes after repeal of the federal estate tax credit:

Connecticut	Minnesota	Oregon	Wisconsin
Kansas	Nebraska	Rhode Island	
Maine	New Jersey	Vermont	
Maryland	New York	Virginia	
Massachusetts	North Carolina	Washington	

Ten states impose their own inheritance taxes in addition to estate taxes:

Indiana	Nebraska
Iowa	New Jersey
Kansas	Oregon
Kentucky	Pennsylvania
Maryland	Tennessee

Alaska, Florida, and Nevada would have to amend their constitutions, and California law requires voter approval, to decouple from the federal tax.

Health-Care Assessments

Assessments are collected from medical providers to help fund Illinois' participation in Medical Assistance (Medicaid), thus qualifying it for the maximum amount of federal matching funds. The pool of federal plus state money obtained by this process goes to providers to treat patients. The providers that receive those payments (and are subject to these assessments) are hospitals, nursing homes, and facilities for the developmentally disabled. (305 ILCS 5/5A-1 ff., 5/5B-1 ff., 5/5C-1 ff., 5/15E-1 ff., and 5/15-1 ff.)

Rates and Bases

- 1. Hospital provider assessment: 2.5835% of adjusted gross hospital revenue for inpatient and outpatient services.
- 2. Developmentally disabled care provider assessment: 6% of the provider's adjusted gross developmentally disabled care revenue for the preceding fiscal year.
- 3. County hospital provider assessment (applies to Cook County Hospital only): an amount equal to 71.7% of the difference between total payments made to the Cook County Hospital from federal Medicaid funds and \$108.8 million, not to exceed the amount paid to the hospital in state Medicaid funds.
- 4. Nursing home license fee: \$1.50 per licensed nursing bed-day.

History: The original assessments became law in July 1991 and have changed considerably over the years.

1. Hospital services assessment: Initially this was equal to the positive difference between a hospital's anticipated annualized spending and its total Medicaid base-year spending. This was replaced by hospital provider assessment fees that declined over time from 2.5% in July 1992 to 1.25% (adjusted for Cigarette Tax contributions and changes in statewide hospital revenues) from July 1995 until July 1996, when the formula was changed again. Collection of these fees ceased in April 1997.

A 2004 act imposed a hospital services assessment of \$84.19 per occupied bed-day for fiscal years 2004 and 2005, beginning February 3, 2004. This assessment is reflected in the revenue collections shown on the next page for fiscal year 2005 (the first deposit reportedly was in March 2005).

- A 2005 act imposed a hospital services assessment of 2.5835% of each provider's adjusted gross hospital revenue for inpatient and outpatient services in fiscal years 2006, 2007, and 2008, beginning August 1, 2005. This assessment is not reflected in the revenue collections reported below.
- 2. Long-term-care assessment (nursing homes): 15% of each facility's gross receipts for services provided in the last state fiscal year. This was replaced by a long-term-care provider assessment fee from July 8, 1992 through June 30, 1993. This fee was abolished July 1, 1993 and replaced by the Nursing Home License Fee.
- 3. Developmentally disabled assessment: 15% of a facility's gross receipts for services provided in the last state fiscal year. This was replaced by a developmentally disabled care provider assessment fee of 13% from July 8, 1992 through July 13, 1993.
- 4. County hospital services assessment (on Cook County Hospital): An amount equal to 60% of the difference between total payments to the Cook County Hospital for federal Medicaid assistance funds and \$78 million. The percentage was 63% from July 8, 1992 through July 13, 1993.

State revenue collected

Hospital services*			County Hospital services	
Fiscal	Receipts		Receipts	
year	(millions)	Change	(millions)	Change
1997	\$161.9	-20.5%	\$403.2	7.8%
1998	4.5	-97.2	464.1	15.1
1999	0.0	-	473.6	2.0
2000	-	-	571.7	20.7
2001	-	-	606.2	6.0
2002	-	-	592.9	-2.2
2003	-	-	736.7	24.3
2004	-	-	827.0	12.3
2005	637.0	∞	895.8	8.3
2006	0.0	-	816.2	-8.9

Notes

The infinity symbol (∞) for FY 2005 reflects the fact that collections rose from zero the preceding year.

^{*} No assessments were collected from April 1, 1997 until February 3, 2004. The 1998 collections were on assessments made before that date. The 2005 collections reflect the tax of \$89.14 per occupied bed-day.

Nursi	Nursing home license fee					
Fiscal year	Receipts (millions)	Change				
1997	\$ 55.5	1.3%				
1998	57.6	3.8				
1999 2000	58.0 57.7	0.7 -0.5				
2000	54.4	-0.3 -5.7				
2001	54.4	-3.1				
2002	145.2	-16.9				
2003	62.3	37.8				
2004	54.1	-13.2				
2005	57.9 52.1	7.0				
2006	53.1	-8.3				

Total, all healthcare provider fees

Developmentally alsablea			care provider jees	
Fiscal	Receipts		Receipts	
year	(millions)	Change	(millions)	Change
1997	\$16.4	3.8%	\$ 637.0	-1.7%
1998	17.0	3.7	543.2	-14.7
1999	17.0	0.0	548.6	1.0
2000	17.0	0.0	646.4	17.8
2001	17.4	2.4	678.0	4.9
2002	17.8	2.3	655.9	-3.3
2003	19.0	6.7	818.0	24.7
2004	20.0	5.3	901.1	10.2
2005	20.6	3.0	1,611.3	78.8
2006	20.4	-1.0	889.7	-44.8

Distribution

- 1. Hospital services assessment fee: Hospital Provider Fund
 - (a) Hospital Provider Fund

Developmentally disabled

- (b) For FY's 2006, 2007, and 2008: Up to \$130 million of total assessments to the Health and Human Services Medicaid Trust Fund.
- 2. Nursing home license fee: Long-Term Care Provider Fund.
- 3. Developmentally disabled assessment fee: Developmentally Disabled Care Provider Fund.

4. County hospital services assessment (Cook County Hospital): County Hospital Services Trust Fund.

Other taxes on medical providers

Federal: None.

Local: None.

Other states' taxes

Medicaid costs have ballooned in recent decades. Other states, like Illinois, have tried to reduce effects on their budgets by adopting a variety of assessments and fees. Some tax each provider's gross receipts; others compute each provider's assessment based on its portion of Medicaid disbursements in the state; still others tax the number of licensed beds in the facility by patient day, month, or year. It is impossible to summarize the broad and constantly changing pattern accurately, but the following description is the best available as of April 2007.

Hospital-care assessments are imposed by 15 states, at rates ranging from 1% of gross patient services revenue in New York to 6.25% of such revenue (received by short-term, acute care, and children's hospitals) in Connecticut. New York also imposes an assessment based on each hospital's proportion of costs reported by all general hospitals statewide, limited to 0.1% of those statewide total costs. South Carolina's rate is based on each hospital's total expenditures as a percentage of statewide total hospital expenditures; Ohio's assessment is limited to 2% of total facility costs; and Rhode Island's hospital licensing fee is 3.56% of net patient revenue. Minnesota imposes an assessment of 2.0% of gross revenues and a surcharge of 1.56% of net patient revenue minus Medicare revenue. New Hampshire's rate, legislatively adjusted every 2 years, is now 6.0% of gross patient services. Texas imposes a rate of 1.25% of non-Medicaid gross revenue. Both Kentucky and West Virginia have rates of 2.5% of gross receipts. Maine's rate is 2.23% of net operating revenue; Kansas's is 1.83% of such revenue. New Mexico's rate is determined annually by the Human Services Department and cannot exceed 6% of annual gross revenue or \$8.82 per occupied bed-day. Oregon's tax is set annually by the Director of Human Services and cannot exceed 3% of net revenue; the current rate is 0.95%. Vermont imposes an assessment of 6.0% of net inpatient revenue.

Nursing-home care assessments, levied by 15 states, range from \$1 per bed-day in Ohio to \$6.92 per bed-day in Tennessee. Rhode Island and Utah impose a tax of 6.0% of gross patient revenue; Maine's is 6.0% of net operating revenue, and Kentucky's is 2.5% of gross revenue from non-Medicare patients. West Virginia imposes a fee of 0.7% of gross receipts for nursing services and 5.95% of gross receipts by nursing facilities. Alabama imposes an assessment of \$999.96 per bed-year and a supplemental privilege tax of \$200.04 per bed-year (total \$1,200), limited to 6% of gross revenues. Louisiana's fee is \$10 per occupied bedday; Vermont's is \$3,787.79 per licensed bed-year (\$10.38 per bed-day); and Wisconsin's is up to \$75 per licensed bed per month (about \$2.50 per bed-day). Arkansas charges a "nursing facility quality assurance fee" of 6% of statewide gross receipts for services; Washington imposes a quality maintenance fee of \$5.25 per patient-day (except for Medicare patients) in fiscal years 2006 and 2007, scheduled to decline to \$3 in fiscal years 2008 and 2009 and \$1.50 in fiscal years 2010 and 2011. Minnesota imposes a nursing home license surcharge of \$625 per licensed bed per year (\$1.71 per bed-day). Oregon's assessment, set annually by its Director of Human Services, cannot exceed 6% of gross revenue; the current rate is \$8.85 per occupied bed-day. In addition, programs of allinclusive care for the elderly are subject to a tax equal to 5% of the total capitation rate paid by its Department of Human Services. Connecticut imposes a resident user fee of \$15.90 per resident-day.

Health-care assessments for services to the developmentally disabled are imposed in 14 states. Minnesota charges 2.0% of gross receipts; Kentucky 4%; West Virginia 5.5%; and Maine, Nebraska, Tennessee, Vermont, and Washington 6% each. Rhode Island charges 25% of gross patient revenue. Wisconsin may charge up to \$445 per licensed bedmonth (\$1.22 per bed-day); Louisiana charges \$30 per occupied bed-day; and South Carolina charges \$8.50 per patient-day. New Mexico's rate is set annually by the Human Services Department and cannot exceed 6% of annual gross revenue or \$8.82 per occupied bed-day.

Six states tax pharmacy services. Four of them collect fixed amounts per prescription (10¢ in Alabama, Louisiana, and Vermont, and 15¢ in Kentucky). Minnesota collects 1.5% of the price for each prescription. Through June 30, 2007, Missouri taxes gross retail prescription receipts at a rate set by the Department of Social Services.

Three states tax physicians' services. West Virginia charges 0.8%, Minnesota 2%, and Kentucky 2.5% of gross physician revenue.

Other health-care assessments include a medical service transportation providers' fee of \$7.50 per trip in Louisiana; a tax on ambulatory care facilities at the lesser of 3.5% of gross receipts or \$200,000 in New Jersey; and amounts ranging from 0.7% to 5% of gross receipts (varying by kind of provider) in West Virginia. Kansas charges 5.9% of all non-Medicare premiums collected by an HMO if it has a state Medicaid managed-care contract. Minnesota imposes a health-care tax of 2% of gross revenue on surgical centers, wholesale drug distributors, hearing aid sales and repairs, and prescription eyewear; and a surcharge of 0.6% of total premium revenues on HMOs and Community Integrated Service Networks. Kentucky charges 2.5% of gross revenue for HMO services, 4% of gross revenue for community mental health services, and 5.5% of gross revenue for psychiatric residential treatment and Medicaid managed care organization services. Maryland imposes an annual assessment on all medical practitioners except pharmacists, and on self-insured health-care groups based on the ratio of their premiums to total earned premiums of all payers in the state. The total of all fees may not exceed \$10 million per fiscal year. Oregon imposes a tax on prepaid managed health services organizations, set annually by the Director of Human Services. It cannot exceed 6% of the managed care premiums, and its current rate is 5.8%. Vermont imposes a tax of 3.8% of net patient revenues for mental hospitals and psychiatric care facilities, and 18.45% of net operating revenues for home health agencies. West Virginia also imposes a tax on gross receipts of 1.75% for ambulatory service providers; 0.525% for chiropractic, dental, nursing, optometric, podiatry, psychological, and therapist services, and opticians; 5.0% on independent laboratory, X-ray, behavioral health, and community care services; and 2.2% on emergency ambulance service centers.

Federal law and regulations restrict what kinds of assessments states can use to match federal Medicaid payments. In general, the federal government does not allow a state to guarantee that each health-care provider will get back, in higher Medicaid payments, the entire amount it pays in assessments.

Hotel Operators' Tax

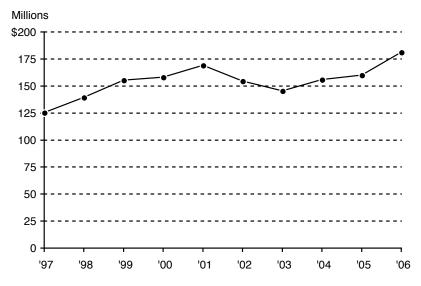
This tax is a percentage of each operator's gross receipts from operating a hotel or motel. Administered by Department of Revenue. (35 ILCS 145/1 ff.)

Rate and base: The tax is the sum of two rates: (a) 5% of 94% of gross rental receipts from transient guests, plus (b) 1% of 94% of gross rental receipts from such guests. (The additional 1% is earmarked for the Build Illinois Fund.) Receipts from permanent residents of a lodging place are exempt.

History: The hotel operators' occupation tax was enacted in 1961 at a rate of 3% of 97% of gross receipts from transient guests. From 1969 to 1984 the rate was 5% of 95% of gross receipts. The current rates were enacted in 1984 to help pay for a planned 1992 World's Fair. When that was cancelled, the revenue was earmarked for the Build Illinois program. A tax amnesty program in fiscal year 2004 allowed taxpayers to pay outstanding tax liabilities without penalties or interest; collections totaled \$223,211.

State revenue collected

Fiscal year	Receipts (millions)	Change	Fiscal year	Receipts (millions)	Change
1997	\$125.5	11.7%	2002	\$154.5	-8.7%
1998	139.5	11.2	2003	145.6	-5.8
1999	155.5	11.5	2004	156.1	7.2
2000	158.3	1.8	2005	160.1	2.6
2001	169.2	6.9	2006	181.3	13.2



Distribution:

- 1. 5% tax: (a) 40% to Build Illinois Fund, (b) 60% to General Revenue Fund. Of that, (i) \$13 million per fiscal year is transferred to the Illinois Sports Facilities Fund, (ii) 8% is deposited into the Local Tourism Fund, (iii) 4.5% is deposited into the International Tourism Fund, and (iv) 21% of net revenue from the tax is transferred from the General Revenue Fund to the Tourism Promotion Fund for use by the Department of Commerce and Economic Opportunity. (20 ILCS 665/4a)
- 2. Additional 1% tax: To the Build Illinois Fund.

Other taxes on hotels

Federal: None.

Local: State law permits Chicago to levy a tax up to 1% of gross rental receipts of hotel operators. The Illinois Department of Revenue collects the tax for Chicago (65 ILCS 5/8-3-13).

Other municipalities can impose taxes up to 5% of gross rental receipts of hotel operators. The money must be spent to promote tourism (65 ILCS 5/8-3-14). At least 48 cities collect such taxes, at rates ranging from 1% to 5%. A county may impose a tax up to 5% of the gross rental receipts of hotels not within municipalities that impose such a tax; proceeds must be spent to promote tourism (55 ILCS 5/5-1030). These taxes are administered and collected by those municipalities and counties.

Home-rule units are not bound by these limits (North Chicago collects 6%). Chicago collects a hotel accommodations tax of 3.5% of the gross rental or base charge.

The Illinois Sports Facilities Authority imposes a tax of 2% of 98% of gross rental receipts of hotel operators in Chicago to construct the new White Sox baseball park (70 ILCS 3205/19). The tax is collected by the Illinois Department of Revenue and paid to the Authority.

The Metropolitan Pier and Exposition Authority imposes a tax of 2.5% of gross receipts of hotel operators in Chicago to finance construction of the McCormick Place expansion project (70 ILCS 210/13(c)). The tax is collected by the Illinois Department of Revenue for the Authority.

The total effective tax rate on hotels and motels in Chicago is just over 14%:

State tax (6% of 94%)	5.64%
Chicago Municipal Tax (1% of 99%)	0.99
City tax	3.50
Illinois Sports Facilities Authority (2% of 98%)	1.96
Metropolitan Pier and Exposition Authority	2.50
Total	14.59%

Other states' taxes

Twelve other states impose taxes on hotel operators:

State	Percentage	
Vermont	9.0 %	
Delaware	8.0	
New Hampshire	8.0	
Hawaii	7.25	
Texas	6.0	
Arizona	5.5	
Massachusetts	5.0 +	14% surtax (totaling 5.7%) [†]
Alabama	4.0*	
Arkansas	2.0	
Idaho	2.0	
Nebraska	1.0	
Oklahoma	0.1	

[†] Local taxes of up to 4% may also be added.

^{* 5%} in 15 counties.

Ten states allow localities to impose taxes at a variety of rates.

State	Low	High
Alaska	3 %	10 %
Florida	7	12
Georgia	3	8
Maryland	3	8
Minnesota	1	6
Mississippi	1	3
New York	4	8.5
North Carolina	1	6
Pennsylvania	2	7
Tennessee	1.5	10

Eleven states allow localities to impose rates up to stated limits:

State	Limit
Indiana	5%
Iowa	7
Kentucky	3a
Michigan	5
New Jersey	6
North Dakota	2
Ohio	3
Utah	3 ^b
Virginia	2^{c}
Washington	2^{d}
Wisconsin	8

a. An additional 1.0% may be imposed in Kentucky if funding a convention center.

In Colorado, the rate is 9.75% in Denver and is limited to 2% in 24 counties. Louisiana parishes may impose hotel taxes up to 3% based on population, with two exceptions: The rate is 3% in Orleans Parish, and in New Orleans it is 75ϕ per occupied room per day if the hotel has up to 299 rooms, and \$1 per occupied room per day if it has 300+ rooms.

b. 3.5% in 1st Class counties in Utah.

c. 4% in one Virginia county.

d. 7% in the City of Seattle and 2.8% in King County which surrounds Seattle.

Michigan has an additional Convention Facility Development Tax, ranging from 1.5% to 6% for convention hotels based on total number of rooms. Two cities in Mississippi impose a daily charge—Jackson, 75¢ per occupied room per day; Newton, \$1 per occupied room per day. Missouri localities may impose two taxes with voter approval: a tourism sales tax up to 4% and a lodging tax up to 5%. Montana localities can impose a limited sales and use tax on lodgings. In Nevada, counties of up to 400,000 must impose a 1% lodgings tax, and counties of 400,000 or more a 2% lodgings tax. West Virginia cities may impose a 6% tax and counties a 3% tax.

Income Tax (Corporate)

This tax is imposed on the taxable income of corporations, associations, joint-stock companies, and cooperatives. (See also "Personal Property Tax Replacement Taxes" on page 77.) Most states use apportionment formulas to tax the income of firms doing business in more than one state (as Illinois once did). Now, sales in Illinois are the only determinant of how much of a multistate firm's income Illinois taxes. Administered by Department of Revenue. (35 ILCS 5/101 ff.)

Rate and base: 4.8% of the tax base, which is the taxpayer's federal taxable income with several modifications listed below.

The amount of tax otherwise due is reduced by credits of:

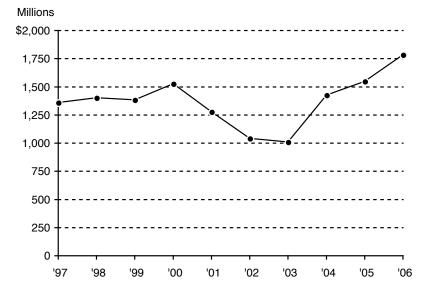
- 1. \$500 per eligible employee hired during the tax year to work full-time in an Illinois enterprise zone or federal Foreign Trade Zone.
- 2. 0.5% of amounts invested in qualified property in an enterprise zone or a River Edge Redevelopment Zone (can be carried forward for 5 years).
- 3. 0.5% of amounts invested in a qualified property by a high-impact business.
- 4. 20% of direct payroll costs for cooperative Tech-Prep vocational programs for students in high school—including services rendered by a Tech-Prep student or instructor that would otherwise be subject to withholding and are not claimed by another taxpayer.
- 5. 5% of expenses to operate a day-care facility for employees' dependents at a factory (may be carried forward for 2 years).
- 6. 5% of the annual costs of a child-care facility for employees. This credit is not available if the company claims a credit under the preceding item for on-site dependent care.
- 7. A credit negotiated between the taxpayer and the Department of Commerce and Economic Opportunity, based on the economic growth potential of a business project that provides capital improvements and new jobs, under the Economic Development for a Growing Economy (EDGE) Tax Credit Act. Credit for a project authorized under the Corporate Headquarters Relocation Act cannot be used more than 15 years. A firm with up to 100 employees can qualify if it plans a project involving investment of at least \$1 million in capital improvements and hiring of at least five new Illinois employees.

- 8. 50% of amounts donated to an affordable housing project authorized under the Illinois Housing Development Act (20 ILCS 3805/7.28). This credit is to continue through 2011.
- 9. 20% of Illinois production spending, plus 15% of an employer's Illinois labor expenditures, for employing residents of geographic areas with high poverty or high unemployment (limited to the first \$100,000 of wages paid) for a motion picture or television production approved by the Department of Commerce and Economic Opportunity under the Film Production Services Tax Credit Act (35 ILCS 15/1 ff.) (may be carried forward 5 years). These credits are to expire January 1, 2008.
- 10. 6.5% of qualifying costs for increased research and development activities in Illinois (credits earned after tax year 2002 can be carried forward 5 years).
- 11. 5% of qualified wages paid to Illinois residents who are qualified exoffenders. Total credit may not exceed \$600 per ex-offender.
- 12. 5% of qualified wages paid to Illinois residents who are qualified veterans, not to exceed \$600.

History: The corporate income tax was enacted in 1969 at a rate of 4%. The rate was temporarily increased to 4.8% from January 1, 1983 to June 30, 1984; it reverted to 4% on July 1, 1984; it rose again to 4.8% on July 1, 1989. It was scheduled to decline to 4.4% later; but on July 1, 1993 the 4.8% rate became permanent. Under the Illinois Constitution, the corporate income tax rate cannot exceed the individual rate by a ratio of more than 8 to 5. A phase-in of using sales within Illinois as the only determinant for allocating income among states began in 1998 and was complete at the end of 2000. In 2003 Illinois "decoupled" from the federal "bonus depreciation" (30% of the cost of some capital assets bought between September 10, 2001 and September 11, 2004). Illinois taxpayers must add back the 30% federal bonus depreciation on their Illinois returns, but can deduct the bonus depreciation amount over the following years. A 2004 act expanded the definition of "business income" (for all taxpayers that receive such income) to include all income that may be treated as apportionable business income under the U.S. Constitution, net of allowable deductions. A tax amnesty program in fiscal year 2004 allowed taxpayers to pay outstanding tax liabilities without penalty or interest; collections totaled \$271,613,123.

Stata	revenue	coll	lactad
State	revenue	COL	lecteu

Fiscal year	Receipts (millions)	Change	Fiscal year	Receipts (millions)	Change
1997	\$1,361.4	12.7%	2002	\$1,042.7	-18.5%
1998	1,402.0	3.0	2003	1,011.6	-3.0
1999	1,384.7	-1.2	2004	1,426.0	41.0
2000	1,527.4	10.3	2005	1,548.1	8.6
2001	1,279.1	-16.3	2006	1,784.3	15.3
			1		



Distribution:

- 1. 20% of gross receipts were to be deposited in the Income Tax Refund Fund in FY 2006. The Department of Revenue adjusts this percentage annually under a statutory formula. The percentage is 17.5% for FY 2007. Any surplus in the Refund Fund at the end of a fiscal year goes to the General Revenue Fund. (35 ILCS 5/901(c)(2))
- 2. Of the remainder:
 - (a) 10% to the Local Government Distributive Fund.
 - (b) 7.3% to the Education Assistance Fund.
 - (c) The remainder (82.7%) to the General Revenue Fund.

Other taxes on corporate income

Federal: The federal corporate income tax has a graduated schedule. There are eight brackets, with rates of 15% on taxable income up to \$50,000; 25% on taxable income from there to \$75,000; 34%

from there to \$100,000; 39% from there to \$335,000; 34% from there to \$10,000,000; 35% from there to \$15,000,000; 38% from there to \$18,333,333; and 35% on taxable income over \$18,333,333.

Local: No local tax is authorized by statute. The Illinois Constitution prohibits even home-rule units from imposing income taxes without statutory authorization.

Other states' taxes

Illinois is among 30 states that tax corporate income at flat rates. Their rates for 2007 are:

State	Rate	State	Rate
Pennsylvania	9.99 %	Oregon	6.6 %
Minnesota	9.8	Alabama	6.5
Rhode Island	9.0	Tennessee	6.5
California	8.84	Missouri	6.25
West Virginia	8.75	Georgia	6.0
Delaware	8.7	Oklahoma	6.0
Indiana	8.5	Virginia	6.0
New Hampshire	8.5	Florida	5.5
Wisconsin	7.9	South Carolina	5.0
Idaho	7.6	Utah	5.0
Connecticut	7.5	Illinois	4.8
Maryland	7.0	Colorado	4.63
Arizona	6.968	Texas	4.5
North Carolina	6.9	Kansas	4.0
Montana	6.75	Michigan	1.9

Thirteen states tax corporate income at graduated rates. Nevada, South Dakota, Washington, and Wyoming do not tax corporate income. Massachusetts imposes a tax at the greater of (a) \$2.60 per \$1,000 in value of taxable tangible property plus 9.5% of income, or (b) \$456. New York's rate is 7.5% of federal net income, 2.5% of entire net income, or 0.178¢ per \$1 of allocated capital—whichever is highest. Ohio imposes a franchise tax and a Commercial Activity Tax.

Illinois' corporate income tax rate is sometimes listed as 7.3%. That rate includes the 2.5% Personal Property Tax Replacement Income Tax collected for local governments, described on page 77.

Income Tax (Individual)

This tax is imposed on the taxable income of individuals, trusts, and estates. A \$2,000 personal exemption applies to each taxpayer, spouse, or dependent. An additional exemption of \$1,000 applies to any taxpayer or spouse who is at least 65 or blind (\$2,000 if both). Administered by Department of Revenue. (35 ILCS 5/101 ff.)

Rate and base: 3% on the taxpayer's base income, defined as federal adjusted gross income with the modifications below.

The following items are **added** to adjusted gross income:

- 1. Any interest, dividends, and capital gains that were excluded from federal adjusted gross income.
- 2. Distributive shares of additions from partnerships, estates, and trusts.
- 3. Any previously deducted property taxes if later refunded.
- 4. Any money withdrawn from a medical care savings account, plus interest on the account earned in the year of withdrawal. (Medical care savings accounts were first authorized in Illinois in 1994.)
- Unreimbursed costs of site remediation that were deducted in calculating federal adjusted gross income and are claimed for an Environmental Remediation Tax Credit.
- 6. Distributions from tuition programs other than the College Savings Pool or the Illinois Prepaid Tuition Trust Fund.

The following items are **subtracted** from adjusted gross income:

- 1. Interest received on Treasury bonds and notes.
- 2. In the case of property acquired before August 1, 1969 (effective date of the Illinois income tax) but sold after that date, appreciation in the property before that date.
- 3. Benefits from employee benefit and retirement plans, to the extent such plans are included in federal adjusted gross income.
- 4. Military and National Guard pay, and compensation to a government employee who was a prisoner of war.
- 5. State income tax refunds.
- 6. Distributive shares of subtractions from partnerships, estates, and trusts.
- 7. Dividends paid by corporations doing substantially all their business in an enterprise zone or foreign trade zone.

- 8. Recoveries from bad debts, prior taxes, and delinquency accounts.
- 9. Any amortizable bond premium disallowed as a federal deduction, and any expenses and interest costs incurred in earning federally taxexempt income and disallowed as a federal deduction.
- 10. Any contribution made to a job training project established under the Real Property Tax Increment Allocation Redevelopment Act.
- 11. Other income exempted by the Illinois Constitution or federal law.
- 12. Social Security and railroad retirement benefits.
- 13. Interest from Puerto Rican bonds, some kinds of Illinois bonds, and Illinois college savings bonds.
- 14. Payment of life, endowment, or annuity benefits to the taxpayer as an advance indemnity for a terminal illness.
- 15. Any federal or state bonus paid to veterans of the 1991 war in the Persian Gulf area.
- 16. Any amount included in a taxpayer's federal adjusted gross income as a result of the taxpayer's conversion of a traditional IRA to a Roth IRA.
- 17. Up to \$10,000 per tax year contributed to a College Savings Pool account or the Illinois Prepaid Tuition Trust Fund, if included in federal adjusted gross income.
- 18. Any amount received by a driver in a ridesharing arrangement using a motor vehicle

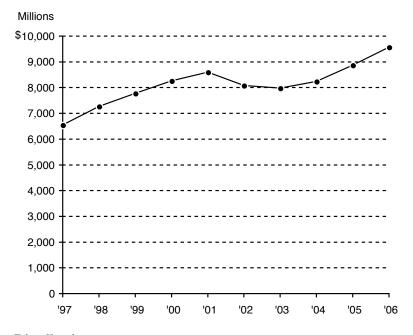
The amount of tax otherwise due is reduced by **credits** of:

- 1. \$500 per eligible employee hired during the tax year to work full-time in an Illinois enterprise zone or federal Foreign Trade Zone.
- 2. 0.5% of amounts invested in qualified property in an enterprise zone (can be carried forward for 5 years).
- 3. 0.5% of amounts invested in qualified property by a high-impact business.
- 4. 5% of property taxes paid on the taxpayer's principal residence.
- 5. 25% of qualified educational expenses (limited to tuition, book fees, and lab fees) exceeding \$250 at any public or private elementary or secondary school. The maximum credit is \$500.
- 6. 5% of the amount of the federal earned income tax credit.
- 7. 50% of donations to an affordable housing project authorized under the Illinois Housing Development Act (20 ILCS 3805/7.28). This credit lasts through 2011.

History: The individual income tax was enacted in 1969 at a rate of 2.5%. The rate was temporarily increased to 3% from January 1, 1983 to June 30, 1984; it reverted to 2.5% on July 1, 1984; and it rose again to 3% on July 1, 1989. It was scheduled to decline to 2.75% later; but on July 1, 1993 the 3% rate became permanent. A tax amnesty program in fiscal year 2004 allowed taxpayers to pay outstanding tax liabilities without penalty or interest; collections totaled \$40,156,054.

State revenue collected

Fiscal year	Receipts (millions)	Change	Fiscal year	Receipts (millions)	Change
1997	\$6,551.5	7.9%	2002	\$8,085.9	-6.1%
1998	7,268.4	10.9	2003	7,979.3	-1.3
1999	7,778.0	7.0	2004	8,236.1	3.2
2000	8,264.2	6.3	2005	8,872.5	7.7
2001	8,606.9	4.1	2006	9,568.0	7.8



Distribution:

1. 9.75% of gross receipts were deposited into the Income Tax Refund Fund for FY 2006. The Department of Revenue adjusts this percentage annually under a statutory formula. This percentage is 9.75% for

FY 2007. Any surplus in the Refund Fund at the end of the fiscal year goes to the General Revenue Fund. (35 ILCS 5/901(c)(1))

- 2. Of the remainder:
 - (a) 10% to the Local Government Distributive Fund.
 - (b) 7.3% to the Education Assistance Fund.
 - (c) The remainder (82.7%) to the General Revenue Fund.

Other taxes on personal income

Federal: The federal tax law has 6 brackets, with rates of 10%, 15%, 25%, 28%, 33%, and 35%.

Local: No local tax is authorized by statute. The Illinois Constitution prohibits even home-rule units from imposing income taxes without statutory authorization.

Other states' taxes

Individual income taxes are levied at graduated rates in 35 states. Illinois is among eight states that impose individual income taxes at flat rates. The remaining seven states have no income tax: Alaska, Florida, Nevada, South Dakota, Texas, Washington, and Wyoming.

The seven other states with flat rates are:

State	Rate(s)	Base
Colorado	4.63%	Federal taxable income under Internal Revenue Code §63
Massachusetts	12.0	Net capital gains; interest and dividends on accounts over \$100,000
	5.3	Other income
Tennessee	6.0	Stock dividends; interest on nonfederal bonds and other obligations
New Hampshire	5.0	Interest and dividend income
Michigan	3.9	Taxable income (as described in statute)
Indiana	3.4	Adjusted gross income
Pennsylvania	3.07	Specified classes of income

Insurance Taxes and Fees

The state imposes a number of taxes and fees on insurance companies. Foreign companies (those not incorporated in Illinois) pay a privilege tax. All companies writing fire or fire-related policies, including domestic companies, pay a fire marshal's tax. Insurance brokers writing nonstandard policies (such as coverage for amusement parks) with companies not licensed to do business in Illinois pay a surplus line producer's tax. Administered by Department of Insurance. (215 ILCS 5/408 to 5/416 and 5/445; 425 ILCS 25/12)

Various fees are also imposed on the activities of insurance companies. The fee collecting the most revenue is based on the amount of life insurance that domestic companies have in force in the state.

Rate and base:

- 1. Privilege tax on insurers and HMOs:
 - (a) 0.4% of net taxable written premiums for accident and health insurance.
 - (b) 0.5% of net taxable written premiums for all other types of insurance.
- 2. Fire marshal's tax: 1% of premiums on fire or fire-related insurance policies.
- 3. Surplus line producers' tax: 3.5% of gross insurance premiums from policies issued in Illinois.
- 4. Industrial Commission Operations Fund Surcharge: 1.5% of direct written premium for workers' compensation liability insurance.
- 5. Numerous other fees on particular types of insurance activities.

History: A 2% privilege tax on foreign companies was enacted in 1853, and retained when the state's insurance laws were consolidated into the Illinois Insurance Code in 1937. That tax was held unconstitutional by the Illinois Supreme Court in 1997. A new privilege tax, on all insurance companies, was enacted in 1998.

The fire marshal's tax was enacted in 1909 at a rate of 0.5% of all fire and fire-related insurance premiums paid in Illinois. The rate dropped to 0.25% in 1931, reverted to 0.5% in 1941, and doubled again to 1% in 1979.

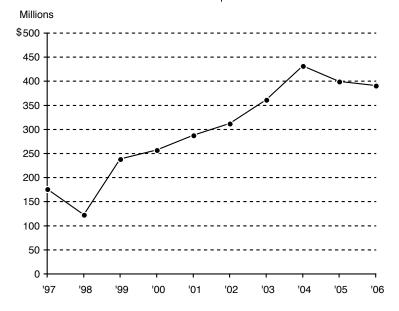
The surplus line producers' tax was enacted in 1937 at the rate of 2% of gross insurance premiums on surplus line policies in Illinois. It rose to 3% in 1963. A 2003 law increased the rate to 3.5%.

A life insurance policy fee on domestic companies of 3¢ per \$1,000 of direct life insurance policies in force was enacted in 1979, but abolished in 1998.

The Illinois Workers' Compensation Commission Operations Fund Surcharge was enacted in 2003 at a rate of 1.5% of direct written premiums for employers' liabilities under the Workers' Compensation Act (820 ILCS 305/1 ff.) or Workers' Occupational Diseases Act (820 ILCS 310/1 ff.). The surcharge was reduced to 1.01% in 2004. It is imposed on every company licensed or authorized by the Department of Insurance.

State revenue collected

Fiscal year	Receipts (millions)	Change	Fiscal year	Receipts (millions)	Change
1997	\$176.1	-7.0%	2002	\$312.4	8.5%
1998	122.8	-30.6	2003	361.5	15.7
1999	238.5	94.2	2004	431.7	19.4
2000	257.6	8.0	2005	399.8	-7.4
2001	287.9	11.8	2006	391.4	-2.1



Distribution:

- 1. Insurance taxes and fees to the General Revenue Fund.
- 2. Insurance fees imposed under 215 ILCS 5/408 to the Insurance Financial Regulation Fund. If the Fund exceeds \$100,000 at fiscal yearend, the excess goes to the General Revenue Fund.

- 3. Fire marshal's tax to the Fire Prevention Fund.
- Fees collected from companies writing workers' compensation and employers' liability insurance policies to the Insurance Producers' Administration Fund.
- 5. A percentage (set annually by the Department of Insurance) of privilege tax and retaliatory tax revenue to the Insurance Premium Tax Refund Fund.
- Illinois Workers' Compensation Commission Operations Fund Surcharge to Illinois Workers' Compensation Commission Operations Fund.

Other taxes on insurance companies

Federal: Insurance companies incorporated in other states and operating in Illinois pay taxes at these rates:

- 1. 4% of premiums on casualty insurance and indemnity bonds.
- 2. 1% of premiums on life insurance, sickness and accident policies, and annuity contracts.
- 3. 1% of premiums on reinsurance under policies listed above.

Local: Fire insurance companies headquartered outside Illinois pay a tax of 2% of their gross receipts from premiums on fire insurance policies in force in municipalities or fire protection districts. The tax is paid directly to the fire protection district or municipal treasurer (who, in cities of under 250,000, must pay it directly to the treasurer of the fire department to be used "upon the order of the fire department for the maintenance, use and benefit of the department"). (65 ILCS 5/11-10-1 and 5/11-10-2)

Other taxes by non-home-rule units are prohibited by statute. Home-rule taxation probably is prohibited by the Illinois Constitution, art. 7, subsec. 6(e) as a tax on occupations.

Other states' taxes

All states impose a variety of privilege taxes and fees on insurers. Eleven states have rates under 2%; 32 have rates between 2% and 3%; and three have rates over 3%. Louisiana imposes a \$140 minimum tax if a company's total annual premiums are \$7,000 or less, and adds \$225 per \$10,000 of premiums over \$7,000. Oregon has phased out its insurance taxes but included insurance companies in its corporate excise tax.

Insurance tax rates are complicated by "retaliatory" taxes that nearly every state has enacted. These impose higher rates on insurers from any state that taxes out-of-state insurers at a higher rate than its own insurers.

Liquor Taxes and Fees

A tax is imposed on the privilege of making or distributing alcoholic beverages in Illinois, based on beverage type and volume. The Illinois Liquor Control Commission also imposes a variety of annual fees on each manufacturer, distributor, and retail seller. Administered by Department of Revenue. (235 ILCS 5/8-1 ff.)

Rate and base (per gallon): 18.5ϕ on beer and cider with 0.5% to 7% alcohol; 73ϕ on wine (excluding cider with up to 7% alcohol); \$4.50 on distilled liquor. Annual Liquor Control Commission fees are \$500 for retail sellers, and \$25 to \$3,600 on some manufacturers.

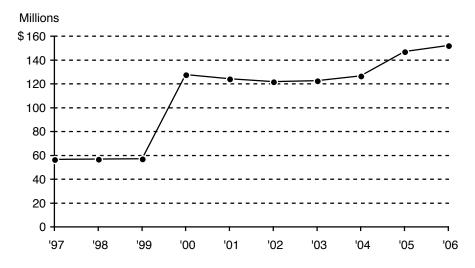
History: The present liquor tax was enacted in 1934. Rates since then are shown below

	Rate per gallon			
Year	Beer and	Wine up	Wine over	Distilled
	cider	to 14% alc.	14% alc.	liquor
1934	2 ¢	10¢	25¢	\$0.50
1941	4	15	40	1.00
1959	6	23	60	1.52
1969	7	23	60	2.00
1999	18.5	73	73	4.50

A tax amnesty program in fiscal year 2004 allowed taxpayers to pay outstanding tax liabilities without penalty or interest. Collections totaled \$16,669.

State revenue collected

	Tax	Taxes		se fees
Fiscal year	Receipts (millions)	Change	Receipts (millions)	Change
1997	\$ 56.6	-2.9%	\$4.4	10.0%
1998	57.0	0.7	4.2	-4.5
1999	57.2	0.4	4.1	-2.4
2000	127.9	123.6	4.2	2.4
2001	124.3	2.8	4.0	-4.7
2002	122.0	1.9	4.1	2.5
2003	122.8	0.7	4.1	0.0
2004	126.8	3.3	5.9	43.9
2005	147.2	16.1	5.9	0.0
2006	152.3	3.5	5.8	-1.7



Collections by Type of Beverage

When reporting liquor tax revenue to the Comptroller, the Department of Revenue lists only total revenue, not classified by type of beverage. The data below, obtained directly from the Department, show collections (in millions of dollars) by beverage class.

Fiscal	Liquor					
year	Beer	Change	20% or more	Change		
1997	\$18.9	-2.6%	\$31.3	-1.9%		
1998	19.2	1.6	30.7	-1.9		
1999	19.4	1.0	30.8	0.3		
2000	48.1	147.9	63.2	105.2		
2001	52.1	8.3	69.9	10.6		
2002	52.6	1.0	70.4	0.7		
2003	53.0	0.8	69.8	-0.9		
2004	51.9	-2.1	80.6	15.5		
2005	51.5	-0.8	78.4	-2.7		
2006	52.2	1.4	81.7	4.2		

Fiscal	Wine or liquor up to 14% alcohol		Wine or liquor over 14% but less than 20%	
year	Amount	Change	Amount	Change
1997	\$ 5.3	3.9%	\$1.6	-5.9%
1998	5.4	1.9	1.6	0.0
1999	5.1	-5.6	1.5	-6.3
2000	14.7	188.2	2.1	40.0
2001	16.3	10.9	1.7	-19.0
2002	16.7	2.5	1.7	0.0
2003	16.9	1.2	1.7	0.0
2004	18.1	7.1	1.7	0.0
2005	18.5	2.2	1.6	-5.9
2006	18.9	2.2	1.5	-6.3

Distribution:

- 1. Liquor tax revenue to the General Revenue Fund;
- 2. Retailer's license fee:
 - (a) \$250 to the Dram Shop Fund;
 - (b) \$250 to the General Revenue Fund;
- 3. All other license fees to the Dram Shop Fund.

Other taxes on alcoholic beverages

Federal: The federal tax on distilled liquor is based on the number of "proof gallons" sold. A proof gallon is a gallon of liquor containing 50% alcohol (equivalent to one-half gallon of pure alcohol). The rate has been \$13.50 per proof gallon since January 1, 1991. An 80-proof beverage (40% alcohol) is taxed at \$10.80 per gallon of beverage; 100-proof at \$13.50; and 120-proof at \$16.20.

Class of beverage		Tax per gallon	
Beer		\$.58	
Wine	Up to 14% alcohol	1.07	
	14% to 21% alcohol	1.57	
	21% to 24% alcohol	3.15	
	Artificially carbonated	3.30	
	Sparkling	3.40	
Distilled liquor (per 100-proof gallon)		13.50	

Local: Municipalities and counties collect liquor fees. Home-rule units can impose taxes. Cook County's tax per gallon is 6ϕ on beer, 16ϕ on wine of up to 14% alcohol, 30ϕ on wine over 14% alcohol, and \$2 on distilled liquor. Chicago's tax per gallon is 16ϕ on beer, 20ϕ on alcoholic liquor up to 14% alcohol, 50ϕ on alcoholic liquor over 14% but less than 20% alcohol, and \$1.50 on distilled liquor or wines with over 20% alcohol.

Other states' taxes

Taxes on alcoholic beverages vary greatly among the 32 states, including Illinois, that license sellers of alcoholic beverages (rather than selling them from state-run stores). The approximate ranges of rates are:

Beverage class	Rates per gallon				
Beer	\$0.02 (Wyoming)	to	\$ 1.07 (Alaska)		
Wine up to 14%	0.11 (Louisiana)	to	2.50 (Alaska)		
Wine over 14%	0.19 (New York)	to	5.68 (New Mexico)		
Spirits	1.50 (Maryland)	to	12.80 (Alaska)		

The 18 liquor monopoly states are:

Alabama	Oregon
Idaho	Pennsylvania
Iowa	Utah
Maine	Vermont
Michigan	Virginia
Mississippi	Washington
Montana	West Virginia
New Hampshire	Wyoming
North Carolina	
Ohio	

Lottery

The Illinois State Lottery was authorized in 1974. It gets revenues from ticket sales for games; agent fees; and interest on funds held. After the Lottery pays prizes, agent commissions, and administrative costs, net receipts go to the Common School Fund. Administered by Department of Revenue. (20 ILCS 1605/1 ff.)

Rate and base: The lottery law initially provided that "net lottery revenue" could never be less than 40% of total revenue from lottery ticket sales. That made it difficult to finance the startup costs of a daily game. An exception authorizing net revenue to fall below 40% was enacted for fiscal years 1979, 1980, and 1981 to allow operation of a daily game. The 40% requirement was repealed in 1981.

History: Total lottery revenue and net receipts to the state were substantial in fiscal years 1975 and 1976, but by fiscal year 1979 had dropped almost 62%. Variations of the 50¢ and \$1 games were tried, but none brought in revenue at levels matching those of fiscal year 1976.

A "Daily" on-line game (Pick 3) was started in 1980, bringing a significant increase in sales (about 24% higher in fiscal year 1981 than in 1976). A second "Daily" game (Pick 4) was added in 1984. Although several years had flat or slightly declining sales, the overall sales trend has been upward, with gross sales reaching nearly \$2 billion in fiscal year 2006.

A weekly "Lotto" game was added in 1983. A second weekly "Lotto" game was added in 1986 but replaced with a "Lotto 7" game in 1987. "Lotto 7" was replaced in 1988 with a game now called "Little Lotto," and the Lotto game returned to its twice-weekly drawing format in 1990. Current lottery games include the two daily games (Pick 3 and Pick 4), with drawings twice each day on Monday through Saturday, and once on Sunday; "Little Lotto" with seven drawings per week; "Lotto" with 2 drawings per week; and some 65 instant games. What is now called "Mega Millions"—a multistate lotto game conducted jointly with 10 other states—began in September 1996 with drawings on Tuesdays and Fridays.

Net revenues for state use, after paying prizes, advertising, and administrative expenses, did not exceed \$100 million until fiscal year 1982, when they were \$137.6 million. Net revenue reached about \$500 million in fiscal year 1985, and has remained between \$500 and \$610 million per year

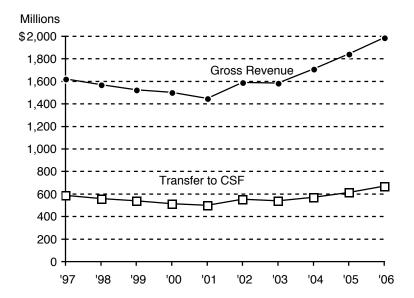
Lottery 69

since then. It declined in recent years to a low of \$501 million in fiscal year 2001, but recovered to \$555 million in fiscal year 2002, and set a new record of \$670 million in fiscal year 2006.

A 1985 law requires that net lottery revenue (after expenses listed above) be deposited into the Common School Fund, with three exceptions: net proceeds from a game designated by the Department for the Illinois Land Grant Collegiate Athletics Fund are distributed to the University of Illinois Athletic Association (20 ILCS 1605/21.2); net revenues from a special instant scratch-off game called "Ticket for the Cure" go to the "Ticket for the Cure" Fund to fund breast cancer research and provide services for victims (20 ILCS 1605/21.5); and net revenue from a special instant scratch-off game to benefit Illinois Veterans goes to the Illinois Veterans Assistance Fund for research or services related to veterans' post-traumatic stress disorder, homelessness, health insurance costs, disability benefits, and long-term care (20 ILCS 1605/21.6). Transfers of net proceeds to the "Ticket for the Cure" Fund for fiscal year 2006 totaled \$2,372,861; total transfers to the Veterans Assistance Fund were \$1,299,981.

State revenue collected

Fiscal year	Gross revenues (millions)	Transfers to Common School Fund (millions)	Change	Transfers as % of gross revenues
1997	\$1,622.7	\$587.1	-1.2%	36.2%
1998	1,570.0	560.0	-4.6	35.7
1999	1,526.0	540.0	-3.6	35.4
2000	1,503.9	515.2	-4.6	34.3
2001	1,449.8	501.0	-3.6	34.6
2002	1,590.0	555.1	10.8	34.9
2003	1,585.8	540.3	-2.7	34.1
2004	1,709.2	570.1	5.5	33.4
2005	1,843.0	614.0	7.7	33.3
2006	1,989.2	670.5	9.2	33.7



Disposition: Net revenue (about 36% of gross) to the Common School Fund. (About 54% of gross revenue goes for prizes, 6% for agents' commissions, and 4% for other operating expenses.)

Other revenue from lotteries

Federal: Lotteries authorized by state laws are exempt from federal gambling taxes.

Local: Lotteries are illegal except as authorized by Illinois law. All municipalities and counties are authorized to license raffles and charge license fees to be set by their governing bodies (230 ILCS 15/l ff.).

Other states' lotteries

Forty-one other states operate lotteries. Those with net receipts over \$200 million are listed on the next page.

Lottery 71

Net receipts (millions)					
State	FY 2005	FY 2006	Change		
New York	\$2,062.7	\$2,202.6	6.8%		
California	1,148.8	1,258.5	9.6		
Florida	1,103.6	1,224.7	11.0		
Texas	1,070.3	1,090.3	1.9		
Pennsylvania	851.8	992.4	16.5		
Massachusetts	936.1	951.2	1.6		
New Jersey	812.1	844.2	4.0		
Georgia	802.2	822.4	2.5		
Michigan	667.6	688.0	3.1		
Illinois	614.0	670.5	9.2		
Ohio	645.1	646.3	0.2		
West Virginia	563.3	610.0	8.3		
Oregon	401.6	570.7	42.1		
Maryland	477.1	501.0	5.0		
Virginia	423.5	454.0	7.2		
Rhode Island	307.6	323.9	5.3		
South Carolina	279.7	320.6	14.6		
Delaware	297.9	316.0	6.1		
Connecticut	268.5	284.9	6.1		
Tennessee	234.3	284.7	21.5		
Minami	210.6	260.7	10.2		
Missouri	218.6	260.7	19.2		
Indiana	188.9	216.5	14.6		
Kentucky	158.2	204.3	29.1		

Motor Fuel Taxes

The motor fuel tax is imposed on the privilege of operating motor vehicles on public highways or waterways in Illinois. It is paid by distributors and suppliers, who include it in the retail price. Aircraft fuels are exempt. Administered by Department of Revenue. (35 ILCS 505/l ff.) The Department also collects a tax of $0.3 \, \text{¢}$ per gallon, and an environmental impact fee of $0.8 \, \text{¢}$ per gallon, to fund cleanup of underground storage tanks (35 ILCS 505/2a and 415 ILCS 125/301 ff.). Finally, Illinois' sales tax applies to motor fuel; see "Sales and Use Taxes" beginning on page 106.

Rates and base:

- 1. Gasoline: 19¢ per gallon.
- 2. Special fuel (mostly diesel fuel): 21.5¢ per gallon.
- 3. Additional levies for the Underground Storage Tank Fund on gasoline, special fuel, aviation fuel (unless sold at O'Hare or Midway Airports), kerosene, and home heating oil:
 - (a) 0.3¢ per gallon tax (until 2013);
 - (b) 0.8¢ per gallon environmental impact fee (until 2013).

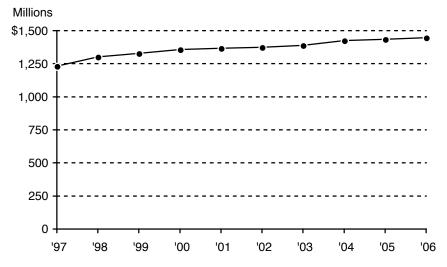
History: A motor fuel tax was enacted in 1927 at 2ϕ per gallon. Rates since then are shown below

Tax per gallon			1	Tax per	gallon
Year	Gasoline	Diesel fuel	Year	Gasoline	Diesel fuel
1927	2.0¢	2.0¢	1983	11.0¢	13.5¢
1929	3.0	3.0	1984	12.0	14.5
1951	4.0	4.0	1985	13.0	15.5
1953	5.0	5.0	1989	16.0	18.5
1967	6.0	6.0	1990	19.3	21.8
1969	7.5	7.5	1996	20.1	22.6

A leaking underground storage tanks tax of 0.3¢ per gallon was added in 1990, and the 0.8¢ environmental impact fee in 1996. A tax amnesty program in fiscal year 2004 allowed taxpayers to pay outstanding tax liabilities without penalty or interest. Amnesty collections totaled \$1,964,758.

Stata	revenue	aall	laatad	
State	revenue	COI	lecteu	

Fiscal year	Receipts (millions)	Change	Fiscal year	Receipts (millions)	Change
1997	\$1,232.3	2.5%	2002	\$1,373.5	0.5%
1998	1,300.7	5.6	2003	1,388.3	1.1
1999	1,328.7	2.2	2004	1,423.8	2.6
2000	1,356.3	2.1	2005	1,434.6	0.8
2001	1,366.6	0.8	2006	1,446.1	0.8



Distribution: All motor fuel tax revenue goes on the Motor Fuel Tax Fund. Distributions from the Fund are as follows:

- 1. 2.5¢ per gallon from collections on special fuel to the State Construction Account Fund.
- 2. \$5,040,000 per year to the State Boating Act Fund.
- 3. \$27 million per year to the Grade Crossing Protection Fund.
- 4. \$30 million per year (through June 30, 2008) to the Vehicle Inspection Fund to administer the Vehicle Emissions Inspection Law of 1995.
- 5. Sufficient amounts to:
 - (a) the Department of Revenue for administrative expenses and refunds; and
 - (b) the Department of Transportation to:
 - administer motor fuel tax distribution to local governments;

- pay motor fuel tax refunds to other states under reciprocal agreements; and
- pay Illinois Court of Claims judgments.

6. Of the remainder:

- (a) 45.6% is apportioned as follows:
 - 37% to the State Construction Account Fund;
 - 63% to the State Road Fund (\$15 million is reserved for bridge construction in townships and road districts); and
- (b) 54.4% is apportioned as follows:
 - 49.10% to municipalities, distributed by population;
 - 16.74% to Cook County;
 - 18.27% to the other 101 counties based on motor vehicle license fees collected in each county; and
 - 15.89% to townships and road districts, distributed among counties in proportion to township and road district mileage, and redistributed within each county in proportion to road mileage in each township or road district.

All revenue from the tax of 0.3ϕ per gallon and the fee of 0.8% per gallon for underground storage tank cleanup goes to the Underground Storage Tank Fund.

Other taxes on motor fuels

Federal: 18.4¢ per gallon on gasoline and 24.4¢ per gallon on diesel fuel.

Local: Home-rule units can tax motor fuels. Cook County collects 6¢ per gallon, and Chicago 5¢. DuPage, Kane, and McHenry Counties can impose taxes up to 4¢ per gallon without a referendum (55 ILCS 5/5-1035.1). DuPage and McHenry Counties collect 4¢, and Kane collects 2¢. Any city of over 100,000 can also impose a tax of 1¢ per gallon by referendum (65 ILCS 5/8-11-15). Rockford imposes a tax under that provision. In addition, 18 home-rule cities impose taxes. Local taxes are summarized in the following table. (Amounts in the "Total" column include the 19¢ state tax.)

	County	City	Total
Cook County	6.0¢	-	25.0¢
Chicago	6.0	5.0¢	30.0
Evergreen Park	6.0	3.0	28.0
Berwyn, Burbank, Cicero, Rosemont	6.0	2.0	27.0
Des Plaines, Dolton, Park Ridge	6.0	1.0	26.0
DuPage County	4.0	-	23.0
Bolingbrook	4.0	5.0	28.0
Naperville	4.0	2.0	25.0
Kane County	2.0	-	21.0
McHenry County	4.0	-	23.0
Other localities			
Pekin	-	4.0	23.0
Carbondale, Peoria	-	2.0	21.0
Channahon, Galesburg,			
Joliet, Rock Island, Rockford	_	1.0	20.0
Moline	-	0.5	19.5

Other states' taxes

Forty-two states tax motor fuel at fixed rates per gallon. Rates on gasoline and gasohol range from 8¢ in Alaska to 34.0¢ (rising to 38¢ on July 1, 2007) in Washington; rates for diesel fuel range from 8¢ in Alaska to 38.1¢ in Pennsylvania. Eight other states reset rates per gallon periodically based on the retail or wholesale price of motor fuel, or on other factors. Their latest available rates were:

State	Variable rate	Adjusted each	Amount per gal. (Jan. 2007)
Wisconsin	30.9¢ (2006) ¹	year	32.9 ¢
West Virginia	$11¢ (2007)^2$	year	31.5
North	17.5¢ per gal. plus the		
Carolina	greater of 7% or 3.5¢	year	30.15
Ohio	17ϕ + fixed rate ³	year	28.0
Nebraska	12.1ϕ + fixed rate	6 months	28.0
Delaware	Based on avg. wholesale price	year	23.0
Massachusetts	19.1% of avg. wholesale price ⁴	quarter	21.0
Kentucky	9% of avg. wholesale price	quarter	19.7
Florida	Based on CPI	year	15.3

- Wisconsin's rate is indexed to changes in the national Consumer Price Index for All Urban Consumers.
- 2. Set annually by State Tax Department.
- 3. Varies with highway maintenance costs and fuel consumption.
- 4. Minimum tax is 21¢ per gallon.

Sales Taxes on Motor Fuel

Illinois is among 10 states that collect general sales taxes on motor fuels:

California	Indiana
Florida	Michigan
Georgia	New York
Hawaii	Virginia*
Illinois	West Virginia

^{*} A 2% sales tax applies only in areas served by mass transit.

Personal Property Tax Replacement Taxes

The Illinois Constitution of 1970 required that all ad valorem (valuebased) personal property taxes be abolished by 1979. The personal property tax was already limited to businesses, because a 1970 amendment to the former (1870) Constitution had abolished it as to individuals. In 1979 the General Assembly replaced the personal property tax on businesses with an income tax on corporations and an invested capital tax on public utilities. A 1997 law repealed the invested capital tax as to electricity distributors (except electric cooperatives) and telecommunications distributors. Electricity distributors now pay a personal property tax replacement tax based on amounts of electricity delivered in Illinois; telecommunications distributors pay a telecommunications infrastructure maintenance fee. Electric cooperatives still pay the invested capital tax. These taxes are administered by the Department of Revenue. (35 ILCS 635/1 ff. (telecommunications companies); 615/2a.1 (gas distribution companies); 620/2a.1 (electric companies); and 625/3 (water companies))

1. Personal Property Tax Replacement Income Tax

This tax is imposed on the net income of corporations, business partnerships, trusts, and "S" corporations. Administered by Department of Revenue. (35 ILCS 5/201(c))

Rate and base:

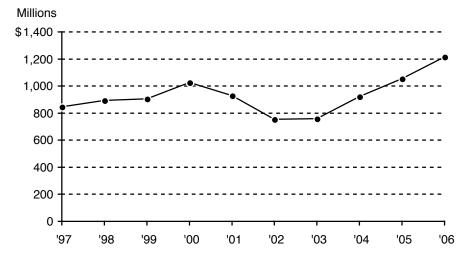
- 1. Corporations: 2.5% of federal taxable income.
- 2. Partnerships, trusts, and "S" corporations: 1.5% of federal taxable income.

Since July 1, 1984 an investment tax credit of 0.5% has been allowed against this tax liability for buying equipment used in manufacturing, mining, or retailing. A further 0.5% credit is allowed if the company's Illinois employment base expanded 1% over the preceding year's. The latter credit can be carried forward up to 5 years, but will not apply to property acquired after 2008.

History: The tax took effect July 1, 1979 at 2.85%. On January 1, 1981 its rate dropped to 2.5%.

64.4.		a all a a 4 a d
State	revenue	collected

Fiscal year	Receipts (millions)	Change	Fiscal year	Receipts (millions)	Change
1997	\$ 845.7	12.2%	2002	\$ 754.5	-18.9%
1998	894.7	5.8	2003	759.9	0.7
1999	905.3	1.2	2004	921.7	21.3
2000	1,025.6	13.3	2005	1,055.2	14.5
2001	930.4	-9.3	2006	1,216.0	15.2



Distribution: From Personal Property Tax Replacement Fund: 51.65% to local governments in Cook County based on their shares of personal property tax collections in 1976; 48.35% to local governments in the other 101 counties based on their shares of personal property tax collections in 1977.

Other taxes in lieu of personal property taxes

Federal: None.

Local: None.

Other states

No other state imposes a tax based on the invested capital of public utility companies, or an income tax specifically designated to replace a personal property tax.

2. Invested Capital Tax

This tax is imposed on the invested capital of rural electric cooperatives and businesses that sell gas, electric, or water services. It does not apply to municipally owned electric and water companies, or to telephone cooperatives. (35 ILCS 615/2a.1, 620/2a.1(b), and 625/3)

Rate and base: The rate is 0.8% of capital invested in gas, electric, and water facilities in service during the taxable period. Invested capital is defined as the average of the totals at the beginning and end of the taxable period of shareholders' equity and long-term debt attributable to Illinois, minus investments in and advances to all corporations, as set forth on the balance sheets in the company's annual report to the Illinois Commerce Commission for the taxable period.

History: The tax took effect July 1, 1979.

Distribution: Same as Personal Property Tax Replacement Income Tax.

3. Electricity Distribution Tax

This tax is imposed on electricity distributors except electric cooperatives. Annual revenue from this tax is limited to an amount that was set in 1998 at \$145.3 million and is increased each year as follows: revenue for the preceding year is multiplied by the lesser of (a) the percentage increase in the Consumer Price Index for All Urban Consumers, All Items (CPI-U) for that year or (b) 5%. If that limit is exceeded in a year, the Department of Revenue will issue credit memoranda to reduce all tax-payers' future liability. (35 ILCS 620/2a.1)

Rate and base:

Kv	vh distribute per month	d	Tax per kwh
First	500	million	0.031¢
Next	1	billion	0.050
Next	2.5	billion	0.070
Next	4	billion	0.140
Next	7	billion	0.180
Next	3	billion	0.142
Over	18	billion	0.131

History: The tax took effect January 1, 1998.

Distribution: Same as Personal Property Tax Replacement Income Tax.

4. Telecommunications Infrastructure Maintenance Fee

This state tax is imposed on telecommunications services, including provision of messages or information through local, toll, and wide-area telephone services; channel, telegraph, teletypewriter, computer exchange, private line, and specialized mobile radio services; and any other transmission of messages or information by electronic or similar means, between or among points by wire, cable, fiber optics, laser, microwave, radio, satellite, or similar methods. (35 ILCS 635/10, 635/15, and 635/25b)

Rate and base: 0.5% of the retailer's gross charges for telecommunications services.

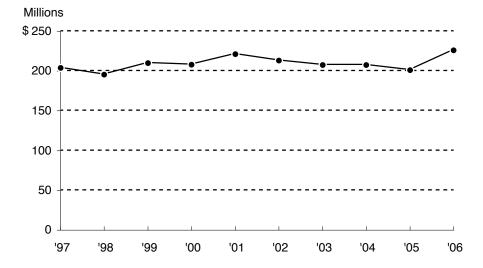
History: The tax took effect January 1, 1998. A tax amnesty program in fiscal year 2004 allowed taxpayers to pay outstanding tax liabilities without penalty or interest. Amnesty collections totaled \$442,627.

Distribution: Same as Personal Property Tax Replacement Income Tax.

Public utility companies report liability for the Invested Capital Tax, Electricity Distribution Tax, and Telecommunications Infrastructure Maintenance Fee to the Department of Revenue on the same tax form. The Department of Revenue does not separately tabulate amounts collected for these three taxes.

State revenue collected (from the Invested Capital Tax, Electricity Distribution Tax, and Telecommunications Infrastructure Maintenance Fee)

Fiscal year	Receipts (millions)	Change	Fiscal year	Receipts (millions)	Change
1997	\$204.3	-3.7%	2002	\$213.2	-3.8%
1998	195.8	-4.2	2003	207.6	-2.6
1999	210.2	7.4	2004	207.6	0.0
2000	208.0	-1.0	2005	201.3	-3.0
2001	221.6	6.5	2006	226.4	12.5



Public Utility Taxes

There is one tax each on companies selling electricity, communications, and natural gas. In addition, communications and gas companies must pay an intrastate gross revenue tax to help fund the Illinois Commerce Commission. (Part of the Electric Excise Tax discussed below also funds the Commission.)

1. Electricity Excise Tax

Until August 1, 1998 the Public Utilities Revenue Tax was based on gross revenue of companies distributing and selling electricity in Illinois. Such companies were authorized to pass the tax on to consumers through a charge equal to the tax. On that date the tax was replaced by a new Electricity Excise Tax on electric users in Illinois. Electric suppliers add this tax to residential customers' bills. Nonresidential customers can register as "self-assessing purchasers" and pay the tax directly to the Department of Revenue. Both the old and new laws exempt electricity used by municipalities to operate public transportation systems they own. Administered by Department of Revenue. (35 ILCS 640/2-1 ff.; see also 220 ILCS 5/9-222)

Rate and base:

Residential customers:

	h used month	Tax per kwh	Kwh used per month		Tax per kwh
First	2,000	0.330¢	Next	2,000,000	0.270¢
Next	48,000	0.319	Next	2,000,000	0.254
Next	50,000	0.303	Next	5,000,000	0.233
Next	400,000	0.297	Next	10,000,000	0.207
Next	500,000	0.286	Over	20,000,000	0.202

Self-assessing (nonresidential) purchasers: 5.1% of purchase price.

Customers of municipal electric systems and rural electric cooperatives pay the lesser of (a) 0.32¢ per kilowatt-hour or (b) 5% of purchase price.

See "Note on Abatement of Public Utility Taxes" on page 91.

Exemption: A business enterprise classified by the Department of Commerce and Economic Opportunity as a "high impact business," if it intends either (a) to make a minimum investment of \$12 million and create 500 full-time jobs, or (b) to make a minimum investment of \$30 million and retain at least 1,500 full-time jobs at an Illinois location, is partly or fully exempt from this tax for up to 20 years as determined by the Department. (220 ILCS 5/9-222.1A)

History: A 3% tax on public utilities' (electric) gross revenue was enacted in 1937. The rate was changed three times in the 1960s, eventually settling in 1967 at 5% of gross revenue. In 1985 it was set at the lesser of 5% or 0.32¢ per kilowatt-hour sold to each customer. That tax was repealed by a 1997 law deregulating the electric industry, and replaced on August 1, 1998 by the new excise tax. On that date the excise tax also replaced the intrastate gross (electric) revenue tax of 0.08% used to fund the Illinois Commerce Commission. The General Assembly intended the excise tax to raise substantially the same amount of revenue as the gross revenue taxes it replaced.

To encourage alternative energy production, electric utilities are required to buy electricity from new qualified solid-waste-to-energy facilities (QSWEFs) in their service areas for 10 years (20 years if fueled by methane from a forest preserve district's landfill). QSWEFs use methane produced by landfills as their primary fuel. Such a facility can take a credit against the Electricity Excise Public Utility Tax until the full capital costs incurred to develop the facility are paid. At that time, the QSWEF must reimburse the Public Utility Fund and General Revenue Fund for the amount of credit taken (220 ILCS 5/8-403.1). The table below lists such repayments, which are also included in the table on page 89. No new QSWEFs are allowed to be recognized after June 30, 2006.

QSWEFs' Repayments of Credits

Fiscal	Receipts
year	(thousands)
2002*	\$2,217.7
2003	850.0
2004	700.0
2005	601.6
2006	495.0

^{*} FY 2002 deposits represent several years of repayments.

Beginning July 1, 2006 and through January 31, 2009, the Comptroller must transfer to the Municipal Economic Development Fund an amount equal to the difference between the amount collected for the current month and the amount that was collected for that same month in 2002.

A tax amnesty program in fiscal year 2004 allowed taxpayers to pay outstanding tax liabilities without penalty or interest. Amnesty collections totaled \$246,969.

Distribution:

- 1. 97% to the General Revenue Fund.
- 2. 3% to the Public Utility Fund. (Of that 3%, \$5,000,004 annually goes to the General Revenue Fund.)

Other taxes on electric utilities

Federal: None.

Local: Each municipality can impose a tax on the privilege of using electricity in its territory. Rates decline with increasing electricity use by each customer, from 0.61¢ per kwh on the first 2,000 kwh per month to 0.30¢ per kwh on monthly usage over 20 million kwh. On request by a municipality, the Commerce Commission can approve alternative maximum rates. This tax was authorized by the 1997 electric deregulation law, replacing the tax of 5% of electric companies' gross revenue. The new tax was allowed to be imposed on nonresidential customers that choose alternative electric suppliers (65 ILCS 5/8-11-2). By June 2005, 97 municipalities had elected to use alternative rates issued by the Illinois Commerce Commission. Additionally, Chicago now charges rates equivalent to 8% of gross receipts (65 ILCS 5/8-11-2(2a)).

Municipalities can also charge deliverers of electricity a fee for using public rights of way. Such a fee would be based on monthly usage by each customer, declining from 0.53ϕ per kwh on the first 2,000 kwh to 0.26ϕ per kwh on monthly amounts over 20 million kwh. (35 ILCS 645/5-5)

Other states' taxes

Taxes on gross receipts of electric companies vary widely. Their rates range from under 1% to as high as 8.2%.

2. Telecommunications (Messages) Excise Tax

This tax is imposed on persons who send or receive interstate and/or intrastate telecommunications—including telephone, telegraph, private line, channel, teletypewriter, computer exchange, mobile radio and telephone, and paging services. The tax applies to the transmission of messages or information between or among points by wire, cable, fiber optics, laser, microwave, radio, satellite, and other methods. Telecommunications providers collect the tax from customers. Administered by Department of Revenue. (35 ILCS 630/1 ff.)

Rate and base: 7% of gross charges by businesses for transmitting messages in interstate or intrastate commerce.

See "Note on Abatement of Public Utility Taxes" on page 91.

History: The original messages tax was enacted in 1945 at 3% of gross receipts. Rate changes are shown below.

Rate	Year	Rate
3 %	1967	5%
4	1985*	5
3.92	1998	7
	3 %	3 % 1967 4 1985*

^{*} In 1985 the tax was expanded to cover new telecommunications services and interstate messages; its rate stayed at 5%.

A tax amnesty program in fiscal year 2004 allowed taxpayers to pay outstanding tax liabilities without penalty or interest. Amnesty collections totaled \$11,154,187.

Distribution: Of the original 5% tax:

- (a) \$12 million per year to the Common School Fund;
- (b) remainder to the General Revenue Fund.

Of the additional 2 percentage points added in 1998:

- (a) 50% to the School Infrastructure Fund;
- (b) 50% to the Common School Fund.

Other taxes on telecommunications providers

Federal: A tax of 3% on amounts billed (26 U.S. Code sec. 4251) has been repealed.

Local: Through 2002, each municipality could impose an occupation tax of up to 5% of gross receipts of businesses transmitting messages. A municipality not imposing that tax could levy a 5% municipal telecommunications tax. Any municipality could also impose a local telecommunications infrastructure maintenance fee of up to 1% of gross charges by providers of telecommunications to addresses in its area (2% in Chicago).

On January 1, 2003, authority for the above taxes was replaced with authority for a Simplified Municipal Telecommunications Tax on gross retail charges for telecommunications. Each municipality that imposed any of the taxes described in the preceding paragraph automatically imposed the new tax, at a rate equal to the sum of (1) 70% of its rate for the first tax described in that paragraph, plus (2) its actual rates for the other two taxes—each rounded to the nearest 0.25%. Any municipality can change the rate of this tax in 0.25% increments, subject to a limit of 6% (7% in Chicago). (35 ILCS 636/5-1 ff.)

Other states' taxes

Taxes on gross receipts of telephone and telegraph companies vary widely among states, with rates ranging from under 1% to 8.2%.

3. Natural Gas Revenue Tax and Gas Use Tax

The Natural Gas Revenue Tax is imposed on companies distributing natural gas in Illinois, which can include the tax in bills to customers. Administered by Department of Revenue. (35 ILCS 615/1 ff.; see also 220 ILCS 5/9-222)

A Gas Use Tax was added in 2003. It is imposed, at the same rates as the Natural Gas Revenue Tax, on gas bought out of state for use in Illinois (35 ILCS 173/5-1 ff.). Exemptions from the Gas Use Tax include gas used:

- (a) by businesses in enterprise zones;
- (b) by governmental bodies or any corporation, society, association, foundation, or institution organized and operated exclusively for charitable, religious, or educational purposes;
- (c) in producing electricity;
- (d) in a petroleum refinery;
- (e) for use in liquefaction and fractionation processes to make valueadded natural gas byproducts for resale; and
- (f) in producing anhydrous ammonia and downstream nitrogen fertilizer products for resale.

Rate and base: The lesser of:

- (a) 2.4¢ per therm of gas sold to each customer or
- (b) 5% of gross revenue from each customer.

See "Note on Abatement of Public Utility Taxes" on page 91.

History: The gas revenue tax was enacted in 1945 at 3%. Rate changes since then are shown below.

Year	Rate	Year	Rate
1945	3 %	1967	5%
1965	4	1985	5% or 2.4¢ per therm
1966	3.92		

A tax amnesty program in fiscal year 2004 allowed taxpayers to pay outstanding tax liabilities without penalty or interest. Amnesty collections totaled \$44,680.

Disposition: To General Revenue Fund.

Other taxes on natural gas utilities

Federal: None.

Local: A municipality can impose an occupation tax based on the gross receipts of businesses that provide natural gas for consumption within its territory, at a rate up to 5% (8% in Chicago) (65 ILCS 5/8-11-2).

Other states' taxes

Taxes on gross receipts of natural gas distribution companies vary widely among states. Rates range from under 1% to as high as 8.2%.

4. Intrastate Gross Revenue Tax

This tax is imposed on public utility companies (except electric companies) that are regulated by the Illinois Commerce Commission, for the privilege of doing business in the state. (The law excludes municipally operated utilities and mutual telephone companies.) Proceeds of the tax pay the expenses of the Commission. Administered by Department of Revenue. (220 ILCS 5/2-202)

Rate and base: Up to 0.1% of a company's gross revenue from intrastate business for the calendar year.

History: The tax was first imposed in 1963 at a rate of 0.08%. Up to \$3 million per biennium could be used to pay the Commission's expenses. That maximum transfer was increased to \$3.5 million in 1967 and \$5.5 million in 1970. A 1977 law abolished the limit on transfers to the Commission. In 1987 the Commission was authorized to raise the rate to as much as 0.1%. The 1997 law deregulating Illinois electric suppliers exempted them from this tax but provided for 3% of Electric Excise Tax revenue to go to the Public Utility Fund for this purpose.

If the balance in the Public Utility Fund exceeds \$5 million in October of an odd-numbered year, the Commission issues a memorandum of credit to each company for its proportionate share of the fund balance, and its tax liability is reduced by that amount.

Disposition: To the Public Utility Fund.

Other taxes on public utility companies

Federal: None.

Local: See previous entries on other public utility taxes.

Other states' taxes

Forty-one states impose separate taxes on public utility companies to fund state regulatory bodies' administrative expenses. Rates vary, but all are below 1% of gross intrastate revenue.

State revenue collected from utility taxes:

Total, all utility taxes

Fiscal year	Receipts (millions)	Change	Fiscal year	Receipts (millions)	Change
1997	\$ 888.7	4.7%	2002	\$1,355.0	-2.1%
1998	987.1	11.1	2003	1,231.8	-9.1
1999	1,213.1	22.9	2004	1,330.3	8.0
2000	1,316.4	8.5	2005	1,295.7	-2.6
2001	1,384.3	5.2	2006	1,319.0	1.8

Public Utilities (Electricity) Revenue Tax

Fiscal year	Receipts (millions)	Change	Fiscal year	Receipts (millions)	Change
1997	\$312.1	-2.6%	2002	\$402.4	1.3%
1998	332.8	6.6	2003	399.5	-0.7
1999	370.6	11.4	2004	418.7	4.8
2000	416.1	12.3	2005	418.8	0.1
2001	397.3	-4.5	2006	461.2	10.1

Telecommunications (Messages) Tax

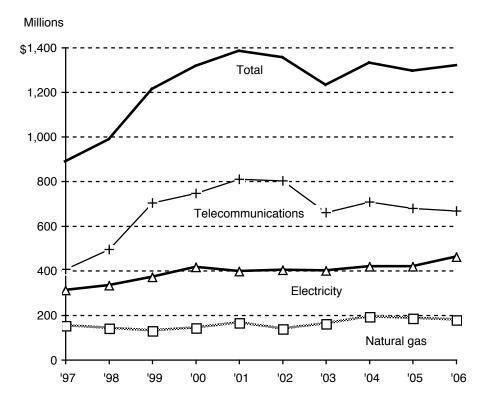
Fiscal year	Receipts (millions)	Change	Fiscal year	Receipts (millions)	Change
1997	\$407.3	6.6%	2002	\$802.9	-0.9%
1998	495.5	21.7	2003	661.7	-17.6
1999	704.0	42.1	2004	708.8	7.1
2000	747.9	6.2	2005	680.4	-4.0
2001	810.4	8.4	2006	668.6	-1.7

Natural Gas Revenue Tax

Fiscal year	Receipts (millions)	Change	Fiscal year	Receipts (millions)	Change
1997	\$153.1	17.2%	2002	\$139.8	-16.0%
1998	142.6	-6.9	2003	162.7	16.4
1999	130.9	-8.2	2004	194.5	19.5
2000	144.2	10.2	2005	187.0	-3.9
2001	166.5	15.5	2006	180.0	-3.7

Intrastate Gross Revenue Tax

Fiscal year	Receipts (millions)	Change	Fiscal year	Receipts (millions)	Change
1997	\$16.2	4.5%	2002	\$9.9	-2.0%
1998	16.2	0.0	2003	7.9	-20.2
1999	7.6	-53.1	2004	8.3	5.1
2000	8.2	7.9	2005	9.5	14.5
2001	10.1	23.2	2006	9.2	-3.2



Note on Abatement of Public Utility Taxes

State and/or municipal public utility taxes on a business can be abated if the Department of Commerce and Economic Opportunity certifies that:

- (1) the business has (a) made investments that created at least 200 full-time-equivalent jobs in Illinois; (b) invested at least \$175 million to create at least 150 jobs in Illinois; or (c) kept at least 1,000 full-time jobs in Illinois; and
- (2) the business is either (a) in an Illinois Enterprise Zone, or (b) in a federally designated Foreign Trade Zone or Subzone and designated by the Department as a High Impact Business.

The extent and length of abatement are decided by the state and local government. Abatement may last up to 30 years or the certified term of the enterprise zone, whichever is less. If the state and/or local government decide to abate the public utility tax for a particular firm, each public utility serving that firm is excused from collecting public utility tax on service provided to it, and from paying the tax to the government imposing the tax. Also, a municipality that taxes a public utility may exempt a unit of local government or school district in the utility's territory from paying the tax. (20 ILCS 655/5.3; 65 ILCS 5/8-11-2, paragraphs (e) and (f); 220 ILCS 5/9-222.1; and 35 ILCS 640/2-3(d), last paragraph)

Pull Tab and Jar Games Tax and Fees

The state gets two kinds of revenue from pull tabs and jar games: license fees, and the pull tab and jar games receipts tax. Pull tabs and jar games use single-folded or banded tickets, or a card whose face is initially covered from view to conceal a number, symbol, or set of symbols. Each player chooses one of the tickets or positions on a card, then learns whether it is a winner. Pull tabs are played by pulling a tab from a board to reveal a number corresponding to the number for a given prize. The cost of a single ticket may not exceed \$2, and no prize for a single game may exceed \$500. No more than 6,000 tickets may be sold for a single game. Organizations with charitable-games licenses may conduct pull tab and jar games; such games may also be conducted at bingo locations. Administered by the Gaming Board in the Department of Revenue. (230 ILCS 20/1 ff.)

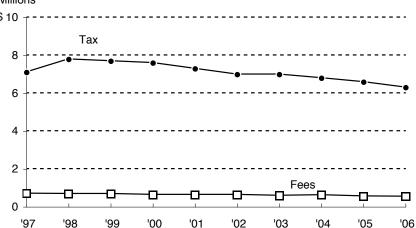
Rate and base:

- 1. Licenses offered and fees:
 - (a) A \$500 annual license for a nonprofit charitable, educational, religious, fraternal, veterans', labor, youth athletic, or senior citizens' organization to hold games at a single location.
 - (b) A \$50 special permit for such an organization to hold games on up to 2 occasions per year for up to 5 days each.
 - (c) A \$5,000 annual license for suppliers and manufacturers of pull tab and jar games materials and equipment.
- 2. Pull tab and jar games receipts tax: 5% of gross receipts.

History: The tax took effect July 1, 1988. A tax amnesty program in fiscal year 2004 allowed taxpayers to pay outstanding tax liabilities without penalty or interest. Amnesty collections totaled \$1,955.

State revenue collected

	Licens	e fees	Tax		
Fiscal year	Receipts (thousands)	Change	Receipts (millions)	Change	
1997	\$709.8	-1.7%	\$7.1	-6.6%	
1998	692.4	-2.5	7.8	9.8	
1999	694.6	0.3	7.7	-5.1	
2000	646.0	-6.9	7.6	-1.3	
2001	632.3	-2.1	7.3	-3.9	
2002	638.0	0.9	7.0	-4.1	
2003	599.5	-6.0	7.0	0.0	
2004	628.4	4.8	6.8	-2.9	
2005	564.9	-10.1	6.6	-2.9	
2006	544.7	-3.6	6.3	-4.5	
Millions					
\$ 10					



Distribution:

- 1. 50% to the Common School Fund.
- 2. 50% to the Illinois Gaming Law Enforcement Fund.

Other taxes on similar wagering

Federal: A federal tax of 0.25% is imposed on the amount of any wager permitted by state law. But drawings, punchboards, and similar devices are exempt if operated by an organization that is exempt from taxation under section 501 of the Internal Revenue Code (26 U.S. Code secs. 4401, 4421, and 501). A federal license fee of \$50 is also imposed on persons accepting wagers authorized by state law.

Local: No tax is authorized by statute. Even home-rule units probably cannot collect license fees due to the restriction on licensing for revenue in the Illinois Constitution, art. 7, subsec. 6(e). A tax on the gross receipts of game operators probably would also be invalid under that provision as an occupation tax.

Counties and municipalities are authorized to license and regulate raffles held by nonprofit charitable, educational, religious, fraternal, veterans', labor, and some kinds of business organizations (230 ILCS 15/1 ff.).

Other states' taxes

At least five states separately tax proceeds of pull tabs and jar games. Taxes on gross receipts from such games are 10% in Oklahoma, 4.5% in North Dakota, and 1.7% in Minnesota. Mississippi imposes a tax of 2.5% on net proceeds. Missouri imposes a tax of 2% of the pull tabs' retail sales value. Some states authorize local governments to tax pull tabs and jar games.

Racing Taxes

The pari-mutuel tax is imposed on daily racing receipts of racetrack operators. Smaller amounts of revenue come from the state's racetrack admission tax (15ϕ per person) and license fees for racing organizations and racetrack personnel. Administered by Department of Revenue. (230 ILCS 5/25 ff. and 5/32.1)

Rate and base:

1.5% of daily pari-mutuel handle (total amount bet).

The tax on the licensees of any track holding live racing dates during a tax year is reduced by credits equaling the greater of:

- (a) half the property tax paid on the racetrack in the preceding year, or
- (b) the amount by which the property tax paid on the racetrack in the preceding year exceeds 60% of the average property taxes paid in the preceding year by all racetracks awarded live horse racing meets in the tax year.

The tax is not levied on winning wagers made in Illinois on races held outside Illinois.

For licensees of Fairmont Park, 0.25% of the daily pari-mutuel handle, until all money required under the Riverboat Gambling Act (230 ILCS 10/13(c-5) has been paid into the Horse Racing Equity Fund; 1.5% of the daily pari-mutuel handle thereafter.

History: The Horse Racing Act of 1927 had different privilege tax schedules for thoroughbred and harness racing wagers. The Horse Racing Act of 1975 established a single privilege tax schedule for wagers on both types of racing. The 1975 Act based the tax on the daily wagering handle, rather than on the cumulative handle at a race meeting as under the 1927 Act. In 1979 the graduated tax rate on daily wagers was reduced by percentages ranging from 53.3% for amounts wagered up to \$200,000 per day, to 20.5% for amounts over \$3 million per day. The Downstate tax rates were enacted in 1985.

A 1986 law phased out the graduated racing privilege tax rates. Since 1988 the privilege tax rate has been a flat 2% at Cook County tracks (Arlington, Hawthorne, Sportsman's, and Maywood). At Downstate tracks

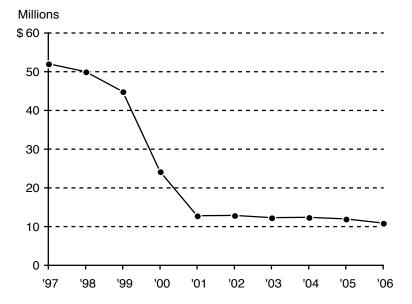
(Balmoral, Fairmont, and Quad City Downs) the tax rate is 1% of the first \$400,000 wagered each day and 2% on the excess over \$400,000. The Quad City Downs in Rock Island closed in 1994. Arlington was closed for the 1998 racing season.

Off-track betting was organized beginning July 1, 1987. Each of the state's 6 racetrack organizations is authorized to operate 4 OTB locations (except Fairmont Park near East St. Louis, which has 5). The 16 locations for the four Cook County tracks cannot be more than 90 miles from their respective sponsoring tracks. The nine locations of the two Downstate tracks cannot be more than 135 miles from their sponsoring tracks. Neither kind of location can be within 5 miles of an existing track without written permission from the track owner.

The graduated privilege tax was abolished in 1999 and replaced by a flatrate pari-mutuel tax.

State revenue collected

	Pari-mutuel tax		Admission tax and fees	
Fiscal	Receipts		Receipts	
year	(millions)	Change	(millions)	Change
1997	\$52.1	4.4%	\$0.7	0.0%
1998	50.0	-4.0	0.7	0.0
1999	44.9	-10.2	0.6	-14.3
2000	24.2	-46.1	0.1	-83.3
2001	12.8	-47.1	0.1	0.0
2002	12.9	0.8	0.1	0.0
2003	12.3	-4.7	0.1	0.0
2004	12.4	0.8	0.1	0.0
2005	12.0	-3.2	0.1	0.0
2006	10.9	-9.2	0.1	0.0



Distribution:

- 1. 8.5% of pari-mutuel tax collected for quarter-horse racing to the Illinois Quarter Horse Breeders Fund. (230 ILCS 5/30.5(b))
- All other pari-mutuel tax to the Horse Racing Fund. Part of the money going to the Fund is transferred to the General Revenue Fund—but most is then used to support activities related to racing. Any remainder is available for general state spending.

Other taxes on race wagering

Federal: The federal tax of 0.25% of the amount of any wager allowed by state law does not apply to wagers made with a pari-mutuel wagering enterprise licensed under state law (26 U.S. Code subsec. 4402(1)).

Local: A municipality or township hosting a race licensed by the Illinois Racing Board may charge an admission tax up to 10ϕ per person. A township may do so only if the racetrack is in an unincorporated area. Imposition by a home-rule unit of such a tax before it was authorized by statute was held invalid. A municipality and a county with an OTB facility may each impose an admission fee up to \$1 per admission; thus admission fees may total \$2 (230 ILCS 5/27(f)).

An OTB licensee must pay 1% of the pari-mutuel handle at each OTB location to the municipality and 1% to the county. If the OTB location is in an unincorporated area, the county gets 2% (230 ILCS 5/26(h)(10.1)).

Other states' taxes

In states allowing wagers on horse racing, each track is allowed to retain a percentage of the money wagered each day to pay state taxes, compensate track management, and provide the purses for winning horses. This percentage, commonly called the "take," is regulated by state law. Most other money wagered is distributed among winning bettors.

The "take" may vary by type of race (thoroughbred or harness) or type of wager. A regular wager involves a bet on a single horse for a single race. Multiple wagers involve bets on more than one horse in a single race: quinella (first and second horses regardless or order); perfecta (first and second horses in that order); trifecta (first, second, and third horses in that order); or a combination of races (daily double).

At least 20 other states tax bets on horse races:

Florida New York
Idaho North Dakota
Kentucky Ohio

Maryland Oklahoma
Massachusetts Pennsylvania

Minnesota Rhode Island
Montana Virginia
Nebraska Washington
New Hampshire West Virginia
New Mexico Wisconsin

Many states also impose taxes on intertrack, simulcast, televised, and rebroadcast wagering at off-track facilities. Some states' rates vary during the year.

In addition, Kentucky collects a license tax on race operators based on the average daily mutuel handle—up to \$2,500 for a daily average of at least \$900,000. Ohio imposes a racing permit tax of 3% of total daily wagers, plus 0.1% if total wagers are below \$5 million and 0.15% if they are at least \$5 million. At least 9 states tax admissions to racetracks, in amounts ranging from 10ϕ in Minnesota to 50ϕ in Wisconsin. Nebraska imposes an admissions tax of 0.4% of gross wagers the preceding year. States collecting admissions taxes as percentages of admission charges include New York (4%), Oklahoma (10%), Pennsylvania (15%), and

Rhode Island (20%). Florida's rate is the greater of 10¢ or 15% of the admissions charge.

Several states also collect similar taxes on dog racing and jai alai games. Florida and Rhode Island impose a tax on the handle for jai alai. At least seven states impose racing taxes on dog racing: Arkansas, Florida, Idaho, Massachusetts, New Hampshire, Rhode Island, and West Virginia.

Real Estate Transfer Tax

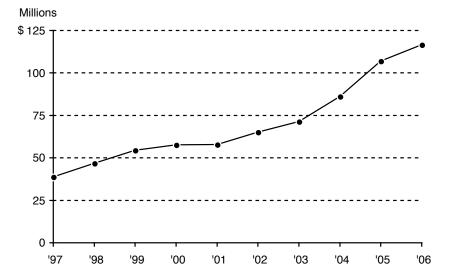
This tax is imposed on sellers of real estate when they transfer title. Administered by Department of Revenue. (35 ILCS 200/31-1 ff.)

Rate and base: 50ϕ per \$500, or fraction thereof, in market value of property transferred. If the property transferred is subject to a mortgage, only the excess of value of the property over the amount owed (the owner's equity) is taxed.

History: The tax was enacted in 1967 at the current rate. The rate was reduced to 25¢ per \$500 in 1979, then restored to 50¢ per \$500 in 1989. Effective June 1, 2004, a transfer of a controlling interest in a "real estate entity" that owns property in Illinois also became subject to this tax. The Department of Revenue must now allow recorders or registrars to buy revenue stamps electronically.

State revenue collected

Fiscal year	Receipts (millions)	Change	Fiscal year	Receipts (millions)	Change
1997	\$38.9	3.7%	2002	\$ 65.2	12.8%
1998	46.9	20.6	2003	71.4	9.5
1999	54.5	16.2	2004	86.2	20.7
2000	57.7	5.9	2005	107.0	24.1
2001	57.8	0.2	2006	116.6	9.0



Distribution:

- 1. 50% to the Illinois Affordable Housing Trust Fund.
- 2. 35% to the Open Space Lands Acquisition Development Fund.
- 3. 15% to the Natural Areas Acquisition Fund.

Other taxes on transfers of real estate

Federal: None. A federal tax of 50¢ per \$500 of the value of property transferred was repealed in 1967.

Local: Counties can impose a tax of 25¢ per \$500 of value (55 ILCS 5/5-1031). Some home-rule municipalities also impose real estate transfer taxes. The governing body of a home-rule municipality or county must hold a public hearing and referendum to impose or increase a local real estate transfer tax.

Other states' taxes

Twenty-eight states impose real estate transfer taxes, at rates ranging from 1ϕ per \$100 of sale price in Colorado to 4% of the sale price in Pennsylvania. Arizona charges \$2 per deed. In California and Louisiana, only local taxes apply. The following table lists tax rates stated as percentages of price.

State	Rate	State	Rate
Pennsylvania Delaware New Hampshire Washington Connecticut	4.00 %*	Wisconsin	0.30 %
	2.00-3.00	Kansas	0.26
	1.50	Nebraska	0.225
	1.33*	Nevada	0.225*
	1.25	North Carolina	0.20
Vermont	1.25*	Iowa	0.16
New Jersey	1.21†	Oklahoma	0.15
Michigan	0.75	Alabama	0.10
Florida	0.70	Georgia	0.10
Minnesota	0.56	Hawaii	0.10
Tennessee	0.485	Illinois	0.10
Massachusetts	0.456	Kentucky	0.10
Maine	0.44	South Dakota	0.10
West Virginia	0.44	Maryland	0.05
New York	0.40‡	Colorado	0.01
Ohio Rhode Island South Carolina Virginia Arkansas	0.40* 0.40 0.37 0.35 0.33		

^{*} Maximum rate.

[†] If under \$1 million.

[‡] Plus an added 1% if over \$1 million.

Riverboat Gambling Taxes and Fees

Illinois gets three kinds of revenue from licensed riverboat gambling: wagering taxes, license fees, and an admission tax (although part of the proceeds of that tax are distributed to the locality where a gambling boat docks). State law authorizes a total of 10 riverboat licenses. Administered by Illinois Gaming Board in the Department of Revenue. (230 ILCS 10/1 ff.)

Rates and base:

1. Wagering tax:

receipts	Rate
Up to \$25 million	15.0%
50 million	22.5
75 million	27.5
100 million	32.5
150 million	37.5
200 million	45
Over 200 million	50

2. License fees:

- (a) \$25,000 nonrefundable application fee.
- (b) 5,000 annual operator's fee.
- (c) 50,000 fee for background investigation costs.
- (d) 5,000 annual gambling device supplier's fee.

3. Admission fee:

- (a) \$2 per person if admissions in preceding calendar year were up to 1 million.
- (b) \$3 per person if admissions in preceding calendar year were over 1 million.

History: The tax was enacted in 1990 at a flat rate of 20% of adjusted gross receipts. In 1997 that was changed to a graduated system with 5 rates. On July 1, 2003 the number of rates was expanded to 7.

A 2005 act required any riverboat with over 1 million admissions in calendar year 2004 to pay an additional amount determined by how much its statutory "base amount" exceeds the tax liability. The obligation to

pay this additional amount will continue until (a) July 1, 2007, (b) one of the riverboats becomes dormant, or (c) additional licenses are authorized. Base amounts are:

	Base amount
Location	(millions)
Alton	\$ 31.0
Aurora	86.0
East Peoria	43.0
East St. Louis	48.5
Elgin	198.0
Empress in Joliet	86.0
Harrah's in Joliet	114.0
Metropolis	45.0

Riverboats were first allowed to conduct gambling while docked in 1999.

Illinois has 9 riverboats still operating. They are listed below by opening year and month.

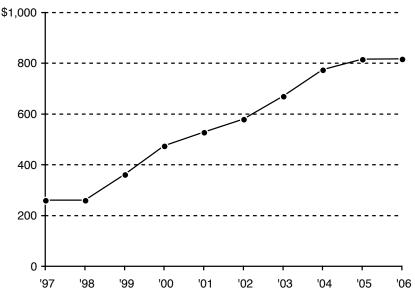
Location	Year and month opene		
Alton	1991	September	
Peoria	1991	November	
Rock Island	1992	March	
Joliet (Empress)	1992	June	
Metropolis	1993	February	
Joliet (Harrah's)	1993	May	
Aurora	1993	June	
East St. Louis	1993	June	
Elgin	1994	October	

A boat opened at Galena in June 1992 but closed in July 1997.

State revenue col	iectea
-------------------	--------

Fiscal year	Receipts (millions)	Change	Fiscal year	Receipts (millions)	Change
1997	\$261.1	-11.5%	2002	\$580.2	9.7%
1998	261.0	0.0	2003	670.5	15.6
1999	362.1	38.7	2004	774.9	15.6
2000	475.5	31.3	2005	816.4	5.4
2001	529.1	11.3	2006	817.2	0.1





Distribution:

- 1. Amount above what would have been collected under the previous graduated rates to the Common School Fund.
- 2. All regular wagering taxes and fees to the State Gaming Fund for distribution as follows:
 - (a) 5% of each boat's monthly receipts to the local government where the boat docks.
 - (b) The amount appropriated to the Departments of Revenue and State Police for administering and enforcing the Riverboat Gambling Act, and to the Department of Human Services to administer programs to treat problem gambling.
 - (c) From May 26, 2006 through May 26, 2008, of receipts from riverboats with adjusted gross receipts for calendar year 2004 of \$200 million or more, 3% to the Horse Racing Equity Fund.
 - (d) Before May 26, 2006 and after May 26, 2008, of receipts from (i)

a riverboat that was licensed but not operating on January 1, 1998 and moves to a new location or (ii) a riverboat newly licensed after June 25, 1999 (whichever occurred first):

- 15% to the Horse Racing Equity Fund, and an equal amount to the Education Assistance Fund.
- 2% of adjusted gross revenue (AGR) to home-rule county of over 3 million to improve criminal justice programs; equal amount to Education Assistance Fund.
- 2% of AGR to the State Universities Athletic Capital Improvement Fund.
- (e) Remainder of all regular taxes to Education Assistance Fund.
- 3. Fines and penalties to Education Assistance Fund.
- 4 Admission tax:
 - (a) \$1 to the municipality where the riverboat docks (or to the county if it docks in an unincorporated area).
 - (b) Remainder to the state.

Other taxes on riverboat gambling

Federal: A federal tax of 0.25% applies to any wager allowed by state law. But the tax does not apply to a game in which all participants are present during the wagering, determination of winners, and distribution of prizes (26 U.S. Code secs. 4401 and 4421).

Local: None are authorized.

Other states' taxes

Indiana, Iowa, Louisiana, Mississippi, and Missouri are the only other states with riverboat gambling taxes. Iowa's gross-receipts tax is 5% of the first \$1 million wagered; 10% of the next \$2 million; and 20% of any excess over \$3 million. Iowa also requires riverboats to collect an admission fee of 50¢ per person. An Iowa city or county hosting a riverboat can impose an additional 50¢ admission fee by referendum. Mississippi imposes fees of 4% to 8% on gross receipts, and additional annual fees based on the number of games conducted, plus a gambling tax of 3% of payments or credits to patrons. Local governments in Mississippi can also tax monthly gross receipts from riverboat gambling, at rates ranging from 0.4% of the first \$50,000 to 0.8% of any excess over \$134,000.

Louisiana imposes a tax of 17% of net proceeds. Indiana imposes a tax of 20% of adjusted gross receipts of riverboats that have gambling at the dock, and 22.5% of those that do not. Indiana also imposes an admissions tax of \$3 (\$4 in some localities). Missouri imposes taxes of 20% of adjusted gross receipts and \$3 per admission.

Sales and Use Taxes

The "sales" tax actually consists of two matching pairs of taxes:

- The retailers' occupation tax, and the use tax.
- The service occupation tax, and the service use tax.

The retailers' occupation tax is imposed on gross receipts of retailers from sales of tangible personal property in Illinois.

The use tax is imposed on persons who use tangible personal property in Illinois. If that property is bought from an Illinois retailer, the retailer collects the use tax and uses it to pay the retailers' occupation tax. A person who buys property out of state, paying a lower rate of sales tax than would be due here, and then uses it in Illinois is liable for the difference as use tax.

The service occupation tax and service use tax are similar to the retailers' occupation tax and use tax, but apply to tangible property received incident to buying a service. There is no tax on the charge for the service. For example, if a car is repaired, these taxes apply only to the prices of any replacement parts used, not labor.

If out-of-state sellers have offices or other facilities in Illinois, the Illinois Department of Revenue can require them to collect these taxes on their sales in Illinois. Administered by Department of Revenue. (35 ILCS 105/l ff. (use tax); 120/l ff. (retailers' occupation tax); 110/l ff. (service use tax); and 115/l ff. (service occupation tax))

Rate and base: 6.25% of the purchase price (except on food and drugs, gasohol, blended ethanol, biodiesel, and biodiesel blends, as described below). The state keeps 5% of the purchase price and pays the remaining 1.25% to local governments as described below.

Retailers' occupation tax exemptions

A rate of only 1% applies to food to be consumed off the premises (except alcoholic beverages, soft drinks, and food prepared for immediate consumption); modifications to automobiles used by disabled persons; and medicines and medical appliances. That 1% goes to local governments. Municipalities and counties can exempt food from this tax if it is sold below retail cost, for off-premises consumption, by a nonprofit

organization that requires buyers to do community service as a condition of buying.

For gasohol, the retailers' occupation tax applies to only 80% of the sales price; no sales tax applies to fuel that is mostly ethanol. The tax applies to 80% of the sales price on biodiesel blends with 1% to 10% biodiesel content; no tax applies to blends with over 10% biodiesel content. These rates are to last through December 31, 2013. If the tax rate is reduced to only the 1.25% for local governments (as it was from July 1 to December 31, 2003), 100% of the sale price of gasohol and blends with 10% to 99% biodiesel will be taxed.

The state sales tax (5%) on regular motor fuels and gasohol was suspended from July through December 2000.

The following *classes of items* are completely exempt from retailers' occupation tax:

- 1. Mandatory service charges to the extent they cover tips for persons directly involved in preparing, serving, hosting, or cleaning after a function for which the charges are imposed.
- 2. Farm chemicals.
- 3. New and used farm machinery (including farm wagons, trailers, and similar vehicles with gross weight up to 36,000 pounds, and apparatus for transporting or spreading chemicals) for production agriculture, or for state or federal agricultural programs; facilities to propagate, grow, or overwinter plants; and precision farm equipment such as soil sensors, computers, global positioning systems for soil testing and mapping, and equipment to collect data to formulate animal diets and farm chemicals.
- 4. Motor vehicles, recreational vehicles, and vans designed to carry 7 to 16 people, if they are to be rented out by a leasing company (see "Automobile Renting Occupation & Use Tax" on page 6).
- 5. Motor vehicles sold in Illinois to nonresidents and not titled in Illinois, for which drive-away permits are issued—if the state in which they will be titled has such an exemption for motor vehicles sold in it to Illinois residents. If it has no such exemption, a tax is imposed at a rate equal to that other state's tax on tangible personal property, but limited to the Illinois tax that otherwise would have been imposed.
- 6. Newsprint and ink.
- 7. All machinery, equipment, structures, and associated apparatus of a coal gasification operation.

- 8. Legal tender, currency, medallions, or gold or silver coins issued by Illinois, the U.S., or any foreign country; or bullion.
- 9. Photoprocessing machinery and equipment, including repair and replacement parts.
- Photoprocessing products sold for use in commercial motion pictures.
- 11. Semen used for artificial insemination of livestock for direct agricultural production.
- 12. Some kinds of thoroughbred and standardbred horses used for breeding and racing.
- 13. Equipment used for diagnosis, analysis, or treatment of hospital patients, and computers and communications equipment used for any hospital purpose, if bought by a lessor and leased for at least 1 year to a hospital having an active tax exemption number.
- 14. Game or game birds bought at a game breeding and hunting preserve.
- 15. Motor vehicles donated to a recognized educational organization (such transactions formerly were treated as taxable).
- 16. Motor vehicles weighing over 8,000 pounds and subject to the commercial distribution fee (see "Driver's License & Vehicle Fees" on page 28). This exemption formerly applied to repair and replacement parts if the vehicle qualifies for the rolling stock exemption described below. The exemption was repealed for transactions on or after July 1, 2005. But motor vehicles and trailers that previously qualified for the exemption will remain exempt if the taxpayer continues to pay the Commercial Distribution Fee in later registration years.
- 17. Graphic-arts machinery, equipment, and replacement parts, and chemicals that act directly on graphic-arts products.
- 18. Building materials when used for real estate in a redevelopment project within an intermodal terminal facility area (35 ILCS 120/2-6; see also 65 ILCS 11-74.4-3.1). An intermodal terminal facility area may be designated by a municipality for purposes of developing new intermodal terminal facilities and/or rehabilitating obsolete intermodal terminal facilities.
- 19. Building materials when used for real estate in a River Edge Redevelopment Zone as certified by the Department of Commerce and Economic Opportunity (35 ILCS 120/2-54).
- 20. Food for off-premises human consumption, and prescription and nonprescription medicines, medical appliances, and insulin, urine testing materials, syringes, and needles used by diabetics, if used

by a person living on Medicaid in a licensed nursing home (through June 30, 2011).

Sales in the following kinds of situations are also exempt:

- 1. Sales to government bodies; charitable, religious, and educational organizations; and nonprofit corporations organized to provide recreation to persons 55 or older.
- 2. Isolated or occasional sales by persons other than retailers.
- 3. Occasional dinners of charitable, religious, or educational organizations.
- 4. Sales of property to interstate carriers for hire for use as rolling stock (trucks or trailers) in interstate commerce, or to lessors under leases of at least 1 year executed or in effect at the time of purchase to interstate carriers for hire for use as rolling stock in interstate commerce. To qualify, over half of the vehicle's total trips must be to transport people or property in movement that is part of an interstate trip, and the vehicle (unless a trailer) must have a gross weight rating over 16,000 lbs.
- 5. Sales of fuel consumed or used in ships, barges, or vessels used primarily to transport persons or property on a river bordering Illinois, if the fuel is delivered while the ship, barge, or vessel is on that river.
- 6. Sales of jet fuel used in operating high-impact service facilities in enterprise zones where mail, freight, cargo, or other parcels are sorted, handled, and redistributed (to be effective for a period of at least 10 years to be determined by the Department of Commerce and Economic Opportunity).
- 7. Sales of aviation fuel for flights beginning or ending outside the U.S.
- 8. Sales of petroleum products if federal law prohibits the seller from charging tax.
- 9. Sales of personal property to a nonprofit Illinois county fair association for fair use.
- 10. Sales of personal property by a teacher-sponsored student organization affiliated with a school.
- 11. Sales of machinery and equipment used for general maintenance and repair, or in-house manufacture, of exempt machinery and equipment.
- 12. Sales of machinery to operate other equipment in a computer-assisted design (CAD) or computer-assisted manufacturing (CAM) system.
- 13. Sales of repair and replacement parts, fuels, equipment, and supplies used in manufacturing processes bought by a business certified by

- the Department of Commerce and Economic Opportunity and located in an enterprise zone.
- 14. Sales of personal property by nonprofit organizations organized to benefit people over 65.
- 15. Sales to nonprofit arts or cultural organizations, including music and dramatic arts organizations, symphony orchestras and theatrical groups, local arts councils, visual arts organizations, and media arts organizations.
- 16. Sales of flowers by wire outside Illinois for delivery by Illinois florists
- 17. Sales of tangible personal property to a railroad if transported out of Illinois for use elsewhere.
- 18. Purchases of personal property by a lessor if leased to a governmental body (with an active tax exemption number) for at least 1 year.
- 19. Sales of personal property used to make repairs to public infrastructure within 6 months after a state or federal disaster in Illinois or a bordering state, through 2004.
- 20. Personal property sold at school fundraising events sponsored by volunteer entities that are recognized by a school district.
- 21. Sales of property to be used for repair or rebuilding of aircraft at a maintenance facility operated by an interstate carrier, in a county of 150,000 to 200,000 that contained 3 enterprise zones at the end of 1990, if other criteria are met.

Use tax exemptions

The use tax does not apply to use of personal property that would be exempt from the retailers' occupation tax, or to the following kinds of property:

- 1. Property brought into the state for temporary use by a nonresident.
- 2. Property already taxed in another state, to the extent of the tax paid there.
- 3. Through June 30, 2011, temporary storage in Illinois of property acquired and later used outside the state, or that is altered and, as altered, used outside the state.
- 4. Building materials temporarily stored in Illinois if acquired by a registered combination retailer and construction contractor, either inside or outside Illinois, and used outside Illinois by incorporating it into realty outside Illinois.
- 5. Property acquired outside the state by a nonresident and used for at least 3 months before being brought into Illinois for use here.
- 6. Used property moved to Illinois by a business formerly not operating

- in Illinois, if the property has been bought and used in the business outside Illinois for at least 3 months.
- 7. Motor fuel acquired outside Illinois and brought into the state in fuel supply tanks of locomotives engaged in freight hauling and passenger service in interstate commerce.
- 8. Motor vehicles weighing over 8,000 pounds and subject to the commercial distribution fee (see "Driver's License & Vehicle Fees" on page 28). This exemption also applies to repair and replacement parts, if the vehicle qualifies for the rolling stock exemption. This exemption ended for transactions after June 2005. But motor vehicles and trailers that previously qualified for the exemption remain exempt as long as the taxpayer continues paying the Commercial Distribution Fee in later registration years.

Service tax exemptions

Service transactions involving provision of the following kinds of property are exempt from the service use and service occupation taxes:

- 1. Personal property taxable under the retailers' occupation or use tax, and tangible personal property offered for resale.
- 2. Personal property that is essential for providing service for or by any governmental body or charitable, religious, or educational organization, or nonprofit corporation organized for the recreation of persons 55 or older.
- 3. Personal property that is essential for providing service by interstate carriers for hire for use as rolling stock in interstate commerce, or by lessors under leases of at least 1 year, executed or in effect at the time of purchase, to interstate carriers for hire as rolling stock moving in interstate commerce if 51% of the carrier's total trips are used for transporting people or property and cross the Illinois state border.
- 4. Property that is incorporated into other tangible personal property and sold in the regular course of business, or that is transported in interstate commerce to destinations outside Illinois (through June 30, 2011).
- 5. Sales for the primary purpose of conveying news, with or without other information.
- 6. Property acquired outside the state and moved into Illinois for use as rolling stock in interstate commerce, if at least 51% of the carrier's total trips are used for transporting people or property and cross an Illinois state border.
- 7. Property that cannot be taxed under federal law.

- 8. Interim use of tangible personal property.
- 9. Property temporarily used in the state by nonresidents.
- 10. Property taxed in another state, but only to the extent of the tax paid there.
- 11. Property temporarily stored in the state for later use outside the state, or rented and used outside the state.
- 12. Property acquired outside the state at least 3 months before being used in Illinois.
- 13. Machinery and equipment primarily used for manufacture or assembly of tangible personal property for sale or lease.
- 14. Mandatory service charges to the extent they cover tips for persons directly involved in preparing, serving, hosting, or cleaning after a function for which the charges are imposed.
- 15. New or used farm machinery for production agriculture, or for state or federal programs.
- 16. All machinery, equipment, structures, and associated apparatus of a coal gasification operation.
- 17. Motor vehicles designed to carry up to 10 people, if they are to be rented out by a leasing company.
- 18. Property used for repairing railroad equipment that is transported outside Illinois for use elsewhere.
- 19. Sale or transfer of property made on special order for an interstate carrier for hire that is received in Illinois, but is transported to and used outside Illinois.
- 20. Personal property bought by a nonprofit Illinois county fair association for fair use.
- 21. Personal property sold by a teacher-sponsored student organization affiliated with an elementary or secondary school.
- 22. Legal tender, currency, medallions, or gold or silver coins issued by Illinois, the U.S., or any foreign country, and bullion.
- 23. Photoprocessing machinery and equipment, including repair and replacement parts.
- 24. Machinery and equipment used for general maintenance and repair, or in-house manufacture, of exempt machinery and equipment.
- 25. Machinery used to operate other equipment in a computer-assisted design (CAD) or computer-assisted manufacturing (CAM) system.
- 26. Proceeds from sales of personal property by nonprofit organizations organized to benefit people over 65.
- 27. Sales to nonprofit music or dramatic-arts organizations that present live performances on a regular basis.
- 28. Aviation fuels bought for flights outside the U.S.

- 29. Photoprocessing products used in commercial motion pictures.
- 30. Motor vehicles weighing more than 8,000 pounds and subject to the commercial distribution fee (see "Driver's License & Vehicle Fees" on page 28). This exemption also applies to repair and replacement parts, if the vehicle qualifies for the rolling stock exemption. But as stated under "Use tax exemptions" above, this exemption does not apply to new transactions after June 2005.
- 31. Graphic Arts machinery, equipment, and replacement parts.

A manufacturer's purchase credit may be earned for buying manufacturing machinery and equipment and construction materials that are incorporated into a manufacturing facility, and for graphic arts machinery and equipment. The credit may be used to offset sales tax liability for buying production-related personal property and construction materials that do not otherwise qualify for the exemptions of machinery, equipment, or materials. The credit is 50% of the price of manufacturing machinery or equipment to which that exemption did not apply.

History:

instory.	Year	Rate
A retailers' occupation tax was enacted	1933	2 %
in 1933 at a rate of 2%.	1935	3
	1941	2
A use tax was added in 1955, and both	1955	2.5
rates were set at 2.5%.	1959	3
The service use tax and service	1961	3.5
occupation taxes were added in 1961.	1967	4.25
	1969	4
	1984	5
	1990	6.25*

^{*} The 6.25% is a combined state-local rate. The state keeps 80% (the first 5¢ per \$1), and pays the other 20% (1.25¢ per \$1) to local governments. See "Distribution" on page 115.

Rates of sales and use taxes on food and drugs were reduced from 4% to 3% on January 1, 1980, and from 3% to 2% on January 1, 1981. All food not for consumption on the premises, and all drugs, were completely exempted from state sales and use taxation on January 1, 1984. When

the combined state-local rate of 6.25% took effect in 1990, a 1% state tax was imposed on food and drugs; its proceeds are transferred to local governments.

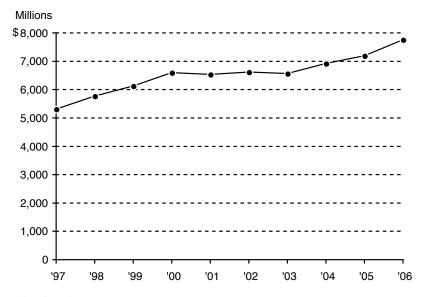
A 2003 act created the Aircraft Use Tax on the sale of airplanes (35 ILCS 157/10-1 ff.). The Aircraft Use Tax is 6.25% of the purchase price, of which 1.25% is deposited into the Local Government Distributive Fund and the rest to the General Revenue Fund.

A 2004 act created the Watercraft Use Tax (35 ILCS 158/15-1 ff.) at 6.25% of the price of watercraft acquired by gift, transfer, or purchase. Proceeds go 20% to the State and Local Sales Tax Reform Fund, and 80% to the General Revenue Fund. (Leased or rented watercraft are tangible personal property subject to the Retailers' Occupation Tax.)

A tax amnesty program in fiscal year 2004 allowed taxpayers to pay outstanding tax liabilities without penalty or interest. Amnesty collections totaled \$101,358,086.

State revenue collected

Fiscal year	Receipts (millions)	Change	Fiscal year	Receipts (millions)	Change
1997	\$5,313.6	1.3%	2002	\$6,617.0	1.3%
1998	5,768.9	8.6	2003	6,563.4	-0.8
1999	6,124.1	6.2	2004	6,922.6	5.5
2000	6,602.0	7.8	2005	7,190.3	3.9
2001	6,531.8	-1.1	2006	7,763.1	8.0



Distribution:

- 1. 80% of net revenue from 6.25% sales tax as follows:
 - (a) 1.75% to Build Illinois Fund;
 - (b) 3.8% to Build Illinois Fund to retire bonds;
 - (c) 0.27% to Illinois Tax Increment Fund;
 - (d) 80% of net tax revenue on Illinois coal bought by a new electric generating facility that received state financial aid, to the Energy Infrastructure Fund (for the first 25 years that the facility buys Illinois coal).
 - (e) 25% reserved for transfer to Common Schools Special Account Fund;
 - (f) Remainder to General Revenue Fund, with three transfers out:
 - (i) 25% of net revenue collected from RTA sales tax, to Public Transportation Fund.
 - (ii) 1/16 of net revenue from counties and municipalities that have Downstate mass transit districts, to the Downstate Public Transportation Fund.
 - (iii) 1/16 of net revenue from Madison, Monroe, and St. Clair Counties to the Metro-East Public Transportation Fund.
- 2. 16% of net proceeds of the 6.25% sales tax to the Local Government Tax Fund
- 3. 4% of net revenue from the 6.25% sales tax to the County and Mass Transit Fund.

Other taxes on sales

Federal: None.

Local:

Goods other than food and drugs:

Illinois law authorizes local governments to impose sales taxes, subject to the following requirements as to rates:

Home-rule units 0.25% or more in 0.25%

increments (no statutory limit)

Non-home-rule municipalities 0.25%, 0.50%, 0.75%, or 1.0%

for property tax relief

Regional Transportation

Authority (RTA)

0.75% maximum in Cook County; 0.25% maximum in DuPage, Kane,

Lake, McHenry, and Will Counties

DuPage County Water Commission 0.25% maximum

Metro East Transit District 0.25% maximum

Metro-East Park and Recreation District 0.1% maximum

Sauget imposes a tax of 1.50%, and Chicago, Rosemont, and Joliet impose taxes of 1.25%; 18 other home-rule units collect 1%; Cook County and 13 home-rule units, 0.75%; 23 home-rule units, 0.5%; and 10 home-rule units, 0.25%. The RTA, DuPage County Water Commission, and Metro East Transit Districts impose the maximum rates allowed. The Department of Revenue collects these local taxes along with the 6.25% statewide tax

The Illinois Municipal Code authorizes non-home-rule municipalities by referendum to tax sales, except of food and drugs, for public infrastructure and/or property tax relief at rates of 0.25%, 0.5%, 0.75%, or 1.0%. The Illinois Department of Revenue collects those taxes for the municipalities that impose them (65 ILCS 5/8-11-1.1 and 5/8-11-1.3). Over 40 municipalities have imposed such taxes. A special provision allows East Peoria to impose a sales tax of 1.25% (65 ILCS 5/8-11-1.6).

Any county by referendum may impose a sales tax, except on food and drugs, for public safety or transportation purposes in 0.25% increments. The Illinois Department of Revenue collects those taxes (55 ILCS 5/5-1006.5). At least 24 counties have imposed them.

Food and drugs:

The state collects a 1% tax on sales of food for consumption off the premises; food served in hospitals and nursing homes incident to providing other services; prescription and nonprescription drugs; and medical appliances. This tax is collected by the Department of Revenue and paid into the Local Government Tax Fund for distribution to municipalities and counties. The state does not keep any of this revenue. In addition, Chicago is authorized to levy a tax on soft drinks, which the state collects; and the state collects sales taxes on food and drugs for two transit districts (both at the maximum rates allowed).

Chicago (soft drinks only)	0.25% or more in 0.25%
	increments (3.0% maximum)

Regional Transportation 1.00% maximum in Cook County
Authority (RTA) 0.25% maximum in DuPage, Kane,
Lake, McHenry, and Will Counties

Metro East Transit District 0.75% maximum

Use Tax:

The increase in the general sales tax rate from 5% to 6.25% also increased collections of use tax by 25% (1.25 \div 5). The additional revenue is distributed as follows:

- (a) 20% to Chicago.
- (b) 10% to RTA Occupation and Use Tax Replacement Fund.
- (c) 0.6% to Metro East Mass Transit District.
- (d) \$37.8 million to Build Illinois Bond Account Fund (through FY 2025).
- (e) The rest to the Local Government Distributive Fund (distributed by population to local governments other than Chicago).

Restaurants

The Metropolitan Pier and Exposition Authority is authorized to impose a 1% retailers' occupation tax on restaurant and carry-out food in the area of Chicago bordered by the Stevenson Expressway on the south, Ashland Avenue on the west, Surf Street on the north, and Lake Michigan on the east; and at O'Hare and Midway Airports.

The following tables list rates collected in each locality or area of the state.

Items except food and drugs

	Chicago	Suburban Cook Co.	DuPage	Other collar	Down- state	Metro East
State	5.00%	5.00%	5.00%	5.00%	5.00%	5.00%
Municipal (county i	n					
unincorp. areas)	1.00	1.00	1.00	1.00	1.00	1.00
County	0.25	0.25	.25	0.25	0.25	0.25
County home-rule	0.75	0.75	-	-	-	-
RTA	0.75	0.75	0.25	0.25	-	-
DuPage water*	-	-	0.25	-	-	-
Metro East	-	-	-	-	-	0.75
City home-rule†	1.25	0.25-	0.25-	0.25-	0.25-	0.25-
		1.25	1.00	1.25	1.25	1.50
Totals	9.00%	7.75-	6.75-	6.50-	6.25-	7.00-
		9.00%	7.75%	7.75%	7.50%	8.50%

^{*} City of Chicago areas within DuPage County are not subject to the water tax.

Food and drugs

	Chicago	Suburban Cook Co.	DuPage	Other collar	Down- state	St. Clair	Madi- son
State	-	-	-	-	-	-	-
Municipal (county in							
unincorp. areas)	1.00%	1.00%	1.00%	1.00%	1.00%	1.00%	1.00%
County (countywide)	-	-	-	-	-	-	-
County home-rule	-	-	-	-	-	-	-
RTA	1.00	1.00	0.25	0.25	-	-	-
DuPage water*	-	-	-	-	-	-	-
MetroEast Transit	-	-	-	-	-	0.75	0.25
Totals	2.00%	2.00%	1.25%	1.25%	1.00%	1.75%	1.25%

^{*} City of Chicago areas within DuPage County are not subject to the water tax.

[†] In 0.25% increments.

Other states' taxes

Only five states do not impose general sales taxes: Alaska, Delaware, Montana, New Hampshire, and Oregon.

Basic (statewide) rates in the states with such taxes are:

Rate	States
7.0 %	Mississippi, New Jersey, Rhode Island, Tennessee
6.5	Minnesota, Nevada, Washington
6.25	California, Illinois , Texas
6.0	Arkansas, Connecticut, Florida, Idaho, Indiana, Kentucky,
	Michigan, Pennsylvania, Vermont, West Virginia
5.6	Arizona
5.5	Nebraska, Ohio
5.3	Kansas
5.0	Iowa, Maine, Maryland, Massachusetts, New Mexico, North
	Dakota, South Carolina, Wisconsin
4.75	Utah
4.5	Oklahoma
4.25	North Carolina*
4.225	Missouri
4.0	Alabama, Georgia, Hawaii, Louisiana, New York, South
	Dakota, Virginia, Wyoming
2.9	Colorado

^{*} North Carolina's sales tax is scheduled to be lowered to 4.0% on July 1, 2007.

Vehicle Use Tax

This tax is imposed on each motor vehicle given, transferred, or sold between private parties. Administered by Department of Revenue. (625 ILCS 5/3-1001 ff.)

Rate and base

(a) Vehicle valued under \$15,000:

Years since model year	Tax	Years since model year	Tax
Up to 1	\$390	7	\$80
2	290	8	65
3	215	9	50
4	165	10	40
5	115	over 10	25
6	90		

(b) Vehicle valued at \$15,000 or more:

Sale price	Tax	Sale price	Tax
\$15,000-19,999	\$ 750	\$25,000-29,999	\$1,250
20,000-24,999	1,000	30,000+	1,500

- (c) \$15 for a motor vehicle sold or transferred among immediate family members in administering an estate (except transfer to a surviving spouse), or in reorganizing a business with no change in beneficial ownership.
- (d) \$25 for a motorcycle, motor-driven cycle, 3- or 4-wheel all-terrain vehicle, or motorized pedalcycle.

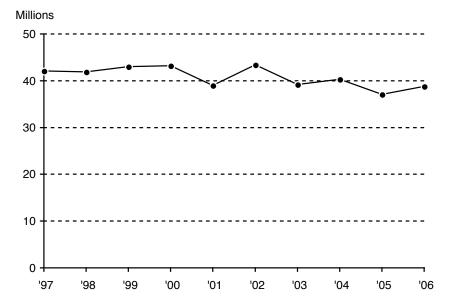
Exemptions:

- 1. Vehicles taxable under the use tax.
- 2. Vehicles bought and used by government agencies, or by a society, association, foundation, or institution organized and operated exclusively for charitable, religious, or educational purposes.
- 3. Vehicles sold after issuance of junking certificates.
- 4. Vehicles transferred to a surviving spouse.
- 5. Vehicles for on-farm use only.

History: The tax was enacted in 1979 at \$30 per vehicle. In 1981 motor vehicles over 5 years old were exempted. In 1985 the rate was changed to 5% of the selling price for vehicles up to 10 years old. The current rates, based on vehicle age and selling price, took effect in 1988. The tax will be discontinued when there are enough proceeds to retire the Build Illinois Bonds. A tax amnesty program in fiscal year 2004 allowed tax-payers to pay outstanding tax liabilities without penalty or interest. Amnesty collections totaled \$183,589.

State revenue collected

Fiscal year	Receipts (millions)	Change	Fiscal year	Receipts (millions)	Change
1997	\$42.1	1.0%	2002	\$43.4	11.3%
1998	41.9	-0.5	2003	39.2	-9.7
1999	43.0	2.6	2004	40.3	2.8
2000	43.2	0.5	2005	37.1	-7.9
2001	39.0	-9.7	2006	38.8	4.6



Distribution: \$5 million per year to the Build Illinois Fund; remainder to the General Revenue Fund.

Other taxes on vehicle use

Federal: None.

Local: No local tax is authorized by statute, but a home-rule unit probably could impose one.

Other states' taxes

Other states usually tax sales of motor vehicles between private parties at the same rates as other sales.